

Native seed dispersers may promote the spread of the invasive Japanese raisin tree (Hovenia dulcis Thunb.) in seasonal deciduous forest in southern Brazil

Authors: Elise Müller de Lima, Raquel, de Sá Dechoum, Michele, and Castellani, Tânia Tarabini

Source: Tropical Conservation Science, 8(3): 846-862

Published By: SAGE Publishing

URL: https://doi.org/10.1177/194008291500800318

BioOne Complete (complete.BioOne.org) is a full-text database of 200 subscribed and open-access titles in the biological, ecological, and environmental sciences published by nonprofit societies, associations, museums, institutions, and presses.

Your use of this PDF, the BioOne Complete website, and all posted and associated content indicates your acceptance of BioOne's Terms of Use, available at <u>www.bioone.org/terms-of-use</u>.

Usage of BioOne Complete content is strictly limited to personal, educational, and non - commercial use. Commercial inquiries or rights and permissions requests should be directed to the individual publisher as copyright holder.

BioOne sees sustainable scholarly publishing as an inherently collaborative enterprise connecting authors, nonprofit publishers, academic institutions, research libraries, and research funders in the common goal of maximizing access to critical research.

Research Article

Native seed dispersers may promote the spread of the invasive Japanese raisin tree (*Hovenia dulcis* Thunb.) in seasonal deciduous forest in southern Brazil

Raquel Elise Müller de Lima^{1,2}, Michele de Sá Dechoum¹ and Tânia Tarabini Castellani¹

¹Plant Ecology Lab, Ecology and Zoology Department, Biological Sciences Center, Federal University of Santa Catarina - UFSC, CEP 88040-900, Florianópolis, SC, Brazil.

²Corresponding author E-mail address: <u>raquel.mueller@gmail.com</u>

Abstract

Hovenia dulcis (the Japanese raisin tree) is an invasive tree in seasonal deciduous forest in Southern Brazil. The species has an uncommon infructescence morphology, with dry fruits attached to fleshy peduncles that attract animals. This study assesses the interaction between the raisin tree and frugivore animals in seasonal deciduous forest and identifies potential dispersal relationships. Local fauna consumers and dispersers of the raisin tree were recorded by camera traps and by focal observation. Fruit removal was assessed by experiments that excluded certain animal groups while allowing access by others. We assessed seed dispersal by endozoochory by collecting the feces of birds and mammals found in the study area. The seeds found in the animal feces were then subjected to germination tests. A sampling effort of 2,305 traps/day was taken during the fructification period of the raisin tree. As a result, 28 species (16 birds and 12 mammals) were recorded from pictures taken by camera traps, and two more bird species were recorded via focal observation, for a total of 30 recorded species. Intact seeds of the raisin tree were found in the feces of *Cerdocyon thous* (crab-eating fox). No difference was found in seed germination between seeds obtained from fecal samples and the control. Ants can also be secondary dispersers of the raisin tree has different dispersal mechanisms with which different native dispersal agents are associated. Mid-size mammals, such as the crab-eating fox, are secondary dispersers by endozoochory, while birds are primary dispersers by sinzoochory.

Key words: invasive alien plant; dispersion; mammals; birds; germination

Resumo

Hovenia dulcis (uva-do-japão) é uma árvore invasora em florestas estacionais deciduais no Sul do Brasil. Esta espécie apresenta uma infrutescência com uma morfologia incomum, com frutos secos presos a pedúnculos carnosos, os quais atraem a fauna. Este estudo tem como objetivo avaliar as interações entre a uva-do-japão e animais frugívoros na floresta estacional decidual, assim como as relações potenciais de dispersão. A fauna local consumidora e dispersora da uva-dojapão foi registrada por meio de armadilhas fotográficas e observações focais. A remoção de frutos foi avaliada experimentalmente através de gaiolas de exclusão de diferentes grupos animais em diferentes tratamentos. Amostras fecais de aves e mamíferos encontradas na área de estudo foram coletadas para uma avaliação da dispersão de sementes por endozoocoria. As sementes encontradas nas fezes foram submetidas a testes de germinação. Um esforço amostral total de 2305 armadilhas/dia foi feito durante o período de frutificação da uva-do-japão. Como resultado, 28 espécies (16 de aves e 12 de mamíferos) foram registradas pelas armadilhas fotográficas, e duas outras espécies de aves foram registradas por observações focais, totalizando 30 espécies registradas. Foram encontradas sementes intactas da uva-dojapão nas fezes de Cerdocyon thous (graxaim). Não foi encontrada diferença na germinação das sementes obtidas nas amostras fecais e no controle. Formigas podem ser consideradas dispersores secundários da uva-do-japão baseado em observações feitas durante as saídas de campo. Os resultados obtidos com este estudo sugerem que a uva-do-japão apresenta diferentes mecanismos de dispersão aos quais diferentes agentes dispersores nativos estão associados. Mamíferos de médio porte, como o graxaim, são dispersores secundários por endozoocoria, enquanto aves são dispersores primários por sinzoocoria.

Palavras-chave: planta invasora; dispersão; mamíferos; aves; germinação

Tropical Conservation Science | ISSN 1940-0829 | Tropical Conservation Science.org 846

Downloaded From: https://complete.bioone.org/journals/Tropical-Conservation-Science on 23 Apr 2024 Terms of Use: https://complete.bioone.org/terms-of-use Received: 20 May 2015; Accepted: 31 August 2015; Published: 28 September 2015

Copyright: © Raquel Elise Müller de Lima, Michele de Sá Dechoum and Tânia Tarabini Castellani. This is an open access paper. We use the Creative Commons Attribution 4.0 license <u>http://creativecommons.org/licenses/by/3.0/us/</u>. The license permits any user to download, print out, extract, archive, and distribute the article, so long as appropriate credit is given to the authors and source of the work. The license ensures that the published article will be as widely available as possible and that your article can be included in any scientific archive. Open Access authors retain the copyrights of their papers. Open access is a property of individual works, not necessarily journals or publishers.

Cite this paper as: Raquel Elise Müller de Lima, Michele de Sá Dechoum and Tânia Tarabini Castellani. 2015. Native seed dispersers may promote the spread of the invasive Japanese raisin tree (*Hovenia dulcis* Thunb.) in seasonal deciduous forest in southern Brazil. Tropical Conservation Science Vol. 8 (3): 846-862. Available online: <u>www.tropicalconservationscience.org</u>

Disclosure: Neither Tropical Conservation Science (TCS) or the reviewers participating in the peer review process have *an* editorial influence or control over the content that is produced by the authors that publish in TCS.

Introduction

Once an introduced species establishes a local population, dispersal mechanisms may determine the arrival of propagules to new sites, the speed of species spread, and consequently, invasion success [1]. Mutualistic dispersal interactions facilitate and accelerate invasion by non-native plants [2]. Plant species with fruit or other structures attractive to vertebrate seed dispersers often have high invasive potential [3-5]. Dispersal by vertebrates may increase dispersal effectiveness at different spatial scales [6], in seed germination success [7, 8], and in seed deposition on sites favorable to seedling establishment [9].

The characteristics of the fruit determine its potential dispersers, which animal groups or species will be attracted to it, and dispersal distance [10, 11]. Fruit color and size, nutritional content, and pulp to seed ratio are determinants for frugivore attraction and are associated with animal-mediated invasions [11]. The species phenology may also influence fruit consumption according to the season and persistence of fructification, compared to other species whose fruit are consumed by local fauna. Other factors affecting animal attraction are plant crown size, fruit density, fruit accessibility, and distribution patterns [10].

Plants that attract birds usually produce small, brightly colored fruit, while mammal-attracting plants bear larger, aromatic fruit of delicate taste [12]. Birds are the most important dispersal agents for invasive trees and shrubs, as they are more efficient long-distance dispersal vectors [5, 13], while mammals can ingest larger quantities and a greater diversity of fruit [14]. Mammals are therefore important endozoochory agents, since they can defecate intact seeds throughout their home ranges [15]. For instance, ungulate mammals such as deer, moose, and cattle can disperse invasive alien plant seeds consumed in large quantities, which pass intact through the digestive tract [16].

The Japanese raisin tree, *Hovenia dulcis* Thumb. (Rhamnaceae) is a deciduous tree species native to east Asia [17] and invasive in forests in South America and Tanzania [17-20]. It is a fast-growing tree, reaching 25 m in height, and reproducing sexually by seed [21]. Fructification takes place between March and October in Brazil [21], with peak production between June and July [22]. Infructescences are composed of dark, dry, globose capsules measuring 6-7 mm in diameter, containing 2-4 seeds.

These are attached to a brown peduncle, rich in carbohydrates, which becomes thick and fleshy when ripe [21, 23]. It is the fleshy peduncle that is attractive to animals [23].

Based on fruit morphology and on field observation, various authors have proposed that birds and bats are potential dispersers of the raisin tree. According to these authors, birds and bats tend to be attracted by the fleshy peduncles and carry them to surrounding perches, where seeds would then be released [17, 24]. Zhou [23], however, stated that these suppositions were contradictory because birds are normally attracted by small, brightly colored dispersal units, traits which do not apply to the raisin tree peduncles. Both in its native range as well as in South American forests, intact seeds of the raisin tree are consumed [25] and dispersed long distances in the feces of large-sized mammals [26-30]. There is no evidence of bird endozoochorous seed dispersal in eastern Asia [23, 31], where birds feed on peduncles but do not swallow or carry seeds to great distances. In general, because birds grab infructescences by the peduncle and take them a short way to feed on, long-distance dispersal and seed dropping are incidental [23].

The raisin tree was introduced to the western part of Santa Catarina state in the second half of the 20th century [32]. It was intensely cultivated from the 1980s on, when the regional agroindustry promoted its usefulness for shading poultry and hog farms [33]. Since its introduction, the raisin tree has been planted extensively on rural properties as a source for lumber, fuel and, energy production, shade in agriculture and pasture applications, and windbreaks [21, 33]. The raisin tree spread in a fragmented landscape [34, 35]. Populations of this invasive species are currently present in the interior of forest fragments in different successional stages and along borders. We assessed the interaction between the raisin tree and frugivore animals in seasonal deciduous forest and identified potential dispersal relationships. The questions addressed by this study were: (1) which agents function as consumers and dispersers of seeds of the raisin tree? (2) how far can the seeds be dispersed by animals, and how does dispersal affect seed germination? and (3) does the abundance of animal species vary with vegetation structure and at different densities of the raisin tree?

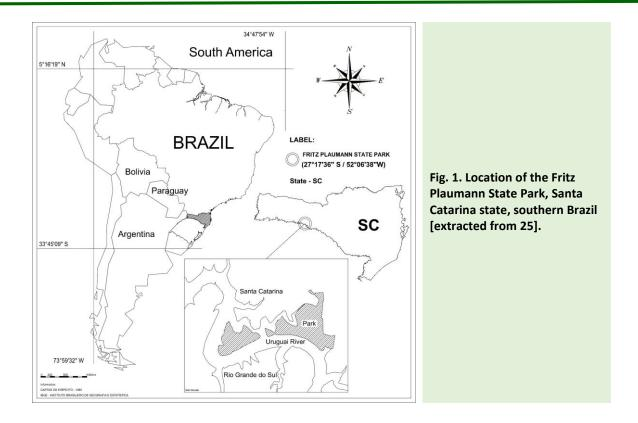
Methods

Study area

This study was undertaken in remnants of seasonal deciduous forest (SDF) in the Fritz Plaumann State Park, Santa Catarina, Brazil (Fig. 1) (between coordinates 27°16′18″ and 27°18′57″ S, 52°04′15″ and 52°10′20″ W), in Cfa (subtropical) climate according to the Köppen-Geiger classification system. The park covers 740 hectares and is the only protected area conserving SDF remnants since the region was colonized by European immigrants in 1912 [32, 35]. The natural vegetation has been regenerating since 1998, when the park was established, after almost 50 years of land use for logging, agriculture, and grazing [35]. Data collection was carried out in different successional stages as previously described by Dechoum [22].

Data collection

Preliminary field observations showed that the fructification period of the raisin tree in the study area spans from May to September, therefore the field work was concentrated in these months in 2012 and 2013. Experiments and observations were undertaken in ten 10 x 10m² plots 100m apart. The term disperser was standardized in this study for animals capable of transporting seed or fruit (comprising seed and peduncle) to distances that vary from centimeters to kilometers. Species gathering fruit directly off tree crowns were primary dispersers, while those collecting fruits off the ground were secondary dispersers [36]. The term endozoochory was applied when the seeds were swallowed and ultimately dispersed via defecation, while sinzoochory was used when the seeds were actively transported by animals that fed on parts of the trees but did not ingest the seeds [37]. Our study was authorized by the Environmental Agency of Santa Catarina State (FATMA) (license number 028/2012 – GERUC/DPEC).



Records of local fauna and potential consumers and dispersers of the raisin tree

Local fauna consumers and dispersers of the raisin tree were recorded in the study area by camera traps and focal observations. We placed ten digital Tigrinus[®] camera traps, one in each sampling plot. In eight of the plots the camera traps were directed at the base of trees of the raisin tree to document feeding on fruit on the ground [38], and in two plots the camera traps were installed on suspended tree platforms 2m off the ground to record arboreal animals. The camera traps were installed in three 40-60 hectare forest fragments, and were activated between April and September of 2012 and 2013.

Focal observations were undertaken between July and August 2012 and 2013, at peak fructification periods, to record birds feeding on the raisin tree. Bird visits were recorded only when the birds seized fruits or peduncles of the raisin tree, not when using trees only for perching (based on [39]). Eight trees bearing mature fruit and clear crown views were selected for observation, usually close to trails. The focal tree method is described by Galetti [38] and the observations were made using binoculars (Nikula[®] 8 x 30) and bird identification guides [40] at 10 m from each tree. Each focal tree was observed in the morning (from 7:00 to 11:00 am) and at the end of the afternoon (from 4:00 to 6:00 pm), totaling 48 hours of observations (16 hours in 2012 and 32 hours in 2013). Visiting species and fruit destination (dropped, consumed, or transported) were recorded during observations.

Fruit removal by different consumer groups

Fruit removal was assessed by experiments that promoted the exclusion of certain animal groups while allowing access by others. Two removal stations per plot were installed 10 m apart, each subdivided in four treatments 2 m apart in a square formation. Ten infructescences were used in each treatment and eight plots were used. The proportion of removed fruit was evaluated ten days after the beginning of the experiment, in July, 2013. Treatments were adapted from Galetti [38] as follows: a) open (control): infructescences were placed on 10 cm diameter plastic plates set on the forest floor, allowing access to all animals (mammals, birds, and invertebrates); b) access to large mammals: infructescences were placed on plastic plates mounted and nailed on top of 2l plastic bottles sticked 40cm above the ground, with Tangle-Trap[®] applied to the base of the bottles to prevent access by

terrestrial invertebrates [41] (only animals larger than 40 cm in height had access to infructescences); c) access to small mammals: infructescences were placed on plastic plates mounted on three 15 cm long wooden staves 5 cm above the ground inside metal cages measuring 26 x 10.5 x 14 cm with 14 x 10.5 cm openings (adapted Young type traps) - Tangle-Trap[®] was applied on the wooden staves to avoid access by ants (rodents and marsupials were considered small mammals) and; d) ant access: infructescences were placed on plastic plates inside enclosed metallic traps (Young type traps).

Dispersal distance and seed viability

String reels attached to infructescences were used to determine how far seeds of the raisin tree are transported by animals as well as dispersal destination (method adapted from [42, 43]). Five string reels attached to infructescences were placed in front of each of the ten camera traps directed at the base of trees. Reels were revised and infructescences replaced at every monitoring activity (n=11), totaling 550 repetitions. The experiment was checked every 30 days, and the infructescences were classified according to destination, in accordance with Peres and Baider [44]: (1) not displaced and intact; (2) consumed but not displaced (reel not unspooled, peduncle consumed); (3) displaced (infructescence can no longer be found at the end of unspooled string); (4) effectively dispersed (infructescence displaced, peduncle attached to string). Monitoring was maintained during the span of fructification of the raisin tree, between May and September, both in 2012 and in 2013. The string reels and infructescences were replaced every time their appearance or odor showed they were no longer fresh, as well as when they were consumed or taken away. Displacement was measured in straight lines from the experiment installation site to the location where infructescences were found.

The assessment of seed dispersal by endozoochory was implemented by collecting feces of birds and mammals found in the study area, analyzed for presence or absence of seeds of the raisin tree. Existing trails in forest remnants in different successional stages were covered. Bird and mammal feces were separated and, whenever possible, the species to which the fecal sample belonged was identified based on characteristics such as size, format and odor. Approximately 140 km were covered in a total of 20 field trips (10 per year).

Seeds found in animal feces were subjected to germination tests. The feces collected were washed in running water over a fine mesh sieve. After drying in open air, the seeds were placed to germinate on vermiculite substrate in trays in a greenhouse [38]. A control treatment was also undertaken using the same number of seeds that did not go through animal digestive tracts. These seeds were obtained from fruit found on the forest floor. All rotting fruit or fruit covered by fungi were discarded.

Relationship between fauna and vegetation structure

In the same study period, Dechoum [22] evaluated vegetation structure and diversity in the established plots. Part of the data obtained by Dechoum [22] was used to check whether the frequency of animal species was associated with vegetation structure and with the presence of the raisin tree. All woody plants larger than 5 cm in diameter at ground level were sampled, identified, and their heights were visually estimated. Total density, average height, average basal area, species richness of native woody plants, and density of the raisin tree were quantified in each sampling plot [22]. These data were combined with the animal records for each plot to determine whether the abundance of animal species was related to vegetation structural characteristics and to density of the raisin tree.

Data analysis

The number of species occurrences in each plot was obtained from camera trap records. A trapping success index (TSI) was calculated for each species using the formula $TSI = T_{species}/S_{plot}$, where $T_{species} =$ number of photographs of each species. plot⁻¹, and $S_{plot} =$ number of camera traps.plot⁻¹.day⁻¹(i.e. the sampling effort undertaken in the same plot) [45]. Same species records in the same plot obtained on

the same day at intervals shorter than one hour were considered as one record to avoid recording the same individual [46]. The photographic records that show animals feeding on fruit were used to indicate consumer species of the raisin tree. Bird observations denoted which species were consuming fruits or peduncles of the raisin tree. These observations were used to determine whether the species' foraging behavior may help to disperse the seeds of the studied invasive tree.

A nested analysis of variance by permutation (5,000 replicates) was run in order to determine whether one of the groups was more representative than the others in removing raisin tree fruit from cages in the exclusion experiment. We used the permutation test because the data obtained did not present either a normal distribution nor homoscedasticity. The analysis was run in the R software version 3.2.1 [47] using "coin" package [48] and "sciplot" package [49] for the graphic representation of the number of fruits (mean \pm se) removed by group of animals. Descriptive statistics (percentages of fruit removal, mean \pm sd) were used to synthesize the data from the string reel removal distance experiment.

The searches of existing trails resulted in the collection of 27 fecal samples, 10 of which contained seeds of the raisin tree. Because the number of seeds varied among feces samples, one seed in each fecal sample and one in the control lot were selected at random, and the sum of germinated and non-germinated seeds from each condition were used in a contingency table. The Pearson's chi-squared test with the Yates' continuity correction was run to test whether the germination of seeds from animal feces and from the control lot were different.

The vegetation variables – density of the raisin tree, total tree richness in sample plots, average tree height and average tree basal area including the raisin tree - were transformed by standardization. A canonical correspondence analysis (CCA) was carried out [50] to relate vegetation variables to the frequency of animal species recorded in each plot. The CCA was first performed with all vegetation descriptive variables. When collinearity among variables was verified using the Variance Inflation Factor (VIF), those presenting lower correlation values were selected. The selected variables were: total density, density of the raisin tree, and species richness in each plot. Then a new CCA was performed using the R software [47] and the package "vegan", and a Monte Carlo permutation test was carried out to determine which variable is the most significant in the canonical correspondence analysis [51].

To check for spatial autocorrelation between experimental sites, we ran a Mantel's test between a Bray-Curtis dissimilarity matrix (based on the frequency of the sampled species in each plot) and an Euclidian distance matrix of each sampled site (based on their geographical coordinates), using the R software version 3.2.1 [47] "ecodist" package [52]. No spatial autocorrelations were found (r=0.07, p=0.16).

Results

Animal species feeding on the raisin tree

A sampling effort of 2,305 traps/day was made during the fructification period of the raisin tree in 2012 and in 2013. As a result, 28 species were recorded: 16 birds and 12 mammals (Tables 1 and 2). A wild rodent not identified at the species level belongs to the Cricetidae family (Fig. 2). Apart from species identified from pictures taken by camera traps, two additional bird species were recorded by focal observations, for a total of 30 species.

Table 1. Mammals recorded by camera traps installed in seasonal deciduous forest fragments in the Fritz Plaumann State Park (Brazil) in 2012 and in 2013. TSI = trapping success index (TSI = $T_{\text{species}}/S_{\text{plot}}$).

Order	Family	Latin name	Common name	Number of records	TSI	<i>H. dulcis</i> consumption
Artiodactyla	Cervidae	Mazama nana	Southern bororó	39	0.17	No
Carnivora	Felidae	Leopardus tigrinus	Oncilla	2	0.009	*
		Leopardus wiedii	Margay	4	0.02	*
		Puma yagouarondi	Jaguarundi	1	0.004	*
	Canidae	Cerdocyon thous	Crab-eating fox	20	0.09	Yes
	Procyonidae	Nasua nasua	South American coati	20	0.09	Yes
		Procyon cancrivorus	Crab-eating raccoon	3	0.01	No
Primates	Cebidae	Sapajus nigritus	Black-horned tufted capuchin	13	0.06	No
Rodentia	Cuniculidae	Cuniculus paca	Spotted paca	6	0.03	No
	Cricetidae	(not identified)	-	1	0.004	No
	Sciuridae	Guerlinguetus ingrami	Southeastern squirrel	3	0.01	Yes
Xenarthra	Cingulata	Dasypus novemcinctus	Nine-banded armadillo	60	0.26	Yes
			Total	172		

*carnivorous species.

Seven species consumed fruits of the raisin tree: *Cerdocyon thous* (crab-eating fox), *Dasypus novemcinctus* (nine-banded armadillo), *Guerlinguetus ingrami* (southeastern squirrel), *Nasua nasua* (south american coati) (Fig. 3), *Penelope obscura* (dusky-legged guan), *Pyroderus scutatus* (red-ruffed fruitcrow), and *Trogon surrucura* (southern surucua trogon). The first five consumer species may play the role of secondary disperser, since they feed on peduncles and fruits off the ground, while the last two species may be primary dispersers, gathering fruits directly off tree crowns. Therefore, 44.4% of the mammals and 20% of the birds that have fruit as part of their diet consumed fruits of the raisin tree and are potential seed dispersal agents of the species.

One specimen of red-ruffed fruit crow and another one of southern surucua trogon were recorded feeding on peduncle of the raisin tree during informal field observations. The southern surucua trogon specimen pulled a tiny branch off the infructescence and perched on a neighboring tree. It shook the branch in its beak, trying to get rid of the globose fruit, and consumed only the fleshy peduncle. Then it repeated the same procedure and moved to a more distant tree for foraging.

Fruit removal, dispersal distance and effective dispersal agents

The exclusion and control treatments did not differ in the number of removed fruits (Z=1.84, p=0.21), i.e, no animal group was a more efficient remover of fruits of the raisin tree than any other in the study site (Fig. 4).

Table 2. Birds recorded in seasonal deciduous forest fragments in the Fritz Plaumann State Park (Brazil) in 2012 and in 2013. TSI = trapping success index (TSI = $T_{\text{species}}/S_{\text{plot}}$).

Order	Family	Latin name	Common name	Number of records	TSI	<i>H. dulcis</i> consumption
Columbiformes	Columbidae	Leptotila rufaxilla	Gray-fronted dove	23	0.09	No
		Leptotila verreauxi	White-tipped dove	3	0.01	No
Galliformes	Cracidae	Penelope obscura	Dusky-legged guan	17	0.07	Yes
Gruiformes	Rallidae	Aramides saracura	Slaty- breasted wood-rail	8	0.03	No
Passeriformes	Conopophagidae	Conopophaga lineata	Rufous gnateater	10	0.04	**
	Corvidae	Cyanocorax chrysops	Plush-crested jay	2	0.009	No
	Cotingidae	Pyroderus scutatus*	Red-ruffed fruitcrow	1	-	Yes
	Dendrocolaptidae	Dendrocolaptes platyrostris	Planalto woodcreeper	1	0.004	**
	Thraupidae	Lanio melanops	Black-goggled tanager	1	0.004	No
		Saltator similis	Green- winged saltator	2	0.009	No
		Tachyphonus coronatus	Ruby- crowned tanager Pale-breasted thrush White-necked thrush	1	0.004	No
	Turdidae	Turdus Ieucomelas		49	0.21	No
		Turdus albicollis		3	0.01	No
		Turdus rufiventris	Rufous- bellied thrush	60	0.26	No
Strigiformes	Strigidae	Megascops sp.	-	1	0.004	* * *
Tinamiformes	Tinamidae	Crypturellus tataupa Crypturellus obsoletus	Tataupa tinamou	1	0.004	No
			Brown tinamou	1	0.004	No
Trogoniformes	Trogonidae	Trogon surrucura*	Southern surucua trogon	1	-	Yes
			Total	185		

*species recorded in focal observations.

**insectivorous species.

***carnivorous species.

Tropical Conservation Science | ISSN 1940-0829 | Tropical Conservation Science.org 853



The destinations of peduncles tied to string reels in the dispersal distance experiment were: 91.6% (n=504) were not displaced, remaining intact; 4.7% (n=26) were consumed but not displaced; 2.7% (n= 15) were consumed and displaced, but the fruits were not found at the ends of the strings; and 0.9% (n= 5) were effectively dispersed, i.e., displaced and found still tied to the strings. The average displacement distance of fruit effectively dispersed and consumed was 1.04m, varying from 8.7m to 0.35m from the initial position.

The total number of seeds found in feces was 73, and the largest fecal sample with the highest number of seeds (n=53) belonged to a crab-eating fox that consumed both fruit and peduncle. No difference was found in seed germination between seeds obtained from fecal samples and those in the control group (χ^2 =0.23, p=0.63, df=1). This suggests that the passage of seeds through the digestive tracts of animals does not influence seed germination of the raisin tree. Because the seeds in the feces were both intact and germinated, this species may be considered a seed disperser of the raisin tree.



Fig. 3. *Cerdocyon thous* (crab-eating fox) (A), *Nasua nasua* (South American coati) (B) and *Guerlinguetus ingrami* (southeastern squirrel) (C), consumers of *Hovenia dulcis* recorded by camera traps in seasonal deciduous forest fragments in the Fritz Plaumann State Park (Brazil). In "C", suspended tree platforms were used to record arboreal animals.

Tropical Conservation Science | ISSN 1940-0829 | Tropical conservation science.org 854

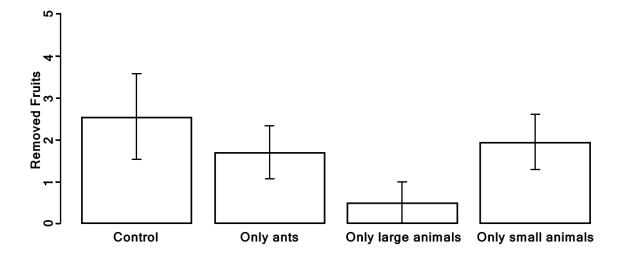


Fig. 4. *Hovenia dulcis* removed fruit numbers (mean ± standard error) per treatment in experiments undertaken in fragments of seasonal deciduous forest in the Fritz Plaumann State Park (Brazil). Treatments were compared using a nested analysis of variance by permutation. Treatments (x axis): control - all animals had access to infructescences; only ants - only ants had access to infructescences; only large animals - only animals larger than 40 cm in height had access to infructescences; only small animals – only mammals smaller than 14 cm had access to infructescences.

Relationship between fauna and vegetation structure

The CCA results showed that the three vegetation variables used (total tree density, total tree richness, and density of the raisin tree) explained 66.5% of animal species variance (total variance = 1.39, constrained variance = 0.93), leaving 33.5% of data variance unexplained (Fig. 5). The variance proportions explained by the two first axes are CCA1: 51.8% (F=6.19, p<0.05), and CCA2: 29.2% (F=3.49, p<0.01); i.e., the sum of both axes represent 81% of the relation between vegetation variables and animal species. The Monte Carlo permutation test (F=3.98, p<0.05) also indicated a significant correlation between species presence in plots and vegetation variables. The first ordination axis, which covers most of the variance, was mainly correlated with total tree richness (score = -0.977) and density (score = -0.884). On the second axis, the abundance of the raisin tree (score = 0.752) best explained data distribution. According to the Monte Carlo permutation test, the most significant variable for the analysis was total tree density (F=5.37, p<0.05).

The species most strongly correlated to the abundance of the raisin tree are either omnivore or frugivore [dusky-legged guan, *Sapajus nigritus* (black-horned tufted capuchin), crab-eating fox, *Lanio melanops* (black-goggled tanager) and *Turdus albicollis* (white-necked thrush)]. The species *Megascops* sp., the crab-eating fox (score = 1.131) and the dusky-legged guan (score = 0.765), which are some of the species that were best correlated to the second axis (Fig. 4). As abundance of the raisin tree best explained the data on the second axis, the analysis corroborates the association between the raisin tree and these animal species. Some mammal species were more abundant in plots where abundance of the raisin tree was higher, such as the crab-eating fox and the black-horned tufted capuchin, both strongly related to the abundance of the raisin tree in the CCA.

Downloaded From: https://complete.bioone.org/journals/Tropical-Conservation-Science on 23 Apr 2024 Terms of Use: https://complete.bioone.org/terms-of-use

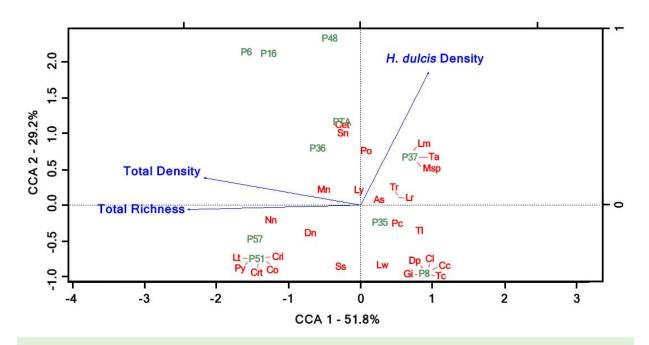


Fig. 5. Canonical correspondence analysis (CCA) of total tree density, total tree richness, and *Hovenia dulcis* density, including frequency of animal records in plots installed in fragments of seasonal deciduous forest in the Fritz Plaumann State Park (Brazil) in 2012 and in 2013. The three vegetation variables explained 66.5% of animal species variance. The first ordination axis was mainly correlated with total tree richness (score = -0.977) and density (score = -0.884), while on the second axis, the *H. dulcis* abundance variable (score = 0.752) best explained data distribution. Legend: mammals – Cet: *Cerdocyon thous*; Cri: Cricetidae; Cp: *Cunuculus paca*; Dn: *Dasypus novemcinctus*; Gi: *Guerlinguetus ingrami*; Lt: *Leopardus tigrinus*; Lw: *Leopardus wiedii*; Mn: *Mazama nana*; Nn: *Nasua nasua*; Pc: *Procyon crancrivorous*; Py: *Puma yagouarondi*; Sn: *Sapajus nigritus*. Birds – As: *Aramides saracura*; Cl: *Conophaga lineata*; Co: *Crypturellus obsoletus*; Crt: *Crypturellus tataupa*; Cc: *Cyanocorax chrysopsI*; Dp: *Dendrocolaptes platyrostrisI*; Lm: *Lanio melanops*; Lr: *Leptotila verreauxi*; Msp: *Megascops* sp.; Po: *Penelope obscura*; Ss: *Saltator similis*; Tc: *Tachyphonus coronatus*; Ta: *Turdus albicollis*; Tl: *Turdus leucomelas*; Tr: *Turdus rufiventris*.

Discussion

The results obtained from this research suggest the raisin tree has different dispersal mechanisms with which different native dispersal agents are associated. Mid-size mammals are secondary dispersers by endozoochory, such as the crab-eating fox, while birds are primary dispersers by sinzoochory. Similar results had been observed in the species native range both for birds and for medium and large-size mammals [23, 31]. Birds are considered the most important long-distance dispersal agents among animal seed vectors [5]. However, the raisin tree seems to be an exception since birds did not displace seeds to greater distances by endozoochory, but only to short distances from reproductive trees by sinzoochory.

Ants may also contribute to the establishment success of invasive alien plants [2] and can be considered secondary dispersal agents of the raisin tree, as they were found to displace seeds off the forest floor in the exclusion experiment using cages. Secondary dispersal may take place when an animal removes and carries seeds that have already been displaced, dropped, or defecated by another frugivore animal in repeated short-distance dispersal events, increasing the chance of seeds escaping the influence of the mother-plant [53]. Two observations corroborating the evidence of seed dispersal by ants were made during the research field trips. On one occasion, *Atta sexdens* ants were seen carrying seeds of the raisin tree across the forest floor. On another occasion an ant nest from which

seedlings of the raisin tree were growing was found (Fig. 6); however, determining the ant species to

which this nest belonged was not feasible, as it had been abandoned [54].

Fig. 6. Abandoned ant nest with germinating *Hovenia dulcis* seedlings.

The raisin tree seems to benefit from a small number of animal species compared to the total number of species observed: 44.44% of recorded omnivorous mammals and 20% of omnivorous birds were observed consuming fruit of the raisin tree. These species, however, are also the most frequent ones, suggesting that the raisin tree may benefit mainly from omnivore or generalist animals. It is a well-known pattern that invasive plants often attract generalist vertebrate dispersal agents [55]. Considering the mammals recorded in this study, for example, with the exception of carnivores represented by three wild cat species, the other nine species are omnivores, frugivores, or occasionally include fruit in their diets [56, 57]. It is important to stress a possible limitation of our study in that the fruit removal experiment was conducted at the time of raisin tree fructification when there is a large supply of fruit on the ground, which may have satiated the fauna and interfered with the results of the experiment.

The crab-eating fox, one of the mammals confirmed as dispersal agent of the raisin tree in the study area, is an opportunistic species whose diet changes according to the availability of food resources [58]. The species is also an efficient seed dispersal agent since it feeds on large quantities of seed and is capable of covering long distances [59]. Besides aiding long-distance dispersal, it generates new invasion foci. It often defecates in open areas, forest borders or trails, sites which favor seed germination and seedling establishment of the raisin tree [21].

Three bird species dusky-legged guan, red-ruffed fruitcrow, and southern surucua trogon, were recorded consuming fruits of the raisin tree. Among the bird species observed, 13 are fruit consumers and only three are not [*Conopophaga lineata* (rufous gnateater), *Dendrocolaptes platyrostris* (planalto woodcreeper), and *Megascops* sp.] [60]. The species *Leptotila rufaxilla* (gray-fronted dove), dusky-legged guan, *Aramides saracura* (slaty-breasted wood-rail), *Cyanocorax chrysops* (plush-crested jay), black-goggled tanager, *Tachyphonus coronatus* (ruby-crowned tanager), *Crypturellus obsoletus* (brown tinamou), and southern surucua trogon live in forest habitats; *Leptotila verreauxi* (white-tipped dove), red-ruffed fruitcrow, *Saltator similis* (green-winged saltator), and white-necked thrush live in forest borders or clearings; and *Turdus leucomelas* (pale-breasted thrush), *Turdus rufiventris* (rufous-bellied thrush), and *Crypturellus tataupa* (tataupa tinamou) are adapted to anthropogenic

Downloaded From: https://complete.bioone.org/journals/Tropical-Conservation-Science on 23 Apr 2024 Terms of Use: https://complete.bioone.org/terms-of-use habitats [61]. Considering the current vegetation in the study area, it would be logical to conclude that these thirteen fruit consumer species can use or live in fragments in different successional stages as well as use the raisin tree in their foraging, becoming potential dispersal agents of the invasive species.

Implications for Conservation

The introduction of invasive species to forest ecosystems can have important impacts on interaction webs, disrupting mutualisms [62], and/or playing the role of the main source of fruits and seeds. In this study, the raisin tree seems to have been successfully integrated into the dispersion web as a generalist, benefitting from the dispersal services of both vertebrates and invertebrates.

As most animal species recorded were frugivore or omnivore, their presence in the study area may depend on fruit availability [30] produced by both by native and non-native plants. Some invasive plants may become essential food items for native animals, particularly in areas where most of the native vegetation has been destroyed or during food shortage periods [63-65]. In the Galapagos Islands, for example, asynchronous fruit production by the introduced species *Rubus niveus* (snowpeaks raspberry) and *Psidium guajava* (guava), compared to most native species, possibly represents a competitive advantage for these invasive species [65]. In areas where invasive plants are part of native frugivore animal diets there may be a conservation conflict between controlling the invasive species and maintaining the status of frugivore populations, especially when other threats such as habitat destruction have reduced populations of native species [66].

In the study area, at least 15 zoochorous plant species totally or partially synchronize with the raisin tree in fruit production in seasonal deciduous forest [54]. The raisin tree is therefore a potential competitor for seed dispersal agents, so the removal of the invasive species could promote the reestablishment of frugivore animals and native plant species [67]. Fruit characteristics that may affect frugivore choice, such as size, morphology, color, peel edibility, chemical defenses, crown size, and phenology must be considered when selecting species for restoration or enrichment [63, 66, 68]. The offer of alternative food resources to animals is one strategy to mitigate impacts from the control of invasive alien species bearing fleshy fruit [10, 69]. The raisin tree control programs must therefore include complementary management practices, especially planting native species to replace the food resources provided by the target species to help restore previously functioning interaction networks.

Acknowledgements

Financial support was received from PPGECO/UFSC and FAPESC. Raquel de Lima and Michele Dechoum were supported by CAPES, Brazil. Barbara Schott, Sílvia Ziller, Sergio Zalba and Rafael Zenni provided help with language and translation and offered useful feedback in earlier versions of this manuscript.

References

- [1] Schupp, E. W. 2011. Dispersal ability, plants. In: Encyclopedia of Biological Invasions. Simberloff, D. and Rejmánek, R. (Eds.), pp. 159-165. University of California Press, Berkeley and Los Angeles.
- [2] Richardson, D. M.; Allsopp, N.; D'Antonio, C. M.; Milton, S. J. and Rejmánek, M. 2000. Plant invasions: the role of mutualisms. Biological Reviews 75:65-93.
- [3] Rejmánek, M. and Richardson, D. M. 1996. What attributes make some plant species more invasive? Ecology 77:1655-1661.
- [4] Daehler, C. C.; Denslow, J. S.; Ansari, S. and Kuo H-C. 2004. A risk-assessment system for screening out invasive pest plants from Hawaii and other Pacific islands. Conservation Biology 18:360-368.
- [5] Richardson, D. M. and Rejmánek, M. 2011. Trees and shrubs as invasive alien species a global review. Diversity and Distributions 17:788-809.
- [6] Amodeo, M. and Zalba, S. M. 2013. Wild cherries invading natural grasslands. Unraveling colonization history from population structure and spatial patterns. Plant Ecology 214:1299-1307.

Tropical Conservation Science | ISSN 1940-0829 | Tropical conservation science.org 858

- [7] Panetta, F. D. and McKee, J. 1997. Recruitment of the invasive ornamental Schinus terebinthifolius, is dependent upon frugivores. Australian Journal of Ecology 22:432-438.
- [8] Verdú, M. and Traveset, A. 2004. Bridging meta-analysis and the comparative method: a test of seed size effect on germination after frugivores' gut passage. Oecologia 138:414–418.
- [9] Wenny, D. G. 2001. Advantages of seed dispersal: A re-evaluation of directed dispersal. Evolutionary Ecology Research 3:51–74.
- [10] Gosper, C. R.; Stansbury, C. D. and Vivan-Smith, G. 2005. Seed dispersal of fleshy-fruited invasive plants by birds: contributing factors and management options. Diversity and Distributions 11:549-558.
- [11] Westcott, D. A. and Fletcher, C. S. 2011. Biological invasions and the study of vertebrate dispersal of plants: opportunities and integration. Acta Oecologica 37:650-656.
- [12] Howe, H. F. and Westley, L. C. 1997. Ecology of pollination and seed dispersal. In: Plant Ecology. Crawley, M. J. (Ed), pp. 262-283. Blackwell Science, Cambridge.
- [13] Vittoz, P. and Engler, R. 2007. Seed dispersal distances: a typology based on dispersal modes and plant traits. Botanica Helvetica 117:109–124.
- [14] Herrera, C. M. 1989. Frugivory and seed dispersal by carnivorous mammals, and associated fruit characteristics, in undisturbed Mediterranean habitats. Oikos 55:250-262.
- [15] Jordano, P.; Garcia, C.; Godoy, J. A. and Garcia-Castano, J. L. 2007. Differential contribution of frugivores to complex seed dispersal patterns. Proceedings of the National Academy of Sciences 104:3278-3282.
- [16] Bartuszevige, A. M. and Endress, B. A. 2008. Do ungulates facilitate native and exotic plant spread? Seed dispersal by cattle, elk and deer in northeastern Oregon. Journal of Arid Environments 72:904-913.
- [17] Kopachon, S.; Suriya, K.; Hardwick, K.; Pakaad, G.; Maxwell, J. F.; Anusarnsunthorn, V.; Blakesley, D.; Garwood, N. C. and Elliott, S. 1996. Forest restoration research in northern Thailand, 1. The fruits, seeds and seedlings of Hovenia dulcis Thunb. (Rhamnaceae). Natural History Bulletin of the Siam Society 44:41-52.
- [18] Hyun, T. K.; Eom, S. H.; Yu, C. Y. and Roitsch T. 2010. Hovenia dulcis an Asian traditional herb. Planta Med 76:943-949.
- [19] Zenni, R. D. and Ziller, S. R. 2011. An overview of invasive plants in Brazil. Revista Brasileira de Botânica 34:431-446.
- [20] Rejmánek, M.; Richardson, D. M. and Pysek, P. 2013. Plant invasions and invisibility of plant communities. In: Vegetation Ecology. Van der Maarel, E. and Franklin, J. (Eds.), pp. 387-424. John Wiley and Sons, New Jersey.
- [21] Carvalho, P. E. R. 1994. Ecologia, silvicultura e usos da uva-do-japão (Hovenia dulcis Thunberg). EMBRAPA-CNP Florestas, Circular Técnica, 23.
- [22] Dechoum, M. S.; Castellani, T. T.; Zalba, S. M.; Rejmánek, M.; Peroni, N. and Tamashiro, J. Y. 2014. Community structure, succession and invasibility in a seasonal deciduous forest in southern Brazil. Biological Invasions, doi: 10.1007/s10530-014-0827-6.
- [23] Zhou, Y.; Newman, C.; Xie1, Z. and Macdonald, D. W. 2013. Peduncles elicit large-mammal endozoochory in a dry-fruited plant. Annals of Botany 112:85-93.
- [24] Maxwell, J. F. 1994. Botanical Notes on the Flora of Thailand: 4. Natural History Bulletin of the Siam Society 42:259-262.
- [25] Hendges, C. D.; Fortes, V. B. and Dechoum, M. S. 2012. Consumption of the invasive alien species Hovenia dulcis Thunb. (Rhamnaceae) by Sapajus nigritus Kerr, 1792 in a protected area in southern Brazil. Revista Brasileira de Zoociências 14:255-260.
- [26] Takatsuki, S. 1988. Rumen contents of sika deer on Tsushima Island, western Japan. Ecological Research 3:181–183.
- [27] Motta Jr., J. C.; Lombardi, J. A. and Talamoni, S. A. 1994. Notes on crab-eating fox (Dusicyon thous) seed dispersal and food habits in southeastern Brazil. Mammalia 58:156-159.

- [28] Cáceres, N. C. and Monteiro-Filho, E. L. A. 2001. Food habits, home range and activity of Didelphis aurita (Mammalia, Marsupialia) in a Forest Fragment of Southern Brazil. Studies on Neotropical Fauna Environment 36: 85-92.
- [29] Hirsch, B. T. 2009. Seasonal variation in the diet of ring-tailed coatis (Nasua nasua) in Iguazu, Argentina. Journal of Mammalogy 90:136-143.
- [30] Tsuji, Y.; Tatewaki, T. and Kanda, E. 2011. Endozoochorous seed dispersal by sympatric mustelids, Martes melampus and Mustela itatsi, in western Tokyo, central Japan. Mammalian Biology 76:628–633.
- [31] Hitchock, D. and Elliott, S. 1999. Forest restoration research in northern Thailand, 3: Observations of bird feeding in a mature Hovenia dulcis Thunb. (Rhamnaceae) tree. Natural History Bulletin of the Siam Society 47:149-152.
- [32] Vibrans, A. C.; Sevegnani, L.; de Gasper, A. L.; Lingner, D. V. 2012. Inventário Florístico Florestal de Santa Catarina Floresta Estacional Decidual, vol 2. Edifurb, Blumenau.
- [33] Selle, G. L. 2009. Guias de densidade e índices de sítios para Hovenia dulcis Thunberg na região central do estado do Rio Grande do Sul, Brasil. MSc Thesis, Universidade Federal de Santa Maria, Brasil.
- [34] Ruschel, A. D.; Nodari, E. S.; Guerra, M. P. and Nodari, R. O. 2003. Evolução do uso e valorização das espécies madeiráveis da Floresta Estacional Decidual do Alto-Uruguai, SC. Ciência Florestal 13:153-166.
- [35] Silva, E. H. 2008. As transformações do território a partir dos processos de criação e planejamento do Parque Estadual Fritz Plaumann (Concórdia, SC). MSc Thesis, Universidade Federal de Santa Catarina, Brasil.
- [36] Van der Wall, S. B. and Longland, W. S. 2004. Diplochory: are two seed dispersers better than one? Trends in Ecology and Evolution 19:155-161.
- [37] Van der Pijl, L. 1969. Principles of Dispersal in Higher Plants. Springer-Verlag, Berlin. 153p.
- [38] Galetti, M; Pizo, M. A. and Morellato, L. P. 2003. Fenologia, frugivoria e dispersão de sementes. In: Métodos de Estudos em Biologia da Conservação e Manejo da Vida Silvestre. Cüllen JR, L.; Rudran, R and Valladares-Pádua, C. (Eds.), pp. 395-422. Editora UFPR, Curitiba.
- [39] Fadini, R. F. 2005. Limitações bióticas afetando o recrutamento da palmeira Euterpe edulis em uma ilha continental da Mata Atlântica. MSc Thesis, Universidade Estadual Paulista Júlio de Mesquita Filho, Rio Claro, Brasil.
- [40] Sigrist, T. 2009. Guia de campo Avifauna Brasileira. Avis Brasilis, São Paulo. 600p.
- [41] Blaney, C. S. and Kotaten, P. M. 2001. Post-dispersal losses to seed predators: an experimental comparison of native and exotic old field plants. Canadian Journal of Botany 79:284-292.
- [42] Forget, P. M. and Milleron, T. 1991. Evidence for secondary seed dispersal by rodents in Panama. Oecologia 87:596-599.
- [43] Donatti, C. I. 2004. Consequências da defaunação na dispersão e predação de sementes e no recrutamento de plântulas da palmeira brejaúva (Astrocaryum aculeatissimum) na Mata Atlântica. MSc Thesis, Universidade de São Paulo, Piracicaba, Brasil.
- [44] Peres, C. A. and Baider, C. 1997. Seed dispersal, spatial distribution and population structure of Brazilnut trees (Bertholletia excelsa) in southeastern Amazonia. Journal of Tropical Ecology 13: 595-616.
- [45] Kuhnen, V. V. 2010. Diversidade de mamíferos e a estrutura do hábitat: Estudo da composição da mastofauna terrestre em diferentes estágios sucessionais de regeneração da Floresta Ombrófila Densa, Santa Catarina, Brasil. MSc Thesis, Universidade Federal de Santa Catarina, Brasil.
- [46] Yasuda, M. 2004. Monitoring diversity and abundance of mammals with camera traps: a case study on Mount Tsukuba, central Japan. Mammal Study 29:37-46.
- [47] R Core Team (2014). R: A language and environment for statistical computing. R Foundation for Statistical Computing, Vienna, Austria. URL http://www.R-project.org/.
- [48] Hothorn, T., Hornik, K., van der Wiel, M. A. and Zeileis, A. 2014. Coin: Conditional Inference Procedures in a Permutation Test Framework. R package version 1.0-24.

- [49] Morales, M. 2012. Package Sciplot: Scientific Graphing Functions for Factorial Designs. R package version 1.1-0.
- [50] Legendre, P. and Legendre, L. 1998. Numerical Ecology. Elsevier Science B. V., Amsterdam.
- [51] Oksane, J.; Blanchet, F.G.; Kindt, R.; Legendre, P.; Minchin, P.R.; O'Hara, R.B.; Simpson, G.L.; Solymos, P.; Henry, M.; Stevens, H. and Wagner, H. 2013. Vegan: Community Ecology Package. R package version 2.0-9.
- [52] Goslee, S.C. and Urban, D.L. 2007. The ecodist package for dissimilarity-based analysis of ecological data. Journal of Statistical Software 22(7):1-19.
- [53] Passos, L. and Oliveira, P. S. 2002. Ants affect the distribution and performance of seedlings of Clusia criuva, a primarily bird-dispersed rain forest tree. Journal of Ecology 90:517-528.
- [54] Lima, R. E. L. 2014. Dispersão de sementes de Hovenia dulcis Thunb. (Rhamnaceae) uma espécie invasora em área de Floresta Estacional Decidual. MSc Thesis, Universidade Federal de Santa Catarina, Brasil.
- [55] Di Tomaso, J. M.; Barney, J. N. 2012. Reducing invasive plant performance: a precursor to restauration. In: Invasive Plant Ecology and Management: linking processes to practice. Monaco, T. A.; Sheley, R. A. (Eds.), pp. 154-175. CABI Invasives Series, Book 2.
- [56] Breece, G. A. and Dusi, J. L. 1985. Food habits and home ranges of the common long-nosed armadillo Dasypus novemcinctus in Alabama. In: Ecology of armadillos, sloths, and vermilinguas. Montgomery, G. G. (Ed.), pp. 429-437. Smithsonian Institution Press, Washington, DC.
- [57] Emmons, L. H. and Feer, F. 1997. Neotropical rainforest mammals: a field guide. The University of Chicago Press, Chicago.
- [58] Rocha, V. J.; Reis, N. R. and Sekiama, M. L. 2004. Dieta e dispersão de sementes por Cerdocyon thous (Linnaeus) (Carnívora, Canidae), em um fragmento florestal no Paraná, Brasil. Revista Brasileira de Zoologia 21:871-876.
- [59] Cheida, C. C.; Nakano-Oliveira, E.; Fusco-Costa, R.; Rocha-Mendes, F. and Quadros, J. 2006. Ordem Carnivora In: Mamíferos do Brasil . Reis, R. R.; Peracchhi, A. L.; Pedro, W. A. and Lima, I. P. (Eds.), pp. 231-275. Londrina, Paraná.
- [60] Sick, H. 1997. Ornitologia Brasileira. Editora Nova Fronteira, Rio de Janeiro. 828p.
- [61] Frisch, J. D. and Frisch, C. D. 2005. Aves Brasileiras e Plantas que as Atraem. São Paulo: Dalgas Ecoltec Ecologia Técnica Ltda.
- [62] Rodriguez-Cabal, M. A., Barrios-Garcia, M. N., Amico, G. C., Aizen, M. A. and Sanders, N. J. 2013. Node-by-node disassembly of a mutualistic interaction web driven by species introductions. Proceedings of the National Academy of Sciences of the United States of America 110:16503-16507.
- [63] Gosper, C. R. and Vivian-Smith, G. 2006. Selecting replacements for invasive plants to support frugivores in highly modified sites: a case study focusing on Lantana camara. Ecological Management and Restoration 7:197-203.
- [64] Aslan, C. E. and Rejmánek, M. 2010. Avian use of introduced plants: ornithologist records illuminate interspecific associations and research needs. Ecological Applications 20:1005-1020.
- [65] Heleno, R. H.; Olesen, J. M; Nogales, M.; Vargas, P. and Traveset, A. 2013. Seed dispersal networks in the Galápagos and the consequences of alien plant invasions. Proceedings of the Royal Society B 280: 2012-2112.
- [66] Buckley, Y. M.; Anderson, S.; Catterall, C. P.; Corlett, R. T.; Engel, T.; Gosper, C. T.; Nathan, R.; Richardson, D. M.; Setter, M.; Spiegel, O.; Vivian-Smith, G.; Voigt, F. A.; Weir, J. E. S. and Westcott, D. A. 2006. Management of plant invasions mediated by frugivore interactions. Journal of Applied Ecology 43:848-857.
- [67] Aslan, C. E. 2011. Implications of newly-formed seed-dispersal mutualisms between birds and introduced plants in northern California, USA. Biological Invasions 13:2829-2845.
- [68] Aslan, C. E. and Rejmánek, M. 2012. Native fruit traits may mediate dispersal competition between native and non-native plants. NeoBiota 12:1-24.

[69] Williams, P.A. and Karl, B.J. 2002. Birds and small mammals in kanuka (Kunzea ericoides) and gorse (Ulex europaeus) scrub and the resulting seed rain and seedling dynamics. New Zealand Journal of Ecology 26:31–41.