

The Role of Host Identity in Determining the Distribution of the Invasive Moth Cactoblastis cactorum (Lepidoptera: Pyralidae) in Florida

Authors: Sauby, Kristen E., Marsico, Travis D., Ervin, Gary N., and

Brooks, Christopher P.

Source: Florida Entomologist, 95(3): 561-568

Published By: Florida Entomological Society

URL: https://doi.org/10.1653/024.095.0304

The BioOne Digital Library (https://bioone.org/) provides worldwide distribution for more than 580 journals and eBooks from BioOne's community of over 150 nonprofit societies, research institutions, and university presses in the biological, ecological, and environmental sciences. The BioOne Digital Library encompasses the flagship aggregation BioOne Complete (https://bioone.org/subscribe), the BioOne Complete Archive (https://bioone.org/archive), and the BioOne eBooks program offerings ESA eBook Collection (https://bioone.org/esa-ebooks) and CSIRO Publishing BioSelect Collection (https://bioone.org/csiro-ebooks).

Your use of this PDF, the BioOne Digital Library, and all posted and associated content indicates your acceptance of BioOne's Terms of Use, available at www.bioone.org/terms-of-use.

Usage of BioOne Digital Library content is strictly limited to personal, educational, and non-commmercial use. Commercial inquiries or rights and permissions requests should be directed to the individual publisher as copyright holder.

BioOne is an innovative nonprofit that sees sustainable scholarly publishing as an inherently collaborative enterprise connecting authors, nonprofit publishers, academic institutions, research libraries, and research funders in the common goal of maximizing access to critical research.

THE ROLE OF HOST IDENTITY IN DETERMINING THE DISTRIBUTION OF THE INVASIVE MOTH CACTOBLASTIS CACTORUM (LEPIDOPTERA: PYRALIDAE) IN FLORIDA

Kristen E. Sauby^{1,4,*}, Travis D. Marsico², Gary N. Ervin¹ and Christopher P. Brooks³
¹Department of Biological Sciences, Mississippi State University, P.O. Box GY, Mississippi State, MS 39762 USA

²Department of Biological Sciences, Arkansas State University, P.O. Box 599, State University, AR 72467

³Department of Biological Sciences, Mississippi State University, P.O. Box GY, Mississippi State, MS 39762 USA E-mail: cpbrooks@biology.msstate.edu

⁴Present Address: Department of Biology, University of Florida, P.O. Box 118525, Gainesville, FL 32611, USA E-mail: ksauby@ufl.edu, (352) 392-1040 (phone), (352) 392-3704 (fax)

*Corresponding author; E-mail: ksauby@ufl.edu

Abstract

We examined the association between the exotic South American cactus moth, *Cactoblastis cactorum* (Berg) (Lepidoptera: Pyralidae), and its host plants (prickly pear cacti, subfamily Opuntioideae) in Florida to assess the role of host plant identity and local host community on the prevalence of this invasive moth. From May to September 2008, we surveyed 4,243 plants across 165 sites throughout Florida for *C. cactorum*. The probability of *C. cactorum* presence at a particular site was best explained by the presence of either *Opuntia humifusa* var. *ammophila* (Small) L. D. Benson or *O. stricta* (Haworth) Haworth. Within infested sites, only *O. stricta* individuals were significantly more infested than other host plants. Our results suggest that understanding patterns of *C. cactorum* infestation, both in Florida and as it spreads towards the western United States relies, at least in part, on determining the mechanism by which *O. stricta* influences the suitability of specific host communities.

Key Words: diversity, Florida, invasive species Opuntia plant-insect interactions

RESUMEN

Se examinó la asociación entre la polilla exótica del nopal de América del Sur, Cactoblastis cactorum (Berg) (Lepidoptera: Pyralidae), y sus plantas hospederas (nopal, subfamilia Opuntioideae) en la Florida para evaluar el efecto en la identidad (especie) de la planta hospedera y la comunidad de la flora local sobre la prevalencia de esta polilla invasora. Desde mayo hasta septiembre 2008, revisamos 4,243 plantas en 165 sitios en toda la Florida para C. cactorum. La probabilidad de la presencia de C. cactorum en un sitio particular se explica mejor por la presencia de Opuntia humifusa var. 'ammophila' (Small) L.D. Benson u O. stricta (Haworth) Haworth. Dentro de los sitios infestados, solamente las plantas de O. stricta fueron significativamente más infestadas que las otras plantas hospederas. Nuestros resultados sugieren que al entender los patrones de infestación de C. cactorum, tanto en la Florida así como el incremento en su rango hacia el oeste de Estados Unidos se basa, por lo menos en parte, en la determinación del mecanismo por el cual O. stricta influye en la migración de Cactoblastis cactorum a las comunidades específicas de plantas hospederas.

Palabras clave: diversidad, La Florida, especies invasoras; Opuntia, interaccion planta-insecto

The quality and availability of resources are key factors that define opportunities for consumers to invade and persist in certain communities (Andow 1991; Ostfeld & Keesing 2000a, 2000b). Numerous studies have shown that various resource characteristics can influence the establishment and abundance of potential invaders such as microbial pathogens (Holt et al. 2003), plants (Davis et al. 2000), and animals (Andow 1991; Barbosa et al. 2009). The consequence of local host

community heterogeneity for exotic consumers is that certain host species may be of sufficiently low quality that they cannot sustain consumer populations in the absence of higher quality host species. Even where hosts are capable of sustaining consumer populations, variation in host quality can lead to associational resistance or associational susceptibility. If the consumer cannot accurately perceive host quality, a high density of relatively low quality hosts in the community may

lead to resistance by association: lower consumer population sizes and a consequent reduction in the consumer's impact on higher quality species in the community (Andow 1991; Holt et al. 2003). In contrast, high densities of relatively high quality hosts can induce associational susceptibility for lower quality hosts in the local community (Andow 1991). Consequently, the identities of the host species present in a community and the relative quality of those hosts to the consumer are important in determining whether consumer impact will be high or low in local host communities (LoGiudice et al. 2003; Power & Mitchell 2004; Russell et al. 2007; Brooks & Zhang 2010).

Our goal was to assess the role of host species and community structure on the distribution of the exotic South American Cactus Moth, Cactoblastis cactorum (Berg) (Lepidoptera: Pyralidae), across the state of Florida. Cactoblastis cactorum is a multivoltine pyralid moth that specializes on prickly pear cacti (subfamily Opuntioideae) and has been widely used as a biological control agent for invasive prickly pear cacti in countries such as Australia (Dodd 1940) and South Africa (Pettey 1948). After it was introduced to the island of Nevis for biological control of native *Opuntia* (Simmonds & Bennett 1966), C. cactorum subsequently spread throughout the Caribbean and was first detected in North America in the Florida Keys in 1989 (Dickel 1991). In the United States, this invasion has since spread as far north as Charleston, South Carolina along the Atlantic Coast (Hight et al. 2002) and as far west as Cameron Parish, Louisiana along the Gulf of Mexico (Rose 2009a). The moth feeds on a wide array of taxa within the Opuntioideae subfamily, including all 6 known native and 3 introduced taxa found in Florida (Johnson & Stiling 1998; Hight et al. 2002; K. Sauby & T. Marsico, personal observations). At least 46 species in the Opuntioideae subfamily have been found to be hosts for C. cactorum based on observations of herbivory in the field (reviewed by Sauby 2009). Based on laboratory studies, C. cactorum is also capable of producing viable adults from 2 additional cactus species, Cylindropuntia acanthocarpa (Engelmann and Bigelow) F. M. Knuth and C. spinosior (Engelmann) F. M. Knuth (Jezorek et al. 2010), that have not been reported to be selected as host taxa in the field.

We were interested in addressing the role of various host species and the structure of local host communities on cactus moth prevalence by determining factors associated with the probability of infestation at sites across the state of Florida. Subsequently, we wished to describe any traits that might explain individual-level patterns of infestation within sites containing *C. cactorum*. The native *Opuntia stricta* (Haworth) Haworth has previously been implicated as a preferred host species in Florida (Baker & Stiling 2008) and in the Caribbean (Pemberton & Liu

2007). Opuntia stricta was also the main species targeted and brought under control by C. cactorum in Australia (Dodd 1940). Additionally, the C. cactorum population that ultimately invaded Florida was introduced to the Caribbean from a population in South Africa that itself originated from the Australian biological control efforts (Pettey 1948; Simmonds & Bennett 1966; Marsico et al. 2011). Therefore, we hypothesized that the presence of O. stricta at a site would increase the likelihood of infestation and that, within infested sites, we would observe the highest prevalence of C. cactorum on O. stricta.

Species can influence the probability of infestation at a particular site as a result of either serving as a strong attractant to dispersing females or because their high nutritional quality leads to greater fitness on some host species than others (i.e., a reservoir). Predictions about preferences among ovipositing females based on laboratory and field-based data are inconsistent, especially for taxa found in Florida (Robertson 1987; Johnson & Stiling 1996; Mafokoane et al. 2007; Tate et al. 2009; Jezorek et al. 2010), even though host species are found to significantly differ in quality as measured by survivorship and fecundity (Pettey 1948; Robertson 1987; Johnson & Stiling 1996; Mafokoane et al. 2007, but see Woodard et al. 2012). We predict that most host species would be relatively poor hosts for the exotic moth and that the prevalence of *C. cactorum* would be lower at sites with greater species diversity.

Infestation of individuals within sites is expected to depend on physical attributes of the hosts. For example, the amount of plant biomass available (as reflected by the size of plants) to support herbivore populations may lead to greater infestation over time. Additionally, evidence suggests that adult females choose host plants through the use of CO₂ (Stange et al. 1995) and volatile organic compound (VOC) gradients near host plants that are of a certain height (Pophof et al. 2005). Thus, plant height may be an important factor determining the likelihood that a plant will be infested by C. cactorum. Consequently, we predicted that larger host species would be better hosts for the exotic moth and that C. cactorum infestations would be more likely at sites with larger Opuntia host species.

MATERIALS AND METHODS

Study Sites and Data Collection

From May to September 2008, 4,243 plants across 165 sites throughout Florida were surveyed for the presence of *C. cactorum* (Figs. 1 and 2). Sampling was restricted to the region of Florida east of Pensacola Beach because all points west were actively managed by the United States De-

partment of Agriculture (USDA) for C. cactorum through removal of *Opuntia* spp. from public and private land (Rose 2009b). Because of the patchy nature of Opuntia in the state and our goal of coverage at such a large spatial scale, sites were not chosen at random. Instead, we performed roadside surveys and, after consultation with rangers and biologists, surveyed sites on public lands (state parks, state forests, national forests, and a national wildlife refuge) where cacti were known to occur. At each site, we visually identified the extent of the patch and established a transect through the patch. All host plants along the transect were identified to species (or variety, if applicable) and inspected for the presence of *C*. cactorum larvae. Taxonomic delineations for cacti were based on those by Pinkava (2003), except for the 3 varieties of O. humifusa (Rafinesque) Rafinesque, for which we relied on Benson (1982) and expert opinion (Lucas C. Majure, Dept. of Biology, University of Florida, personal communication). Height was measured for every fifth plant of each taxon detected along the transect. Because host plant density varied among sites and taxa, sampling for *C. cactorum* was limited at each site to a maximum of approximately 2 h.

All plants' cladodes along each transect were examined for evidence of *C. cactorum* infestation, including entry holes, eggsticks, frass (green to brown excrement exuding from entry holes), and/ or hollowed or translucent cladodes. Because larvae of the native cactus moth, Melitara prodenialis Walker, also feed internally and produce similar signs of damage, all cladodes showing evidence of infestation were dissected to confirm the presence and identity of moth larvae. A lateinstar larva of C. cactorum has an orange body and dorsolateral black bands or transverse spots on the abdomen. In contrast, a late-instar M. prodenialis larva has a dark blue to brown body (Neunzig 1997). However, early-instar larvae are difficult to distinguish by morphology alone. Therefore, larvae which could not be confidently identified by morphology alone were identified using molecular methods as described in Marsico et al. (2011).

Statistical Analysis

All analyses were conducted using the R Statistical Language (R Development Core Team, 2009). Maps were generated using ArcGIS Version 10 (ESRI, 380 New York Street, Redlands, CA 92373).

Factors Affecting the Probability of Cactoblastis cactorum Presence at Sites

We assessed the effects of individual host taxa and the local host community on the probability of a site being infested with *C. cactorum*. First,

we used the binomial distribution to calculate the minimum number of plants that we would need to sample in order to minimize the probability of erroneously designating a site as uninfested (when in fact C. cactorum was present) to less than or equal to 0.05. The probability of success used in this calculation was the proportion of plants infested by *C. cactorum* at sites where the moth was known to be present. Based on this analysis, we determined that a minimum of 30 plants would need to be sampled to have confidence that we did not erroneously designate a site as uninfested. Thus, we only included sites in which we were confident that the moth was present (*C. cactorum* was detected: n = 39) or absent (where at least 30 plants were inspected with none being infested; n = 34) in our assessment of factors correlated with the presence/absence of *C. cactorum* at a site.

We also examined the influence of host taxon evenness and richness on C. cactorum site prevalence (the proportion of plants infested by C. cactorum at a site). Host taxon evenness was calculated using Simpson's Index (Simpson 1949; Smith & Wilson 1996). Evenness was calculated only for sites that had sufficiently large number of plants inspected and where more than one host taxon was found (n = 22). A generalized linear mixed model (binomial family with a logit link and site identity included as a random effect) was used to examine whether *C. cactorum* presence at a site could be predicted by the host taxon richness or evenness at that site, or by the presence of the 4 most abundant host species (O. humifusa var. ammophila (Small) L. D. Benson, O. humifusa var. humifusa, O. pusilla (Haworth) Haworth, and O. stricta). Because richness had a maximum of only 3 species at any site, we also used a binomial test to determine whether polyculture sites (defined as the sites in which at least 2 species had a relative frequency greater than 5%, n =21) had a different probability of being infested than monoculture sites (defined as the sites in which only one species had a relative frequency greater than 5%, n = 52). Additionally, for each of the 4 most abundant host taxa, we performed a binomial test (with a Bonferroni correction for the probability of a Type I error to account for the multiple tests) to determine whether *C. cactorum* was found more often than by chance in sites with a particular host taxon compared to sites without. Finally, we performed separate Mann-Whitney U tests to determine if O. stricta and C. cactorum were detected more closely to the coast of Florida than predicted by chance.

Factors Affecting the Patterns of Infestation Where *Cactoblastis cactorum* is Present

For sites where *C. cactorum* was known to be present, host plant identity and height were evaluated as predictors of infestation for indi-

vidual plants using a generalized linear mixed model (binomial family with a logit link and site identity included as a random effect). A binomial test was used to assess whether the probability of infestation for plants of different species differed from the state-wide proportion of infested plants across all infested sites (p = 0.0952). To ensure that sample sizes were large enough for comparisons, this analysis was restricted to host taxa that were found at 15 or more sites and had height measurements for a minimum of 50 individuals: O. humifusa var. ammophila, O. humifusa var. humifusa, O. pusilla, and O. stricta. A comparison of median plant heights was conducted by log transforming the data to normality and then conducting a Welch's two-sample t-test to assess whether there was a significant difference between the height of plants with (n = 72)and without $C.\ cactorum\ (n = 556)$.

Results

Nine potential host taxa (excluding one unidentified Opuntioid plant in Key Largo) were identified at sites surveyed throughout Florida (Table 1). Of these, 6 were infested with *C. cactorum*: the introduced taxa *Nopalea cochenillifera* (L.) Salm-Dyck and *O. ficus-indica* (L.) Miller and the native taxa *O. humifusa* var. *ammophila*, *O. humifusa* var. *humifusa*, *O. pusilla*, and *O. stricta*. No infested plants were found from 3 taxa: *Opuntia humifusa* var. *austrina*, *O. triacantha* (Willdenow) Sweet, and *O. engelmannii* Salm-Dyck ex. Engelmann. However, all of the identified taxa have previously been found to be infested by *C. cactorum* (Johnson & Stilling 1998; Baker & Stiling 2008; T. D. Marsico, personal observations).

Factors Affecting the Probability of $Cactoblastis\ cactorum\ Presence$ at Sites

Cactoblastis cactorum was found at 53% of sites with a sufficiently large sample size to accurately determine absence (24% of all sites surveyed, Fig. 1). At infested sites, the *C. cactorum*

site prevalence ranged from 1.1% to 71.4%, with an average of 9.52% plants infested. The C. cactorum site prevalence was higher at sites that included either the host taxa O. stricta (p = 0.001) or O. humifusa var. ammophila (p = 0.014, Fig. 2). Infested sites were significantly closer to the coast of Florida (median distance from coast of 0.4 km for infested sites versus 28.7 km for uninfested sites; p < 0.001; U-test), but O. stricta was also restricted to near-coast locations (median of 0.28 km from the coast for sites containing O. stricta compared to 47.45 km for those without the species present; p < 0.001; U-test). In contrast, O. humifusa var. ammophila has a more inland distribution (median of 28.39 km from the coast for sites containing O. humifusa var. ammophila compared to 0.499 km for those without the species present; Fig. 2). There were only 3 sites where C. cactorum was found and neither O. humifusa var. ammophila nor O. stricta were found: these 3 sites contained monocultures of O. humifusa var. humifusa.

We did not find a relationship between richness or Simpson's Index and C. cactorum site prevalence at polyculture sites (p = 0.93). Additionally, the probability that a site would be infested by C. cactorum was not higher for polyculture sites compared with monocultures (p = 0.055, binomial test).

Factors Affecting the Patterns of Infestation Where Cactoblastis cactorum is Present

Neither host plant identity nor height were significant predictors of C. cactorum infestation within a site. However, within infested sites, the height of plants found infested with C. cactorum was significantly greater than the height of plants on which C. cactorum was not detected (median infested plant height = 41 cm, median uninfested plant height = 20 cm; p < 0.001, U-test, Fig. 3). Likewise, individuals of 2 species, O. stricta and O. stricta and stricta infested than expected when they were found in sites that contained stricta stricta in sites that contained stricta stricta stricta in sites that contained stricta stricta stricta stricta in sites that contained stricta stricta

Table 1. The nine species of *Opuntia* that were identified across the state of Florida and the patterns of use by *Cactoblastis cactorum*.

Genus	Species	Variety	Pr[infested]	n
Nopalea	cochenillifera		0.029	34
Opuntia	engelmannii ficus-indica humifusa humifusa humilusa pusilla stricta triacantha	ammophila austrina humifusa	0.000 0.054 0.049 0.000 0.010 0.004 0.071 0.000	74 37 467 299 1562 520 1240

The sample size (n) shows the number of plants inspected across the state and Pr [infested] shows the proportion of plants across the state that were infested.

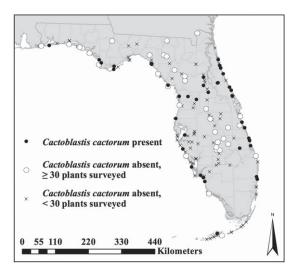


Fig. 1. Sites surveyed in Florida where *Cactoblastis cactorum* was present (n=39), absent and 30 more more plants were surveyed (n=34), and absent and less than 30 plants were surveyed (n=92).

DISCUSSION

Our results suggest that C. cactorum prevalence is highest on 2 taxa, O. stricta and O. humifusa var. ammophila, and in local host communities that include either of these species. The average site prevalence of C. cactorum was not significantly greater in host taxa polycultures compared to host monocultures. The failure to find a significant relationship between host taxon evenness and C. cactorum site prevalence suggests that highly competent host taxa like O. stricta and O. humifusa var. ammophila may drive the infestation of other taxa even when present at low relative abundances in a community. While we cannot disentangle whether the preference for sites with O. stricta was an artifact of the proximity to the coast, or whether the coastal distribution was a consequence of habitat suitability of the host plant, the apparent suitability of a more inland distributed species, O. humifusa var. ammophila, suggests that the host taxon may be more influential than proximity to coast in determining the risk of infestation. This has implications for predicting the future spread of C. cactorum. Our ability to predict the potential spread of C. cactorum in North America may reside in our ability to elucidate the important traits associated with influential hosts that can be used to refine our predictions rather than reliance upon environmental models that correlate with the distribution of all *Opuntia* (Brooks et al. 2012).

Recent attention has been focused on the impact of resource diversity on consumer dynamics (e.g., Barbosa et al. 2009; Keesing et al. 2010). In many cases, the presence of a particularly in-

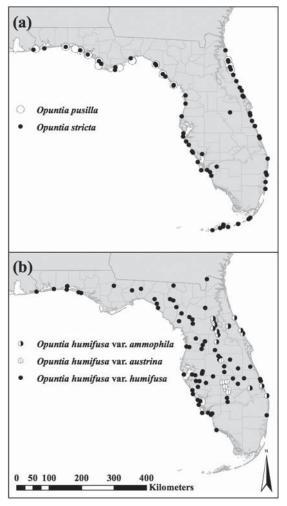


Fig. 2. Common native host plant taxa found in Florida included (a) *Opuntia stricta* (n=68 sites) and *Opuntia pusilla* (n=19 sites) as well as (b) 3 varieties of *Opuntia humifusa*: var. *ammophila* (n=16 sites), var. *austrina* (n=9 sites), and var. *humifusa* (n=70 sites).

fluential species in a community can be more influential than diversity per se (e.g., in terms of primary productivity [Tilman et al. 1997; Paine 2002] or resistance to invasion [Emery & Gross 2007]). The tendency for more species-rich communities to include such influential taxa (often referred to as a "sampling effect" because there is an increased probability of sampling common species with increased species richness) can be a confounding factor when attempting to assess the impact of diversity sensu stricto (Aarssen 1997; Huston 1997; Tilman et al. 1997). A significant increase in the probability of infestation at sites including O. stricta and/or O. humifusa var. ammophila regardless of species diversity suggests that there is not an effect of diversity in Florida where diversity at any site is low.

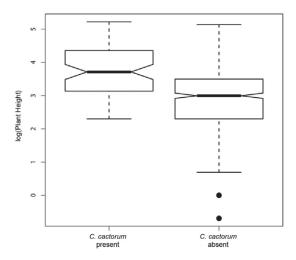


Fig. 3. A boxplot showing the log of host plant height (cm) that were either found to be infested (n = 72) or uninfested (n = 556) with *Cactoblastis cactorum* across all infested sites.

Patterns of *C. cactorum* prevalence also appear to be influenced by factors such as plant height. Plants on which C. cactorum was detected were significantly taller than those on which *C. cacto*rum was not found. The presence of taller plant species may signify greater biomass availability or may influence the "apparency" (sensu Feeny 1976) of cactus patches for dispersing females. For example, evidence suggests that adult females choose host plants through the use of CO₂ (Stange et al. 1995) and volatile organic compound (VOC) gradients near host plants (Pophof et al. 2005). Thus, the apparency of a particular host plant may be dependent upon its detectability through a combination of both VOCs and CO₂ gradients. Taller plants, up to a certain height, may be more apparent than smaller plants because they fix CO, and release VOCs over a larger surface area. Within a given height range, host taxa may differ in terms of apparency to C. cactorum if they differ in qualitative aspects of VOC emissions. However, nothing is currently known about variation in CO, and VOC emissions among native cacti in Florida.

It is worth noting that the present study describes the patterns of infestation over a large spatial extent, but that the data presented here were collected within a single year. Additional sampling would be needed to determine temporal patterns of infestation, such as how the intensity and locations of *C. cactorum* infestations vary seasonally and yearly, and why *C. cactorum* was found at some inland sites and not others. We also recognize that our sampling strategy is biased against small populations that are difficult to detect and against populations outside of

park boundaries. This bias represents the current knowledge of *Opuntia* spp. distributions in Florida. Before this study, information about the statewide distributions of cacti was limited to county presence/absence data and the locations recorded on museum vouchers. Therefore we relied on roadside surveys and ranger/biologist expert opinions to select study sites.

Conclusions

While the identification of O. stricta as a preferred host is unsurprising (e.g., Baker & Stiling (2008) found that O. stricta was more frequently infested with *C. cactorum* than *O.* humifusa in Florida), we are unaware of any other studies that have reported on the significant degree of heterogeneity in C. cactorum infestation among the 3 varieties of *O. humifusa*. The fact that O. humifusa var. ammophila, in addition to O. stricta, appears to be an influential taxon in terms of C. cactorum prevalence, whereas O. humifusa var. humifusa and O. humifusa var. austrina do not, underscores the importance of recognizing systematic differences among host taxa and among individuals within a given taxon (e.g., Majure et al. 2012). While O. humifusa var. ammophila does appear to be an influential taxon in terms of C. cactorum infestation in Florida, it is endemic to Florida and therefore is unlikely to be as important in driving the North American range expansion of C. cactorum as O. stricta. However, the identification of multiple influential hosts is important to our understanding of the future spread of *C*. cactorum because of the potential insights it may provide into host traits that may limit its spread in North America.

ACKNOWLEDGMENTS

We would like to thank Archbold Biological Station, Florida State Forests, Florida State Parks, Lee County Department of Parks and Recreation, Pinellas County Parks and Recreation, National Park Service, Sarasota County Parks and Recreation, St. Lucie County Environmental Resources Department, United States Forest Service, and United States Fish and Wildlife Service for access to sites and for allowing the collection of plant and insect material. L. Majure provided assistance in plant taxon identification. Thanks also to K. Bradley, J. Brambila, and A. Woodard for assistance in sampling. B. Bolker and R. Holdo provided valuable advice on statistical analysis. M. Barfield, S. Bhotika, R. Brown, R. Holt, C. Staub, C. Worman, and 4 anonymous reviewers provided helpful comments and advice on the manuscript. Financial support was provided by the Mississippi State University Department of Biological Sciences and the Office of Research and Economic Development as well as by grants to G. Ervin from the U.S. Geological Survey Biological Resources Discipline (04HQAG0135 and 08HQAG0139).

References Cited

- AARSSEN, L. W. 1997. High productivity in grassland ecosystems: effected by species diversity or productive species? Oikos 80: 183-184.
- Andow, D. A. 1991. Vegetational diversity and arthropod population response. Annu. Rev. Entomol. 36: 561-586.
- Baker, A. J., and Stiling, P. 2008. Comparing the effects of the exotic cactus-feeding moth, *Cactoblastis cactorum* (Berg) (Lepidoptera: Pyralidae) and the native cactus-feeding moth, *Melitara prodenialis* (Walker) (Lepidoptera: Pyralidae) on two species of Florida *Opuntia*. Biol. Invasions 11: 619-624.
- BARBOSA, P., HINES, J., KAPLAN, I., MARTINSON, H., SZCZ-EPANIEC, A., AND SZENDREI, Z. 2009. Associational Resistance and Associational Susceptibility: Having Right or Wrong Neighbors. Annu. Rev. Ecol. Evol. Syst. 40: 1-20.
- Benson, L. D. 1982. The Cacti of the United States and Canada. Stanford University Press, California. 1044 pp.
- BROOKS, C. P., ERVIN, G. N., VARONE, L., AND LOGARZO, G. A. 2012. Native ecotypic variation and the role of host identity in the spread of an invasive herbivore, *Cactoblastis cactorum*. Ecology 93: 402-410.
- BROOKS, C. P., AND ZHANG, H. 2010. A null model of community disassembly effects on vector-borne disease risk. J. Theor. Biol. 264: 866-873.
- DAVIS, M. A., GRIME, J. P., AND THOMPSON, K. 2000. Fluctuating resources in plant communities: a general theory of invasibility. J. Ecol. 88: 528-534.
- DICKEL, T. S. 1991. Cactoblastis cactorum in Florida (Lepidoptera: Pyralidae: Phycitinae). Trop. Lepidoptera 2: 117-118.
- Dodd, A. P. 1940. The Biological Campaign Against Prickly Pear. Commonwealth Prickly Pear Board, Australia. 177 pp.
- EMERY, S. M., AND GROSS, K. L. 2007. Dominant species identity, not community evenness, regulates invasion in experimental grassland plant communities. Ecology 88: 954-964.
- FEENY, P. P. 1976. Plant apparency and chemical defense. Recent Adv. Phytochem. 10: 1-40.
- HIGHT, S. D., CARPENTER, J. E., BLOEM, K. A., BLOEM, S., PEMBERTON, R. W., AND STILING, P. 2002. Expanding geographical range of *Cactoblastis cactorum* (Lepidoptera: Pyralidae) in North America. Florida Entomol. 85: 527-529.
- HOLT, R. D., DOBSON, A. P., BEGON, M., BOWERS, R. G., AND SCHAUBER, E. M. 2003. Parasite establishment in host communities. Ecol. Lett. 6: 837-842.
- HUSTON, M. A. 1997. Hidden treatments in ecological experiments: re-evaluating the ecosystem function of biodiversity. Oecologia 110: 449-460.
- JEZOREK, H. A., STILING, P. D., AND CARPENTER, J. E. 2010. Targets of an invasive species: oviposition preference and larval performance of *Cactoblastis cactorum* (Lepidoptera: Pyralidae) on 14 North American Opuntioid cacti. Environ. Entomol. 39: 1884-1892.
- Johnson, D. M., and Stiling, P. D. 1996. Host specificity of *Cactoblastis cactorum* (Lepidoptera: Pyralidae), an exotic *Opuntia*-feeding moth, in Florida. Environ. Entomol. 25: 743-748.
- JOHNSON, D. M., AND STILING, P. D. 1998. Distribution and dispersal of *Cactoblastis cactorum* (Lepidoptera: Pyralidae), an exotic *Opuntia*-feeding moth, in Florida. Florida Entomol. 81: 12-22.

- KEESING, F., BELDEN, L. K., DASZAK, P., DOBSON, A., HAR-VELL, C. D., HOLT, R. D., AND ET AL. 2010. Impacts of biodiversity on the emergence and transmission of infectious diseases. Nature 468: 647-652.
- Logiudice, K., Ostfeld, R. S., Schmidt, K. A., and Keesing, F. 2003. The ecology of infectious disease: Effects of host diversity and community composition on Lyme disease risk. Proc. Natl. Acad. Sci. 100: 567-571.
- Mafokoane, L. D., Zimmermann, H. G., and Hill, M. P. 2007. Development of *Cactoblastis cactorum* (Berg) (Lepidoptera: Pyralidae) on six North American *Opuntia* species. African Entomol. 15: 295-299.
- Majure, L. C., Judd, W. S., Soltis, P. S., and Soltis, D. E. 2012. Cytogeography of the *Humifusa* clade of *Opuntia* s.s. Mill. 1754 (Cactaceae, Opuntioideae, Opuntieae): correlations with pleistocene refugia and morphological traits in a polyploid complex. Comp. Cytogen. 6: 53-77.
- MARSICO, T. D., WALLACE, L. E., ERVIN, G. N., BROOKS, C. P., MCCLURE, J. E., AND WELCH, M. E. 2011. Geographic patterns of genetic diversity from the native range of *Cactoblastis cactorum* (Berg) support the documented history of invasion and multiple introductions for invasive populations. Biol. Invasions 13: 857-868.
- Neunzig, H. H. 1997. Pyraloidea, Pyralidae (Part), Phycitinae (Part). pp. 49-70 *In* Dominick, R. B., et. al. [eds.] The Moths of America North of Mexico, Fascicle 15.4. The Wedge Entomol. Res. Fdn., Washington, D.C., 157 pp.
- Ostfeld, R. S., and Keesing, F. 2000a. Biodiversity and disease risk: the case of Lyme disease. Conserv. Biol. 14: 722-728.
- Ostfeld, R. S., and Keesing, F. 2000b. The function of biodiversity in the ecology of vector-borne zoonotic diseases. Canadian J. Zool. 78: 2061-2078.
- Paine, R. T. 2002. Trophic control of production in a rocky intertidal community. Science 296: 736-739.
- Pemberton, R. W., and Liu, H. 2007. Control and persistence of native *Opuntia* on Nevis and St. Kitts 50 years after the introduction of *Cactoblastis cactorum*. Biol. Control. 41: 272-282.
- Pettey, F. W. 1948. The Biological Control of Prickly Pears in South Africa. Dept. Agric. Sci. Bull. 271. Government Printer, Pretoria, South Africa, 163 pp.
- PINKAVA, D. J. 2003. Cactaceae. Flora of North America North of Mexico (Vol. 4). pp. 92-257 *In* Editorial Committee [eds.], Oxford University Press, New York, 584 pp.
- Pophof, B., Stange, G., and Abrell, L. 2005. Volatile organic compounds as signals in a plant-herbivore system: electrophysiological responses in olfactory sensilla of the moth *Cactoblastis cactorum*. Chem. Senses 30: 51-68.
- Power, A. G., and Mitchell, C. E. 2004. Pathogen spillover in disease epidemics. American Nat. 164: S79-S89.
- R Development Core Team. 2009. R: A language and environment for statistical computing. R Foundation for Statistical Computing, Vienna, Austria.
- Robertson, H. G. 1987. Oviposition site selection in *Cactoblastis cactorum* (Lepidoptera): constraints and compromises. Oecologia 73: 601-608.
- Rose, R. I. 2009a. Eradication of South American Cactus Moth, Cactoblastis cactorum, from 11 Parishes in Southeastern Louisiana. United States Department of Agriculture. http://www.aphis.usda.gov/plant_health/ea/downloads/cactoblastis-ea-louisiana.pdf [accessed 16 September 2011].

- Rose, R. I. 2009b. USDA 2009 Strategic Plan for Control of the Cactus Moth, *Cactoblastis cactorum*. United States Department of Agriculture. http://dpm.ifas.ufl.edu/plant_pest_risk_assessment/ALS6942_docs/cactus_moth_strategic_plan_2009.pdf [accessed 16 September 2011].
- RUSSELL, F. L., LOUDA, S. M., RAND, T. A., AND KACHMAN, S. D. 2007. Variation in herbivore-mediated indirect effects of an invasive plant on a native plant. Ecology 88: 413-423.
- Sauby, K. E. 2009. The Ecology of Cactoblastis cactorum (Berg) (Lepidoptera: Pyralidae) in Florida. Department of Biological Sciences, Mississippi State University, Mississippi State, Mississippi. 90 pp.
- SIMMONDS, F. J., AND BENNETT, F. D. 1966. Biological control of *Opuntia* spp. by *Cactoblastis cactorum* in the Leeward Islands (West Indies). Entomophaga 11: 183-189.
- SIMPSON, E. H. 1949. Measurement of diversity. Nature 163: 688.

- SMITH, B., AND WILSON, J. B. 1996. A consumer's guide to evenness indices. Oikos 76: 70-82.
- Stange, G., Monro, J., Stowe, S., and Osmond, C. B. 1995. The ${\rm CO}_2$ sense of the moth *Cactoblastis cactorum* and its probable role in the biological control of the CAM plant *Opuntia stricta*. Oecologia 102: 341-352.
- Tate, C. D., Hight, S. D., and Carpenter, J. E. 2009. Oviposition preference of *Cactoblastis cactorum* (Lepidoptera: Pyralidae) in caged choice experiments and the influence on risk assessment of F1 sterility. Biocontrol Sci. Tech. 19: 1-17.
- TILMAN, D., LEHMAN, C. L., AND THOMSON, K. T. 1997. Plant diversity and ecosystem productivity: theoretical considerations. Proc. Natl. Acad. Sci. 94: 1857-1861.
- WOODARD, A. M., ERVIN, G. N., AND MARSICO, T. D. 2012. Host plant defense signaling in response to a coevolved herbivore combats introduced herbivore attack. Ecol. Evol. 2: 1056-1064. DOI: 10.1002/ ece3.224.