

A contribution to Astragalus sect. Incani (Fabaceae) in Iran

Authors: Ranjbar, Massoud, Reza Rahiminejad, Mohammd, and

Assadi, Mostafa

Source: Willdenowia, 35(1): 117-124

Published By: Botanic Garden and Botanical Museum Berlin (BGBM)

URL: https://doi.org/10.3372/wi.35.35109

The BioOne Digital Library (https://bioone.org/) provides worldwide distribution for more than 580 journals and eBooks from BioOne's community of over 150 nonprofit societies, research institutions, and university presses in the biological, ecological, and environmental sciences. The BioOne Digital Library encompasses the flagship aggregation BioOne Complete (https://bioone.org/subscribe), the BioOne Complete Archive (https://bioone.org/archive), and the BioOne eBooks program offerings ESA eBook Collection (https://bioone.org/esa-ebooks) and CSIRO Publishing BioSelect Collection (https://bioone.org/esa-ebooks) and CSIRO Publishing BioSelect Collection (https://bioone.org/esa-ebooks)

Your use of this PDF, the BioOne Digital Library, and all posted and associated content indicates your acceptance of BioOne's Terms of Use, available at www.bioone.org/terms-of-use.

Usage of BioOne Digital Library content is strictly limited to personal, educational, and non-commmercial use. Commercial inquiries or rights and permissions requests should be directed to the individual publisher as copyright holder.

BioOne is an innovative nonprofit that sees sustainable scholarly publishing as an inherently collaborative enterprise connecting authors, nonprofit publishers, academic institutions, research libraries, and research funders in the common goal of maximizing access to critical research.

Willdenowia 35 – 2005

MASSOUD RANJBAR, MOHAMMD REZA RAHIMINEJAD & MOSTAFA ASSADI

A contribution to Astragalus sect. Incani (Fabaceae) in Iran

Abstract

Ranjbar, M., Rahiminejad, M. R. & Assadi, M.: A contribution to *Astragalus* sect. *Incani (Fabaceae)* in Iran. – Willdenowia 35: 117-124. – ISSN 0511-9618; © 2005 BGBM Berlin-Dahlem. doi:10.3372/wi.35.35109 (available via http://dx.doi.org/)

Astragalus masulehensis, a species of the A. refractus group from the province of Gilan, and A. siahbishehensis, a species of the A. askius group from the province of Mazandaran, are described as new to science and illustrated. Keys and tables of diagnostic features are provided. New records of A. refractus and A. rostratus are given from NW Iran, for the latter being an extension of its known range into Iran.

Introduction

Astragalus with nearly 3000 species is probably the largest genus of flowering plants (Lock & Simpson 1991, Mabberley 1997, Maassoumi 1998, Ranjbar & Karamian 2002). Iran alone shelters more than 850 species, being one of the main centres of diversity of the genus.

In the present contribution we add two new species of *Astragalus* sect. *Incani* from the NW Iranian provinces of Gilan and Mazandaran. This section of *A.* subg. *Cercidothrix* Bunge, which is characterized by perennial growth and the presence of bifurcate trichomes (Bunge 1868-69), comprises nearly 120 species (Rechinger & al. 1969, Yakovlev & al. 1996, Maassoumi 1998) and has its centre of diversity in the Irano-Turanian region (Podlech & Maassoumi 2003, Ranjbar & Karamian 2003). It seems that the section belongs to a monophyletic group of bifurcately hairy *Astragali* including *A.* sect. *Laguropsis* and *A.* sect. *Dissitiflori*, a view that recently received some support from molecular analyses (Kazempour Osaloo & al. 2003). *A.* sect. *Laguropsis* is not sharply separated from *A.* sect. *Incani*. The former differs from the latter mainly by characters such as an inflated calyx, corolla colour, the large number of leaflets and absence of bracteoles.

During several excursions in Iran the species were studied in the field by the first author. Herbarium material was examined from the following herbaria: Wien (W, WU), Herbarium of Bu-Ali Sina University, Herbarium of Ferdousi University of Mashhad, Herbarium of Isfahan University, Herbarium of the Research Center of Natural Resources and Animal Affairs of Mashhad, Isfahan and Kerman.

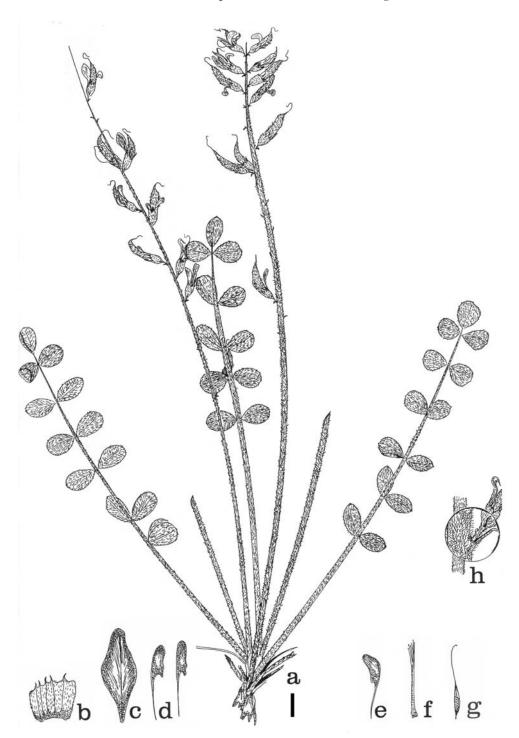


Fig. 1. Astragalus masulehensis – a: habit; b: calyx; c: standard; d: wings; e: keel; f: androecium; g: pistil; h: bract and bracteole. – Scale bar: a = 1 cm, b-h = 0.5 cm; drawn after the type collection. Downloaded From: https://complete.bioone.org/journals/Willdenowia on 07 Jul 2025 Terms of Use: https://complete.bioone.org/terms-of-use

Astragalus masulehensis Ranjbar & Assadi, sp. nov.

Holotype: Iran, Province of Gilan, 52 km from Masuleh to Khalkhal, Shal village, 1200 m, 1.6.2004, *Assadi & Ranjbar 5975* (Bu-Ali Sina University Herbarium; isotypes: TARI, herb. Ranjbar) – Fig. 1.

Differt ab *Astragalo abharenso* Maassoumi & Podlech leguminibus erecto-subpatentibus (nec pendulis), pilis albis nigrisque (nec albis) appressis obtectis, foliolis 6-7- (nec 1-3- raro 5-) jugis, pedunculis 3-6 cm (nec 17-23 cm) longis.

Plants acaulescent, 45 cm tall, densely furnished with appressed, medifixed hairs 0.3-0.8 mm long. Caudex up to 10 mm in diameter, mostly with a pluricipital root crown, branches short, thick, covered with blackish remnants of old stipules and petioles. Stipules 5×3 mm, triangular-acuminate, adnate to the petiole for 2-3 mm. Leaves with lamina 19-21 cm long, densely hairy; petiole 9-13 cm long, like the rachis rather striate, 1-2 mm thick, densely white-hairy; leaflets in 6-7 pairs, obovate to elliptic or orbicular, $10-15 \times 5-10$ mm, obtuse to rounded at the tip, somewhat minutely mucronulate, on both sides densely hairy, often spotted with minute dark reddish dots. Peduncles 17-23 cm long, up to 3 mm thick, terete to angular-sulcate, densely hairy. Racemes densely many-flowered, in fruit mostly strongly elongated, up to 20 cm long. Bracts narrowly triangular, 2-4 × 1 mm, with white hairs, sometimes with a few black hairs intermixed. Pedicels 1.5-3 mm long, flowers erect to spreading. Bracteoles 0.5-0.7 mm long, at the base of calyx. Calyx 9-10 mm long, tubular, slightly gibbous at the base, obliquely cut at the mouth, loosely to rather densely covered with medifixed, appressed, black (0.2-0.4 mm) and white (0.5-0.8 mm long) hairs, teeth subulate, 2-3 mm long. Petals greenish cream; standard 22-23 mm long, limb c. 10 mm wide, elliptic, narrowed into a long tongue-like appendix, rounded at the tip, gradually narrowed into a short claw; wings 16-18 mm long, limbs oblong, $8-10 \times 3$ mm, auricle very short, claw 0.7-0.8 mm long. Ovary with a stipe c, 1 mm long, linear, appressed-hairy, style glabrous. Legumes sessile, erect to spreading, linear, upcurved, 20-25 × 2.5-3 mm, with a straight beak up to 4 mm long, bilocular; valves pale greenish brown, rather densely covered with medifixed, appressed, white (0.5-0.6 mm) and black (0.3-0.4 mm long) hairs.

Astragalus masulehensis is known from a single population in the Gilan province (Fig. 3), growing in the dry steppe on clay in the subalpine zone near the town Masuleh. It is associated with some species of Astragalus such as A. (sect. Dissitiflori) viridis Bunge, A. (sect. Erioceras) triqueter Bornm. & Gauba and A. (sect. Caprini) fabaceus M. Bieb.

Table 1. Diagnostic features of Astragalus masulehensis, A. abharensis and A. refractus.

	A. abharensis	A. masulehensis	A. refractus
Pod	pendulous	erect to nearly spreading	pendulous
Indumentum of pod	loose to rather dense, of appressed white hairs	rather dense, of appressed white and black hairs	loose, of appressed white and black hairs
Bracteole length [mm]	0.4-0.8	0.5-0.7	-
Stipule length [mm]	5-8	c. 5	6-12
Leaflets [pairs]	1-3(-5)	6-7	9-14
Indumentum of leaflets	densely hairy on both surfaces	densely hairy on both surfaces	sparsely to loosely hairy on upper surface only
Peduncle length and diam. [mm]	$30-60 \times 1.5$	$170-230 \times 3$	90-250 × 4
Lamina and petiole length [mm]	60-80 and 40-50	190-210 and 90-130	100-300 and 40-160
Wing and keel length [mm]	c. 21 and c. 17.5	16-18 and c. 13	c. 17 and c. 15

The new species belongs to the *Astragalus refractus* group and is closely related to *A. abharensis* and *A. refractus* with which it shares a similar shape and size of pods and yellowish to greenish cream flowers. The differences are given in Table 1 and in a key to the species of the *A. refractus* group.

Key to the species of the Astragalus refractus group

Astragalus siahbishehensis Rahiminejad & Ranjbar, sp. nov.

Holotype: N Iran, Province of Mazandaran, Siahbisheh to Chalus, 2200 m, 23.5.1978, *Rahiminejad 4523* (Isfahan University Herbarium) – Fig. 2.

Differt ab *Astragalo askio* Bunge foliolis 3-8- (nec 9-14-) jugis, leguminibus erectis vel oblique patentibus (nec pendulis) $30-35 \times 4-5$ mm (nec $12-25 \times 3-3.5$ mm), vexilo 25-27 mm (nec 19-22 mm) longo.

Plant acaulescent, 30-35 cm tall, with symmetrically medifixed appressed hairs 0.5-0.9 mm long. Caudex 10-20 mm in diameter, with few short branches, covered with remnants of old leaves. Stipules triangular to narrowly triangular-acuminate, $6-9 \times 2.5-5$ mm, adnate to the petiole for 2-5 mm, pilose. Leaves 10-25 cm long; petiole 6-10 cm long, like the rachis striate, loosely to rather densely hairy; leaflets in 3-8 pairs, obovate to suborbicular, rounded to rarely obtuse at the tip, mostly minutely mucronulate, sparsely white-hairy on upper surface, loosely hairy on lower surface, both sides loosely spotted with minute purplish dots. Peduncle 15-16 cm long, 2-2.5 mm thick, finely striate, sparsely covered with a few white and, in the upper part, with black hairs. Raceme loosely many-flowered, 10-20 cm long, often longer in fruit. Bracts brownish, linear-acute, 3-4 mm long, sparsely ciliate. Pedicels 1-2 mm long, flowers erect to spreading. Bracteoles whitish, linear, c. 1 mm long, at the base of the calyx. Calyx 9-10 mm long, tubular, obliquely cut at the orifice, loosely and mostly black-hairy, teeth narrowly triangular, acute to acuminate, 1-2 mm long. Corolla yellowish green; standard 25-27 mm long, blade slightly to distinctly upcurved in upper part, 9-10 mm wide, obovate, minutely emarginate and attenuate at the tip, basally gradually narrowed into a short cuneate claw; wings 22-23 mm long, limbs obovatespathulate, round-tipped, 1 × 4 mm, auricle narrow, c. 1.5 mm long, claw 12-13 mm long; keel 19-20 mm long, limbs obliquely obovate, with widely curved lower edge and slightly concave upper edge, acute-tipped, 9 × 4 mm, auricle indistinct, claw 10-11 mm long. Stamen tube truncate at the mouth. Ovary with a stipe 4-5 mm long, glabrous. Legumes spreading-erect, with a linear, 4-5 mm long stipe, straight or slightly curved, 30-37 × 4-5 mm, ventrally carinate, widely and deeply grooved dorsally with a straight beak 3-3.5 mm long, fully bilocular; valves thin, glabrous.

Key to the species of the Astragalus askius group

1.	Pod erect to ascending or spreading
	Pod pendulous
2	Leaflets oboyate to suborbicular: standard and pod > 25 and > 30 mm respectively

A sighthishehens

Willdenowia 35 - 2005 121

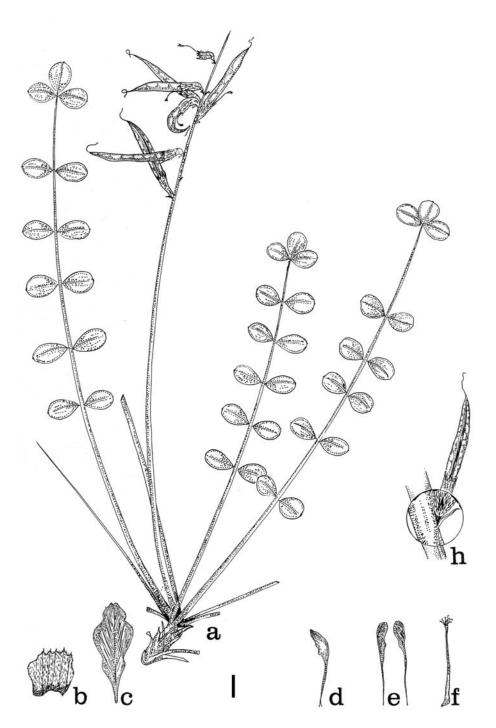


Fig. 2. $Astragalus\ siahbishehensis-$ a: habit; b: calyx; c: standard; d: keel; e: wings; f: androecium; g: pistil; h: bract and bracteole. – Scale bar: a = 1 cm, b-h = 0.5 cm; after the type collection. Downloaded From: https://complete.bioone.org/journals/Willdenowia on 07 Jul 2025 Terms of Use: https://complete.bioone.org/terms-of-use

Table 2. Diagnostic features of <i>Astragalus siahbishehensis</i> and related species.								
	A. siahbishehensis	A. askius	A. subglaberrimus	A. thionanthus	A. lacus-valashti			
Shape of leaflets	obovate to sub- orbicular	narrowly to ovately elliptic	narrowly ellip- tic to obovate	linear-elliptic	elliptic to obovate			
Pod	erect to spreading	pendulous	pendulous	pendulous	erect to ascending			
Stipe of pod [length mm]	4-5	3.7	4-9	10-13	sessile			
Pod [length mm]	30-35	12-25	15-20	20-30	12-20			
Pod [width mm]	4-5	3-3.5	2-2.5	2.5-3	5-8			
Number of leaflets	3-8 pairs	9-14 pairs	6-9 pairs	8-10 pairs	7-9 pairs			
Keel [length mm]	19-20	15-16	c. 14	c. 15	c. 17			
Wings [length mm]	22-23	17-19	c. 15	c. 17	18-19			
Standard [length mm]	25-27	19-22	c. 18	c. 18	22-23			

Table 2. Diagnostic features of Astragalus sighbishehensis and related species.

Distribution. – The new species occurs in the province of Mazandaran (Fig. 3) and is known only from a single locality, where it grows in grass-covered forest openings in Siahbisheh Mt.

Further specimens seen. – Iran: Province of Mazandaran: Chalus valley, below Siahbisheh, 2000 m, 24.5.1974, Wendelbo & Shirdelpur 11697 (TARI, W); Chalus road, near Siahbisheh, 2000 m, 27.6.2005, Ranjbar 7001 (BASUH).

Relationships. – It belongs to the species group with a greenish cream corolla, stipitate pods, glabrous habit and many leaflets. It is compared with some species from this group, which include A. askius Bunge, A. subglaberrimus Podlech & Maassoumi and A. thionanthus Bornm. in Table 2 and in the identification key.

New records

Astragalus refractus C. A. Mey., Verz. Pfl. Cauc.: 144. 1831. – Lectotype (Podlech & Sytin 1996): [Azerbaijan], Talisch pr. Suwant, C. A. Meyer (LE).

The species belongs to the group with a greenish cream corolla, hairy habit and many leaflets. One of the conspicuous features of *A. refractus* is its pendulous pod and ebracteolate pedicel. It is one of the most widespread species of *A.* sect. *Incani* and was first reported for Iran by Massoumi (1998).

Willdenowia 35 – 2005

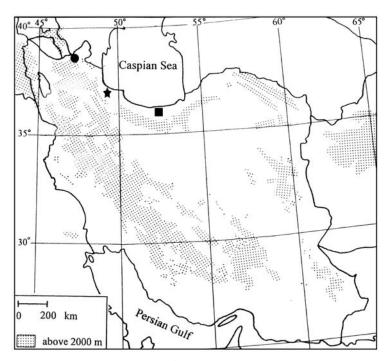


Fig. 3. Distribution of Astragalus masulehensis (★), A. siahbishehensis (■) and A. rostratus (●) in Iran.

The following records (specimens in the Herbarium of the Bu-Ali Sina University) supplement its known distribution in Iran.

ARDABIL: Khalkhal to Asalam, 1700 m, 10.6.2003, *Ranjbar & al. 5105*; 27 km after Masuleh, 1900 m, 1.6.2004, *Assadi & Ranjbar 5963*; 36 km after Masuleh to Khalkhal, 1950 m, 1.6.2004, *Assadi & Ranjbar 5965*; Khalkhal to Ardabil, 14 km after Heir village 2200 m, 2.6.2004, *Assadi & Ranjbar 6004*.

Astragalus rostratus C. A. Mey., Verz. Pfl. Cauc.: 144. 1831. – Lectotype (Podlech & Sytin 1996): [Azerbaijan], Talisch, prope Suwant, 20.6.1830, *C. A. Meyer* (LE: photo W; iso: G-BOIS: photo MSB, LE)

The species has not been reported hitherto for Iran. Its occurrence (Fig. 3) is substantiated by the following specimens in the Bu-Ali Sina University Herbarium.

IRAN: AZARBAIJAN: Ahar toward Kalibar, 35 km before Kalibar, 1700 m, 14.7.2003, *Rahiminejad & Ranjbar 5522;* 38 km to Kharvanaq, 1500 m, 4.6.2004, 1500 m, *Assadi & Ranjbar 6043;* 80 km from Ahar to Kharvanaq, toward Siyah-rud, 1550 m, 4.6.2004, *Assadi & Ranjbar 6038;* after Salavatabad toward Hurand, Dash-bolagh, village, 1450 m, 3.6.2004, 1450 m, *Assadi & Ranjbar 6019.*

Acknowledgements

We would like to thank Dr E. Vitek, Dr B. Wallnöfer and Dr W. Till for their great help during a visit of the first author to the herbaria W and WU in Vienna, and the Directors of the herbaria of Ferdousi University of Mashhad and of the Research Center of Natural Resources and Animal Affairs of Mashhad, Isfahan and Kerman for making the herbarium facilities available for our study, including the processing and loan of specimens.

References

- Bunge, A. 1868-69: Generis *Astragali* species *Gerontogeae*. Mem. Acad. Imp. Sci. St. Petersburg, ser. 7, **11**: 1-140, **15**: 1-254.
- Kazempour Osaloo, S., Maassoumi, A. A. & Murakami, N. 2003: Molecular systematics of the genus *Astragalus* L. (*Fabaceae*). Phylogenetic analyses of nuclear ribosomal DNA internal transcribed spacers and chloroplast gene *ndh*F sequences. Pl. Syst. Evol. **242:** 1-32. [CrossRef]
- Lock, J. M. & Simpson, K. 1991: Legumes of West Asia. Kew.
- Maassoumi, A. A. 1998: Astragalus in the Old World. A checklist. Tehran.
- Mabberley, D. J. 1997: The plant book. A portable dictionary of the vascular plants, ed. 2. Cambridge.
- Podlech, D. & Maassoumi, A. A. 2003: New species of *Astragalus L. (Fabaceae)* from Iran, mainly of sects. *Incani* and *Malacothrix*. Feddes Repert. **114:** 320-349. [CrossRef]
- Ranjbar, M. & Karamian, R. 2002: *Astragalus* sect. *Astragalus* (*Fabaceae*) in Iran, complementary notes with a key to the species. Nordic J. Bot. **22:** 177-181.
- & 2003: Some remarks on the genus *Astragalus* sect. *Incani* DC. in Iran. Bot. J. Linn. Soc. **143**: 443-447. [CrossRef]
- Rechinger, K. H., Dulfer, H. & Patzak, A. 1969: Širjaevii fragmenta astragologica XVIII. Astragalus sect. Proselius. Sitzungsber. Öster. Akad. Wiss., Math.-Naturwiss. Kl., Abt. I, 177: 89-132.
- Yakovlev, G. P., Sytin, A. K. & Roskov, J. R. 1996: Legumes of Northern Eurasia, a check-list. Kew.

Addresses of the authors:

Massoud Ranjbar, Department of Biology, Herbarium Division, University of Bu-Ali Sina, P.O. Box 65175/4111, Hamadan, Iran; e-mail: ranjbar@basu.ac.ir

Mohammd Reza Rahiminejad, Department of Biology, Faculty of Sciences, Isfahan University Isfahan, Iran.

Mostafa Assadi, Research Institute of Forest and Rangelands, Tehran.