

Two differentially expressed ommochrome-binding protein-like genes (obp1 and obp2) in larval fat body of the European corn borer, Ostrinia nubilalis

Authors: Coates, Brad S., Hellmich, Richard L., and Lewis, Leslie C.

Source: Journal of Insect Science, 5(19): 1-12

Published By: Entomological Society of America

URL: https://doi.org/10.1673/031.005.1901

The BioOne Digital Library (https://bioone.org/) provides worldwide distribution for more than 580 journals and eBooks from BioOne's community of over 150 nonprofit societies, research institutions, and university presses in the biological, ecological, and environmental sciences. The BioOne Digital Library encompasses the flagship aggregation BioOne Complete (https://bioone.org/subscribe), the BioOne Complete Archive (https://bioone.org/archive), and the BioOne eBooks program offerings ESA eBook Collection (https://bioone.org/esa-ebooks) and CSIRO Publishing BioSelect Collection (https://bioone.org/esa-ebooks) and CSIRO Publishing BioSelect Collection (https://bioone.org/csiro-ebooks).

Your use of this PDF, the BioOne Digital Library, and all posted and associated content indicates your acceptance of BioOne's Terms of Use, available at www.bioone.org/terms-of-use.

Usage of BioOne Digital Library content is strictly limited to personal, educational, and non-commmercial use. Commercial inquiries or rights and permissions requests should be directed to the individual publisher as copyright holder.

BioOne is an innovative nonprofit that sees sustainable scholarly publishing as an inherently collaborative enterprise connecting authors, nonprofit publishers, academic institutions, research libraries, and research funders in the common goal of maximizing access to critical research.

Coates BS, Hellmich RL, Lewis LC. 2005. Two differentially expressed ommochrome-binding protein-like genes (*obp*1 and *obp*2) in larval fat body of the European corn borer, *Ostrinia nubilalis*. 12pp. *Journal of Insect Science*, 5:19, Available online: <u>insectscience.org/5.19</u>

Journal of Insect Science

insectscience.org

Two differentially expressed ommochrome-binding protein-like genes (obp1 and obp2) in larval fat body of the European corn borer, Ostrinia nubilalis

Brad S. Coates 123, Richard L. Hellmich 13 and Leslie C. Lewis 13

¹ USDA-ARS, Corn Insect and Crop Genetics Research Unit, Genetics Laboratory, Iowa State University, Ames, Iowa 50011.

² Interdepartmental Genetics Program, Iowa State University, Ames, IA, 50011.

³ Department of Entomology, Iowa State University, Ames, IA, 50011

coates@iastate.edu

Received 18 January 2005, Accepted 7 March 2005, Published 3 August 2005

Abstract

Ommochrome-binding proteins function in coloration and detoxification pathways by transporting tryptophan metabolites, and increase in hemolymph concentration prior to diapause. Two ommochrome-binding protein genes from the European corn borer *Ostrinia nubilalis* (Hübner) (On*obp*1 and On*obp*2; GenBank accession nos. AY819651 to AY819655 and AY862870) were isolated. Relatedness to OBP-encoding genes was suggested by peptide similarity, phylogenetic reconstruction, and expression data. 21 single nucleotide polymorphisms between *obp*1 and 23 polymorphisms between *obp*2 alleles were identified, and resultant genomic markers were inherited in a Mendelian fashion. RT-PCR showed fat body specific On*obp*1 and On*obp*2 transcription. The On*obp*1 transcript was RT-PCR amplified from fat body of 5th instars, whereas On*obp*2 was expressed in fat body of 4th and 5th instars, and peaked in 5th instar wandering and 1 week old diapausing larvae. Expression suggests gene duplicates are maintained by change in temporal expression. The significance of On*obp*1 and 2 gene products to *O. nubilalis* diapause physiology requires additional investigation.

Keywords: Ostrinia nubilalis, diapause induction, transcriptional variation

Abbreviation:

DAP diapause-associated polypeptide OBP ommochrome binding protein

On*obp*1 Ostrinia nubilalis ommochrome binding protein 1 On*obp*2 Ostrinia nubilalis ommochrome binding protein 2

Introduction

Ommochromes (ommatin and ommin) are tryptophan derivatives (Kayser 1985) biosynthesized from kynurenine and 3-hydroxykynurenine, and noticed as yellows, red, brown, and black pigments (Oxford and Gillespie 1998). These pigments are localized in eye and cuticle, and excreted into the gut lumen as part of a detoxification pathway (Linzen 1974). Insects lack analogous vertebrate glutarate (Linzen 1974) and nicotinic acid pathways (Kayser 1985), and thus rely on conversion of tryptophan to ommochromes for removal. Ommochrome binding proteins (OBPs) transport these pigments in Lepidoptera through the hemolymph within a general detoxification pathway (Martel and Law 1991; 1992). OBPs are 31 kDa glycoproteins that were characterized from *Manduca sexta* (Martel and Law 1991; Yepiz-Plascencia *et al.* 1993), and *Antheraea yamamai* (Saito *et al.* 1998). OBP level in the hemolymph increase significantly during late instars (Martel and

Law 1992) and may serve as a marker of lepidopteran diapause induction. Larval diapause associated polypeptides (DAPs) also show increased hemolymph levels during late instars and function in nutritive storage (Palli *et al.* 1993).

The European corn borer, *Ostrinia nubilalis* (Hübner), is a crop pest in its larval stage. Voltinism ecotypes of *O. nubilalis* (uni, bi-, and multivoltine) show differing larval response to photoperiod and temperature for induction of diapause (Showers 1993; Mason *et al.* 1996). Additionally, phenotypic differences in number of degree-days required post-diapause prior to pupation were observed between voltine ecotypes (Showers 1979), and showed paternal inheritance (Showers *et al.* 1972; Reed *et al.* 1981; Showers 1981). Juvenile hormone may play a major role in control of ecdysis, diapause maintenance, and metamorphosis (Yin and GM Chippendale 1976), and suppression of 20-hydroxyecdysone is crucial in delay of molting during diapause (Denlinger 1985). The diapause state also is characterized by brain inactivity, and non-response of the

prothoracic glands to activation by the prothoracicotropic hormone (Richard and Saunders 1986; Gelman *et al.* 1992). Larval diapause induction is marked by physiological changes in hemolymph composition (Chippendale and Beck 1967).

Harsh winter conditions are natural barriers to pest species range expansion. The ability of a species or ecotype to enter and maintain diapause may dictate survival in geographic ranges by delaying reproductive cycles until more favorable climatic conditions occur. North-south clines are observed with univoltine O. nubilalis ecotypes restricted to northern ranges (Showers 1979; Showers 1993). The univoltine O. nubilalis ecotype may have selective advantages in northern climates where short growing seasons favor single generations (Showers 1993). An extended time is required for univoltine larvae to break diapause compared to bivoltine counterparts (Calvin and Song 1994; Hoard and Weiss 1995), suggesting genes or environment influence voltinism traits. Physiological changes associated with O. nubilalis larval diapause induction are manifested in the hemolymph (Chippendale and Beck 1967). We focused on characterization of ommochrome binding proteins from O. nubilalis as molecular markers of diapause, and to better understand genes expressed at the onset of the diapause state. Genetic markers developed herein also can be integrated into a molecular linkage map of the O. nubilalis genome.

Materials and Methods

Ostrinia nubilalis samples and extraction protocols

Fat body, midgut, head, and whole body samples were collected from 5^{th} instar *O. nubilalis* larvae. Additionally, fat body tissue was removed from 4^{th} and 5^{th} *O. nubilalis* larvae, and from larvae exposed to diapause conditions for one week (Beck 1982). All *O. nubilalis* were bivoltine Z-pheromone strain individuals from the USDA-ARS, Corn Insects and Crop Genetics Research Unit lab colony in Ames, Iowa. Dissected tissue samples were flash frozen in liquid nitrogen, ground to powder, and RNA extracted with RNeasy extraction kits (Qiagen, www.qiagen.com) according to manufacturer instructions. All DNA extractions used adult thoracic tissue and were performed as described by Coates and Hellmich (2003). Extracts were quantified by absorption at 260 nm (A^{260}), diluted to 50 ng/ μ l, and stored at -20° C.

PCR primer design, DNA amplification, and sequencing

Forward (DAP1-F: 5'-TTA GCG AGT GCT GCC TTG GT-3') and reverse PCR primers (DAP1-R: 5'-GTC AGG CGC ATC ACA CTG TT-3') were designed from an *O. furnacalis* diapause-associated protein gene sequence (GenBank accession no. AF169311) using Primer3 (Rozen and Skaletsky 1998). Primers spanned the coding sequence from amino acid positions 10 through 269 of the 291 amino acid long *O. furnacalis* gene. The homologous *O. nubilalis* gene region was PCR amplified using 5 pmol of each primer in 2.5 mM MgCl₂, 50 μM dNTPs, 100 ng of DNA template, and 0.9 U *Taq* DNA polymerase (Promega, www.promega.com) in a 12.5 μl reaction. PTC-100 thermocycler conditions used 95° C for 2.5 m, followed by 40 cycles of 95° C for 30 s, 58° C for 30 s, and 72° C for 1 m. Amplification was confirmed and fragment size estimated by electrophoresis of 6 μl PCR product on a 10 cm 1.5 % agarose 1X tris-borate EDTA (1X TBE) gel containing 0.5 μg/ml

ethidium bromide. PCR product was ligated using the pGEM-T Easy Cloning system (Promega) by overnight incubation at 4° C, and was used to transform 80 µl E. coli SURE (Stratagene, www.stratagene.com). Cloned inserts were DNA sequenced in 10 **DTCS** Quickstart reactions (Beckman-Coulter, www.beckman.com) using 1.6 pmol T7 primer according to manufacturer instructions. Sequence reaction products were purified by ethanol precipitation, suspended in 40 µl deionized formamide, and separated on a CEQ 8000 Genetic Analysis System (Beckman-Coulter) with method LFR-1 (denature: 90° C for 120 sec; inject: 2.0 kV for 15 sec; and separated: 4.2 kV for 85 min in a 50° C capillary). Sequence data was used to design transcript-specific reverse primers. Electropherogram output from duplicate runs was inspected visually for sequencing errors on the CEQ8000 Genetic Analysis Software.

Gene homology and orthology

The Ostrinia furnacalis diapause-associated protein sequence (DAP; GenBank accession no. AF169311; positions 246 to 762) was aligned with homologous regions from three O. nubilalis obp1 and 2 obp2 alleles, and M. sexta OBP gene sequence (GenBank accession no. L00975; positions 59 to 575). A 350 nt Onobp2 allele fragment (Onobp2-B4) that spanned O. furnacalis DAP positions 487 to 836 was omitted from the alignment. Additionally, expressed sequence tag sequences from Bombyx mori 5th instar fat body (fbVm022; male; strain p50) and ovary (ovS318H0, and ovS10G0) were include in the alignment. The consensus alignment was generated using AlignX software (Informax; gap penalty = 10), and a shared 516-nucleotide region of the alignment was used to construct a parsimony-based phylogeny using programs from the PHYLIP package (Felsenstein 1989). Bombyx mori ovarian expressed sequence tag ovS10G0 was used as the outgroup. One thousand bootstrap resampling steps were produced by the SeqBoot program, parsimony trees were generated using DNAPars, a strict consensus tree was estimated from all possible phylogenies with CONSENSE, and was viewed using TreeView (Page 1996).

Expression analysis

Total RNA extracted from fat body, midgut, head, and whole larvae from 5th instar larvae, and fat body from 4th and 5th, 5th instar wandering, and 1 week old diapausing O. nubilalis larvae was subjected to reverse transcriptase (RT)-PCR analysis. Individual RT-PCR first strand cDNA synthesis reactions used 250 ng total RNA template, 10 pmol of primer DAP1-R or β-actin-R (5'-GAC AAC GGC TCC GGT ATG T-3'; controls only), 2.5 U Tth polymerase (Promega), $100 \,\mu\text{M}$ dNTPs, $2.5 \,\text{mM}$ MnCl₂, and $2.0 \,\mu\text{l}$ of 10X *Tth* reverse transcriptase buffer (Promega) in a 10 µl reaction volume. A PTC-100 thermocycler (MJ Research, www.mjr.com) performed a primer extension cycle of 85° C for 1 m, 56° C for 1 m, and 72° C for 20 m. A 4.0 µl aliquot of 1st strand cDNA synthesis product was mixed with 1.6 µl chelate buffer (Promega), 10 pmol of primer OnOBP1-F, OnOBP2-F, or β-actin-F (5'-CCT TCG TAG ATA GGG ACG GT-3'; controls only), MgCl, concentration adjusted 2.0 mM in a 20 µl final volume. RT-PCR reactions were carried out on a PTC-100 thermocycler (MJ Research) using 40 cycles of 95° C for 30 s, 56° C for 30 s, and 72° C for 1 m. RT-PCR products (20 µl) were separated on a 10 cm 1.0 % agarose 1X tris-borate EDTA gel containing $0.5 \,\mu\text{g/ml}$ ethidium bromide, and digital images taken under UV illumination on a BioRad ChemiDoc System (BioRad, www.bio-rad.com).

Ostrinia nubilalis ommochrome binding protein (OBP) polymorphism
Two putative O. nubilalis ommochrome binding protein
genes, called Onobp1 and Onobp2, were co-amplified using primers
DAP1-F and DAP1-R. Gene specific forward PCR primers
OnOBP1-F (5′-GGG AGC GTG CTR AAG ACC AT-3′) and
OnOBP2-F (5′-GGG ACT GTG CTG ATG AAG A-3′) were designed
using Primer3 (Rozen and Skaletsky 1998) that could be used in
combination with DAP1-R. The two PCR products were amplified
separately, but with the same conditions (4 pmol of each primer,
2.5 mM MgCl₂, 50 μM dNTPs, 100 ng of DNA template, and 0.9 U
Taq DNA polymerase (Promega) in a 10.0 μl reaction). PTC-100
thermocycler conditions used 95° C for 2.5 m, followed by 40
cycles of 95° C for 30 s, 58° C for 30 s, and 72° C for 1 m.

Polymorphic restriction endonuclease cleavage sites were identified in Onobp1 and Onobp2 gene fragment alignments, and used to screen pedigrees and genotype light trap samples. The Onobp1 fragment was digested with Hinf1 or Tsp509I, and the Onobp2 fragment was digested with HaeIII, MseI or TaqI. All endonucleases were purchased from New England BioLabs except TaqI (Promega). PCR-RFLP reactions included 6.0 µl of appropriate PCR product, 2.5 µl 10x Buffer, 0.1 mg/µl BSA, and 0.25 U of enzyme in 25 µl. Reactions were incubated at 37° C or 60° C (Tsp509I and TaqI) for 14 h. Entire PCR-RFLP reaction volumes were loaded onto 10 cm 2.0 % 1X TBE agarose gels that contained 0.5 µg/ml ethidium bromide. Samples were separated at 100 V for 1.5 h, and images captured under UV illumination on a ChemiDoc System (BioRad).

Mendelian inheritance of Onobp1 and Onobp2

Mendelian inheritance of Onobp1 and 2 was evaluated by allele segregation in pedigrees. Two paired matings of *O. nubilalis* adults from the USDA-ARS, CICGRU laboratory colony were used to establish F_1 families. The F_1 progeny were sib-mated (inbred) to produce F_2 larvae. F_2 larvae were reared on a semi-meridic diet (Guthrie 1987), DNA extracted from adults according to Coates and Hellmich (2003), and samples stored at -20° C prior to use. Onobp1 and Onobp2 loci were screened by PCR-RFLP as described previously, and chi-square tests used to measure goodness-of-fit between observed allelic distributions in the F_2 generation and expectation Mendelian ratios.

Results and Discussion

Gene characterization and amplification

Two highly similar ommochrome-binding protein-like (*obp*) genes were characterized from the *O. nubilalis* genome. Both sequences were isolated from *O. nubilalis* by PCR, named On*obp*1 and On*obp*2, and the data were submitted under GenBank accession nos. AY819651 to AY819655. GenBank accession nos. AY819652 are partial On*obp*1, and AY819653 to AY819655 and AY862870 are partial On*obp*2 genes that lack N- and C-terminal peptide coding regions. Both *O. nubilalis* genes are transcribed in fat body tissue only, show derived structural characteristics similar

to the *M. sexta* OBP, and likely encode glycoprotein products excreted into hemolymph. Structural identification of *Ostrinia* sequences as OBP encoding genes was based on peptide identity to the *M. sexta* OBP, similarity of the signal peptide, N-glycosylation, a conserved glycosyl hydrolase family 10 active site, and SwissProt classification of an *O. furnicalis* homolog within peptide Family PD125063 with the *M. sexta* OBP.

A PCR product amplified from O. nubilalis genomic DNA using primers DAP1-F and DAP1-R contained a heterogeneous mix of two approximately 775 bp products. The O. nubilalis sequences were gene fragments that omitted 9 and 22 codons from N- and Cterminal peptide regions, respectively. The O. nubilalis nucleotide sequences were 90-98% similar to an O. furnacalis diapauseassociated peptide coding sequence (DAP; GenBank accession no. AF169311; Fig. 1; BLAST score \geq 233 and E-score \geq 6 \times 10⁻³⁰). All O. nubilalis obp1 and 2 genes contained > 90% of the CDS length and shared $\geq 80\%$ identity at the peptide-level compared to O. furnacalis. The unpublished O. furnacalis GenBank accession AF169311 was therefore used to establish similarity to known genes. The 291 amino acid O. furnacalis DAP1 peptide showed similarity (35 %) and identity (54 %) to a 274 residue (31 kDa) *M. sexta* ommochrome binding protein encoding gene (obp; Martel and Law 1991; Yepiz-Plascencia et al. 1993; GenBank accession no. L00975; BLASTp score = 134, E-value 10⁻³⁰). A BLASTp search of using the M. sexta peptide P31420 identified our released O. nubilalis *obp*1 and 2 sequences (E-values 4×10^{-14} to E-value 3×10^{-36} ; identities 34 to 38%; similarities 53 to 58%). Identities as low as 25% were present between putative chymotrypsin-like proteases from the Hessian fly (Mayetiola destructor; Zhu 2005) even though genes were derived from a single ancestor via gene duplication (Neurath et al. 1967). The peptide similarity of 46% was used to identify a 269-residue B. mori peptide fragment derived from fat body expressed sequence tag fbVm0227 as an ommochrome binding protein (SilkBase, Bombyx Genome Database Working Group; Toru Shimada, Kazuei Mita, and co-workers unpublished). This suggests relative homology between Ostrinia and M. sexta genes is sufficient to classify the former as ommochrome-binding protein-related genes.

The derived amino acid sequence from O. furnacalis DAP GenBank accession no. AF169311 had a predicted molecular weight \approx 32.6 kDa and isoelectric point (pI) of 4.89 (compute pI/MW program; Bjellqvist et al. 1993) that was near 31 kDa and pI of 5.89 for M. sexta OBP (Martel and Law 1991). The O. furnacalis peptide was predicted to have extracellular localization with 66.7% assurance (PSORTII program; Paul Horton unpublished; www.psort.org). Additionally, the O. furnacalis peptide may have an 18 amino acid signal peptide (residues 1 to 18) predicted by PSORTII program using methods described by von Heijne (1986), which is the exact length of the signal peptide from *M. sexta*. Although the two signal sequences appear to share little sequence identity, O. furnacalis and M. sexta OBP signal peptides were respectively composed of 12/18 and 11/18 residues with aliphatic side chains. Furthermore, the program SignalP 3.0 (www.cbs.dtu.dk/services/SignalP/) used a hidden Markov models to predict presence of a peptide cleavage site following a VSS residue sequence of the O. furnicalis OBP peptide (probability 0.998). The partial O. nubilalis obp1 and obp2 sequences contained 50% of the entire signal sequence length and

is the location of forward PCR primer (DAP1-F), showing the O. $nubilalis\ obp1$ and obp2 genes likely also encode a similar signal sequence. These properties suggest cell membrane transport out of the fat body, and proteins that are soluble in lepidopteran hemolymph (pH \cong 7.0; see expression data below).

The derived peptide sequences from *O. furnacalis* or *O. nubilalis* gene fragments did not show similarity to *Choristoneura fumiferana* (Lepidoptera: Tortricidae) DAP1 (753 amino acids; 74 kDa) or DAP2 (749 amino acids; 72 kDa; Palli *et al.* 1998), indicating they constitute a different class of hemolymph proteins. Therefore, we propose that the *O. furnacalis* DAP gene and homologous *O. nubilalis* genomic regions may encode ommochrome-binding proteins (OBPs).

A PredictProtein search of the ProSite database indicated the presence of two N-glycosylation sites, NITE and NKTK, from both O. furnacalis and O. nubilalis obp genes (Rost 1996; Fig. 1). A mannose attachment was found on the M. sexta OBP (Martel and Law 1991), and a single corresponding N-glycosylation site found by Yepiz-Plascencia et al. (1993). These predictions indicate the putative Ostrinia obp1 and obp2 gene products are also glycosylated. Additionally, a ProDom search (http://protein.toulouse.inra.fr/ prodom/current/html/home.php) co-classified the *Ostrinia* and *M*. sexta OBPs within peptide Family PD125063 (Zdobnov and Apweiler 2001). All members of this protein family share a conserved glycosyl hydrolase family 10 active site that is present in O. furnacalis OBP residues 96 to 106 and O. nubilalis homologs (Fig. 1). Glycosyl hydrolases degrade cellulose and xylans, but the presence of this activity has not been previously described for OBPs. The function of this active site is unknown and it may be falsely identified by the Protein database. Nevertheless, the conserved domain provides evidence of co-ancestry between OBP encoding genes. Phylogenetic and expression level evidence for O. nubilalis obp1 and obp2 ommochrome binding protein classification also is shown (see below).

Gene homology and orthology

Phylogenetic methods can predict relationships and genealogical history among genes or alleles, and was used to explore common ancestry between lepidopteran obp genes. The parsimonybased phylogeny incorporated an alignment of 516 nucleotides shared by O. furnacalis DAP (OBP1) coding sequence (GenBank accession no. AF169311), M. sexta (Yepiz-Plascencia et al. 1993; GenBank accession no. L00975), O. nubilalis obp1 and obp2 allele fragments (Fig. 1), and *B. mori* expressed sequence tags fbVm022, ovS318H0, and ovS10G0. The resultant phylogeny showed that Ostrinia obp genes are nested within a clade with the M. sexta gene, indicating derivation from a single ancestral gene and common ancestry of contemporary genes. The tree also indicted \geq 950 of 1000 bootstrap pseudoreplicates supported presence of a node between O. nubilalis obp1 and 2 alleles (Fig. 2). Lower interspecific compared to intraspecific similarity between Onobp1 and Onobp2 sequences and the phylogeny (Fig. 2) suggested duplication of Onobp1 and Onobp2 from a common ancestral gene. Gene duplications are maintained by gain of function or division of function (Force et al. 1999; Lynch and Force 2000), otherwise gene duplicates may accumulate mutations ("decay") resulting in reduced or lost function and pseudogene formation.

Expression analysis


Semi-quantitative RT-PCR showed that transcription of Onobp1 and Onobp2 is differentially regulated in O. nubilalis fat body, and duplicate genes may be maintained in the genome due to their having different functions. The ommochrome-binding protein gene expressed in fat body of 5th instar M. sexta larvae (Yepiz-Plascencia et al. 1993) corresponded to a peptide that increased in concentration in hemolymph during late instars (Martel and Law 1991; 1992). An OBP protein was also purified from 5th instar A. yamamai hemolymph (Saito et al. 1998). Two co-expressed obplike genes have not previously been described in Lepidoptera, except for the evidence presented here for larval O. nubilalis fat body. The tissue specificity of O. nubilalis obp1 and obp2 provides further evidence for correct classification of these genes as coding for ommochrome-binding proteins.

Expression patterns of two highly similar O. nubilalis genes (Onobp1) and Onobp2) were characterized by locus-specific RT-PCR. Results indicated Onobp1 and 2 transcripts are present in total RNA preparations from whole larvae and dissected fat body tissue, but not in midgut or head tissues of 5^{th} instar larvae (Fig. 3 A). Lack of obp1 and obp2 RT-PCR products suggests transcripts are not present or below the level of sensitivity in head and midgut tissues. Amplification of β -actin (b-actin) from total RNA obtained from each tissue indicated template integrity differences were not present between samples. Fat body expression of Onobp1 and Onobp2 transcripts was expected due to data from M. sexta (Yepiz-Plascencia et al. 1993) and further suggests correct classification as OBP-encoding genes.

The *O. nubilalis obp*1 gene has larval growth stage-specific expression. On*obp*1 transcript was detected by RT-RCR in total RNA from fat body of 5th instar larvae, whereas the transcript was not detected from 4th instar, 5th instar wandering, or 1 week old diapausing larval fat body using identical methods (Fig. 3 B). Similar larval instar-specific transcription was observed for a *M. sexta obp* but in 5th instar wandering larvae (Yepiz-Plascencia *et al.* 1993). Also, an *A. yamamai obp* peptide product was identified in 5th instar hemolymph (Saito *et al.* 1998). Data collected from *O. nubilalis*, *M. sexta*, and *A. yamamai* suggest an orthologous *obp* gene may be expressed in 5th and late 5th instar Lepidoptera.

In contrast to obp1, transcription of the O. nubilalis obp2 gene is not restricted to a particular developmental stage. The Onobp2 transcript was amplified in fat body total RNA samples by RT-PCR from all larval growth stages tested, suggesting constitutive fat body expression (Fig. 3 B). The *obp*2 transcript level in the fat body may vary between larval stages. It increased as larvae moved from 4th instar to 5th instar wandering larvae, and remained high among 1 week old diapausing larvae. Assuming primers (DAP1-R, OBP1-F and OBP2-F) anneal with equal efficiency, the level of Onobp2 transcription appears greater than Onobp1. Higher overall OBP2 expression may result, although eukaryotic transcriptional and translational efficiency are not always correlated. Transcription of Onobp2 across larval stages differed from the stage-specific expression of Onobp1 (Fig. 3 B) and M. sexta obp transcripts (Yepiz-Plascencia et al. 1993). Differential expression of Onobp1 and 2 among larval stages might suggest O. nubilalis paralogs might differ in developmental stage-specific enhancer elements (Ayer and Benyajati 1992).

signal sequence is double underlined, a conserved glycosyl hydrolases family 10 active site is enclosed in a box, and an N-glycosylation site overwritten with an asterisk (*). Polymorphic sites are AY819655) alignments with O. furnacalis gene DAP (GenBank accession AF169311). The 350 nt sequence Onobp2-B4 (GenBank accession AY862870) is from pedigree 10b male parent. A partial highlighted. Primer binding regions are underlined by arrows indicating directions, restriction endonuclease sites underlined, and location of gene specific primer double underlined Figure 1. Ostrinia nubitalis ommochrome binding protein gene 1 (Onobp1; GenBank accession nos. AY819651 and AY819652) and 2 (Onobp2; GenBank accession nos. AY819653, AY819654, and



```
348
                                                                                                                                                                       342
                                                                                                                                                                                                                                                                                                                                                                                                                                                   281
                                                                                  351
                                                                                                             351
                                                                                                                                                                                                                                                                                                                                                                                                                                                                            281
                                                                                                                                                                                                                                                                                                                                         187
                                                                                                                                                                                                                                                                                                                                                                                                                                                                                                                                                                                                                                                                      TCTGCTTACGTTAACTTAAAAGACGGCACTTCAGGCACCATCCCCGGCGTACACAATGGCTTCGCCAACG
                                                                                                                                                                                                                                                                                                                                                                                                                                                                                                                                                                                                                                                                                                                         TCTGCTTACGTTAACTTAAAA<mark>A</mark>ACGGCACTTCAGG<mark>A</mark>ACCATCCC<mark>A</mark>GGCGT<mark>G</mark>CACAATGGCTTCGCCAACG
                                                                                                                                                                                                                                                                                                                                                                                                                                                                                                                                                                                                                                                                                                                                                                                                                                       TGTGCTTACGTTAACTTAAAAAAC<mark>A</mark>GCACTTC<mark>A</mark>GGCACCATCCCCGACGTTCAAAAATGGCTTCGCCACCG
                                                                                     CAAAACA|GCCACAAACTTGAACATCACGGAAAGCAACAT<mark>C</mark>
                                                                                                                                                                  CAAAA<mark>C</mark>AGCCACAAACTTGAACATCACGAA<mark>T</mark>AGCAACATC
                                                                                                                                                                                                                                                                                                                                     CTTACGACACCCAACAAAAAATTGTTTACATCGGTGGCGACACAGGTGTCCACAAATTCGATTACCGTAC
                                                                                                                                                                                                                                                                                                                                                                                           CTTACAC<mark>A</mark>ACCCAACAAAAATTGTTTACATCGGTGGCGACACAGGTGTCCACAAATTCGATTACCGTAC
                                                                                                                                                                                                                                                                                                                                                                                                                         CTTACGA<mark>C</mark>ACCCAACAAAAAATTGTTTACATCGGTGGCGACACAGGTGTCCACAAATTCGATTACCGTAC
                                                                                                                                                                                                                                                                                                                                                                                                                                                   CTTACGACACCCAACAAAAAATTGTTTACATCGGTGGCGACACAGGTGTCCACAAATTCGATTACCGTAC
                                                                                                                                                                                                                                                                                                                                                                                                                                                                                                                           CTTACGACACCGAAGAAAAATCGTATATATCGGTGGCGACACAGGAGTCCACCAATTCGATTACCGTTC
                                                                                                                                                                                                                                                                                                                                                                                                                                                                                                                                                             CTTACGACACCGAAGAAAAAATCGTATATATCGGTGGCGACACAGGAGTCCACCAATTCGATTACCGTTC
                                                                                                                                                                                                                                                                                                                                                                                                                                                                                                                                                                                                                                                                                                                                                       TCTGCTTACGTTAACTTAAAA<mark>G</mark>ACGGCACTTCAGG<mark>C</mark>ACCATCCC<mark>C</mark>GGCGT<mark>C</mark>CACAATGGCTTCGCCAACG
                                                                                                                                                                                                                                                                                                                                                                                                                                                                                                                                                                                                                                                                                                                                                                                TCTGCTTACGTTAACTTAAAA<mark>G</mark>ACGGCACTTCAGG<mark>A</mark>ACCATCCC<mark>A</mark>GGCGT<mark>G</mark>CACAATGGCTTCGCCAACG
                                                                                                                                                                                                                                                                                                                                                                                                                                                                                                                                                                                                                                                                                                                                                                                                                                                                TGTGCTTACGTTAACTTAAAAAAC<mark>G</mark>GCACTTC<mark>T</mark>GGCACCATCCCCGACGTTCAAAATGGCTTCGCCACCG
                                                                                                                CAAAACAGCCACAAACTTGAACATCACGGAAAGCAACAT<mark>C</mark>
                                                                                                                                                                                                    CAAAA<mark>T</mark>AGCCACAAACTTGAACATCACGAA<mark>C</mark>AGCAACATC
                                                                                                                                                                                                                                                                                                                                                                                                                                                                             CTTACGA<mark>C</mark>ACCCAACAAAAAATTGTTTACATCGGTGGCGACAGATGTCCACAAATTCGATTACCGTAC
                                                                                                                                                                                                                                                                                                                                                                                                                                                                                                                                                                                                                                                                                                                                                                                                                                                                                            \prec
                        {}^{4}GCCACAAACTTGAACATCACGGAAAGCAACATC
                                                         GCCACAAACTTGAACATCACGGAAAGCAACAT<mark>A</mark>
                                                                                                                                                                                                                                                                                                                                                                                                                                                                                                                                                                                        曰
                                                                                                                                                                                                                                                                                                                                                                                                                                                                                                                                                                                                                                                                                                                                                                                                                                                                                            X

abla
                                                                                                                                                                                                                              \vdash
                                                                                                                                              Z

abla
                                                                                                                                                                                                                                                                                                                                                                                                                                                                                                                                                                                                                                                                                                                                                                                                            Q
                                                                                                                                                                                                                              \vdash
                                                                                                                                                                                                                                                                                                                                                                                                                                                                                                                                                                                        \prec
                                                                                                                                                                                                                                                                                                                                                                                                                                                                                                                                                                                                                                                                                                                                                                                                            Н

abla
                                                                                                                                                                                                                                                                                                                                                                                                                                                                                                        Н
                                                                                                                                                                                                                                                                                                                                                                                                                                                                                                                                                                                                                                                                                                                                                                                                            S
                                                                                                                                                                                                                              y
                                                                                                                                                                                                                                                                                                                                                                                                                                                                                                                                                                                                                                                                                                                                                                                                                                                                                            \Omega

abla
                                                                                                                                              Z
                                                                                                                                                                                                                              \mathbb{Z}
                                                                                                                                                                                                                                                                                                                                                                                                                                                                                                                                                                                                                                                                                                                                                                                                                                                                                            \vdash
                                                                                                                                                                                                                                                                                                                                                                                                                                                                                                      U
                                                                                                                                                                                                                                                                                                                                                                                                                                                                                                                                                                                        \Box
                                                      TGGCAGATGTTTTACAAAAACGG<mark>C</mark>CTCTAT
                                                                                  TGGCAGATGTTTTACAAAAACGG<mark>C</mark>CTCTAT
                                                                                                               TGGCAGATGTTTTACAAAAACGG<mark>C</mark>CTCTAT
                                                                                                                                                                                                    TGGCAGATGTTTTACAAAAACGGCCTCTAT
                          TGGCAGATGTTTTACAAAAACGG<mark>T</mark>CTCTAT
                                                                                                                                                                     TGGCAGATGTTTACAAAAACGGCCTCTAT
                                                                                                                                                                                                                                                                                                                                                                                                                                                                                                        \vdash
                                                                                                                                                                                                                                                                                                                                                                                                                                                                                                                                                                                        \vdash
                                                                                                                                         0
                                                                                                                                                                                                                              O
                                                                                                                                           Z
                                                                                                                                                                                                                                                                                                                                                                                                                                                                                                                                                                                                                                                                                                                                                                                                                                                                                            \Box
                                                                                                                                                                                                                                Z
                                                                                                                                           머
                                                                                                                                                                                                                              Н
                                                                                                                                                                                                                                                                                                                                                                                                                                                                                                                                                                                                                                                                                                                                                                                                                                                                                            \bigcirc
                                                                                                                                                                                                                                                                                                                                                                                                                                                                                                        X
                                                                                                                                                                                                                                                                                                                                                                                                                                                                                                                                                                                                                                                                                                                                                                                                                                                                                            X
                                                                                                                                         ×
                                                                                                                                                                                                                              X
                                                                                                                                                                                                                                                                                                                                                                                                                                                                                                        Н
                                                                                                                                                                                                                                                                                                                                                                                                                                                                                                        \cup
                                                                                                                                                                                                                                                                                                                                                                                                                                                                                                                                                                                        \Box
                                                                                                                                                                                                                                                                                                                                                                                                                                                                                                         K
                                                                                                                                                                                                                                                                                                                                                                                                                                                                                                        Ħ
                                                                                                                                                                                                                                                                                                                                                                                                                                                                                                                                                                                        \forall
                                                                                                                                                                                                                                                                                                                                                                                                                                                                                                                                                                                                                                                                                                                                                                                                                                                                                            \vdash
                                                                                                                                                                                                                                                                                                                                                                                                                                                                                                                                                                                        S
                                                    Onobp2-B3
                                                                                Onobp2-B2
                                                                                                                                                                    Onobp1-A2
                                                                                                                                                                                                                                                                                                                                         0
                                                                                                                                                                                                                                                                                                                                                                                          Onobp2-B4
                                                                                                                                                                                                                                                                                                                                                                                                                      Onobp2-B3
                                                                                                                                                                                                                                                                                                                                                                                                                                                Onobp2-B2
                                                                                                                                                                                                                                                                                                                                                                                                                                                                                                                                 Onobp1-A2
                                                                                                                                                                                                                                                                                                                                                                                                                                                                                                                                                                                                                                                                         0
                                                                                                                                                                                                                                                                                                                                                                                                                                                                                                                                                                                                                                                                                                                                                    Onobp2-B2
                                                                                                                                                                                                                                                                                                                                                                                                                                                                                                                                                                                                                                                                                                                                                                                                                                   Onobp1-A2
                     Onobp2
                                                                                                                                                                                                                                                                                                                                                                                                                                                                            Onobp2-B1
                                                                                                                                                                                                                                                                                                                                                                                                                                                                                                                                                             Onobp1-A1
                                                                                                                                                                                                                                                                                                                                                                                                                                                                                                                                                                                                                                                                                                                         Onobp2-B3
                                                                                                                                                                                                                                                                                                                                                                                                                                                                                                                                                                                                                                                                                                                                                                                 Onobp2-B1
                                                                                                                                                                                                                                                                                                                                                                                                                                                                                                                                                                                                                                                                                                                                                                                                                                                                Onobp1-A1
                                                                                                             Onobp2-B1
                                                                                                                                                                                                   Onobp1-A1
                                                                                                                                                                                                                                                                                                                                         furnica
                                                                                                                                                                                                                                                                                                                                                                                                                                                                                                                                                                                                                                                                         furnicali
```

557

CAAAACAGCCTCAAACTTGAACATCACGGAAAGCAACATC|TGGCAAATGTTTTACAAAAACGGTCTCTAT

0

furnicalis

```
767
                                                                                                              561
                                                                                                                                         561
                                                                                                                                                                                                 552
                                                                                                                                                                                                                                                                                                                                           697
                                                                                                                                                                                                                                                                                                                                                                                                                                                        491
                                                                                                                                                                                                                                                                                                                                                                                                                                                                                 491
                                                                                                                                                                                                                                                                                                                                                                                                                                                                                                                                           482
                                                                                                                                                                                                                                                                                                                                                                                                                                                                                                                                                                                                                                                                                                                                                                                                421
                                                                                                                                                                                                                                                                                                                                                                                                                                                                                                                                                                                                                                                                                                                                                                                                                          421
                                                                                                                                                                                                                                                                                                                                                                                                                                                                                                                                                                                                                                                                                   627
                                                      GAGGCGGACTTCGGAGGGGCGGGTCTACGAGCTGGGCTCGTACAA<mark>T</mark>GTGAATGGTTTCAACACTGACGTC
                                                                                   GAGGCGGACTTCTGAGGGGCGGATCTACGAACTGGGCTCGTACAT<mark>A</mark>GTAATATGGTTCAACACTGACGTC
                                                                                                              GAGGCGGGCTTCTGAGGGGCG<mark>T</mark>ATC<mark>T</mark>ACGAGCTGGGCTCGTACAATGTGAATGGTTTCAACACTGACGTC
                                                                                                                                                                                                                                                                                                                                        \tt TGGACGTTAAGGCAACGCTGGTGGCCCTGGAAAAGGGTGATAGTATAGTTTACTCTTTGGATGGGGACCT
                                                                                                                                                                                                                                                                                                                                                                                              TGGACGTAAAGGCAACGCTGGT<mark>A</mark>GCCCTGGAAAAGGATGATAGTATAGTTTACTCTTTGGATGGGGACCT
                                                                                                                                                                                                                                                                                                                                                                                                                           TGGACGTAAAGGCAACGCTGGT<mark>G</mark>GCCCTGGAAAAGGATGATAGTATAGTCTACTCTTTGGATGGGGACCT
                                                                                                                                                                                                                                                                                                                                                                                                                                                      \texttt{TGGACGTAAAGGCAACGCTGGT}_{\textbf{G}} \texttt{GCCCTGGAAAAGGATGATAGTATAGTCTACTCTTTGGATGGGGACCT}
                                                                                                                                                                                                                                                                                                                                                                                                                                                                                 TGGACGTAAAGGCAACGCTGGT<mark>G</mark>GCCCTGGAAAAGGATGATAGTATAGTCTACTCTTTGGATGGGGACCT
                                                                                                                                                                                                                                                                                                                                                                                                                                                                                                                                      AA<u>GA</u>C<mark>TC</mark>AAAGGCGATGATGGTGGCCGTGGACAA<mark>CAC</mark>TGATAGTGTAGT<mark>C</mark>TACTCT<mark>CC</mark>GCATGGGGTCCT
                                                                                                                                                                                                                                                                                                                                                                                                                                                                                                                                                                   AAGACT<mark>T</mark>AAAGGCGATGATGGTGGCCGTGGACAA<mark>GGA</mark>TGATAGTGTAGT<mark>T</mark>TACTCT<mark>TT</mark>GCATGGGGTCCT
                                                                                                                                                                                                                                                                                                                                                                                                                                                                                                                                                                                                                                                                                  TTCACCACTTATCCTGACCAGAAAGCGTTCGTTTACAAAAATGACAGGCTTAGACTCGTGCCGGAACTGA
                                                                                                                                                                                                                                                                                                                                                                                                                                                                                                                                                                                                                                                                                                                                   \texttt{TTCACCAC} \textcolor{red}{\mathbf{T}} \texttt{TATCCTGACCAGAAAGCGTTCGT} \textcolor{blue}{\mathbf{T}} \texttt{TACAAAAATG} \textcolor{red}{\mathbf{A}} \texttt{CAGGCTTA} \textcolor{red}{\mathbf{GA}} \texttt{C} \textcolor{blue}{\mathbf{TC}} \texttt{GTGCCGGAACTGA}
                                                                                                                                                                                                                                                                                                                                                                                                                                                                                                                                                                                                                                                                                                                                                                   TTCACCAC<mark>C</mark>TATCCTGACCAGAAAGCGTTCGT<mark>T</mark>TACAAAAATG<mark>A</mark>CAGGCTTAGAC<u>TC</u>GTGCCGGAACTGA
                                                                                                                                                                                                                                                                                                                                                                                                                                                                                                                                                                                                                                                                                                                                                                                                TTCACCAC<mark>C</mark>TATCCTGACCAGAAAGCGTTCGT<mark>A</mark>TACAAAAATG<mark>G</mark>CAGGCTTAGACTCGTGCCGGAACTGA
                                                                                                                                                                                                                                                                                                                                                                                                                                                                                                                                                                                                                                                                                                                                                                                                                          TTCACCAC<mark>T</mark>TATCCTGACCAGAAAGCGTTCGT<mark>T</mark>TACAAAAATG<mark>G</mark>CAGGCTTA<u>GA</u>C<u>TC</u>GTGCCGGAACTGA
                                                                                                                                                                                                                                                                                                                                                                                                                                                                                                                                                                                                                                                                                                                                                                                                                                                                                   TTCACCACTTATCCAGACCAGAAAGCGTTCATTTACAAAAATGG
                                                                                                                                                                                                                                                                                                                                                                                                                                                                                                                                                                                                                                                                                                                                                                                                                                                                                                             TTTACCACTTATCCAGACCAGAAAGCGTTCATTTACAAAAATGGCAAAGTTAACCTCGTGCCGGAACTGC
GAGGCGGACTTCGGAGGGGCGGGTCTACGAGCTGGGCTCGTACAATGTGAATGGTTTCAACACTGACGTC
                                                                                                                                         \texttt{GAGGCGGACTTCTGAGGGGCGATCTACGAGCTGGGCTCGTACAT}{\textbf{T}\texttt{GTAATATGGTTCAACACTGACGTC}}
                                                                                                                                                                                                                            GAGGCGGCTTCTGAGGGGCG
                                                                                                                                                                                                                                                        ^{7}
                                                                                                                                                                                                                                                                                                                                                                                                                                                                                                                                                                                                                                                                                                                                                                                                                                                                                                                                           \vdash
                                                                                                                                                                                                                                                                                                                                                                                                                                                                                                                                                                                                X
                                                                                                                                                                                                                                                                                                                                                                                                                                                                                                                                                                                                \bowtie
                                                                                                                                                                                                                                                                                                                                                                                                                                                                                                                                                                                                                                                                                                                                                                                                                                                                                                                                           Ч
                                                                                                                                                                                                                                                        H
                                                                                                                                                                                                                                                                                                                                                                                                                                                                                                                                                                                                 \leq
                                                                                                                                                                                                                                                                                                                                                                                                                                                                                                                                                                                                                                                                                                                \Box
                                                                                                                                                                                                                                                                                                                                                                                                                                                                                                                                                                                                                                                                                                                                                                                                                                                      \Box
                                                                                                                                                                                                                                                                                                                                                                                                                                                                                                                                                                                                                                                                                                                                                                                                                                                                                                                                          \Box
                                                                                                                                                                                                                                                        \Box
                                                                                                                                                                                                                                                                                                                                                                                                                                                                                                                                                                                                 Z
                                                                                                                                                                                                                                                                                                                                                                                                                                                                                                                                                                                                                                                                                                             0
                                                                                                                                                                                                                                                                                                                                                                                                                                                                                                                                                                                                                                                                                                                                                                                                                                                     O
                                                                                                                                                                                                                                                                                                                                                                                                                                                                                                                                                                                                                                                                                                                                                                                                                                                                                                                                       \aleph
                                                                                                                                                                                                                                                        \leq
                                                                                                                                                                                                                                                                                                                                                                                                                                                                                                                                                                                                                                                                                                                                                                                                                                                      X
                                                                                                                                                                                                                                                                                                                                                                                                                                                                                                                                                                                                                                                                                                                                                                                                                                                                                                                                           X
                                                                                                                                                                                                                           <mark>G</mark>ATC<mark>G</mark>ACGAGCTGGGCTCGTACAATGTGAATGGTTTCAACACTGACGTC
                                                                                                                                                                                                                                                                                                                                                                                                                                                                                                                                                                                                 \leq
                                                                                                                                                                      \Box
                                                                                                                                                                                                                                                        H
                                                                                                                                                                                                                                                                                                                                                                      \Box
                                                                                                                                                                                                                                                                                                                                                                                                                                                                                                                \Box
                                                                                                                                                                                                                                                                                                                                                                                                                                                                                                                                                                                                \Box
                                                                                                                                                                                                                                                        \vdash
                                                                                                                                                                                                                                                                                                                                                                      X
                                                                                                                                                                                                                                                                                                                                                                                                                                                                                                                                                                                                                                                                                                                                                                                                                                                                                                                                           \prec
                                                                                                                                                                                                                                                        \Omega
                                                                                                                                                                                                                                                                                                                                                                                                                                                                                                                                                                                                                                                                                                                                                                                                                                                        X
                                                                                                                                                                                                                                                        \Omega
                                                                                                                                                                                                                                                                                                                                                                                                                                                                                                                                                                                                \Box
                                                                                                                                                                                                                                                                                                                                                                                                                                                                                                              \Box
                                                                                                                                                                                                                                                                                                                                                                      \Box
                                                                                                                                                                                                                                                                                                                                                                                                                                                                                                                                                                                                                                                                                                                Z
                                                                                                                                                                                                                                                        \prec
                                                                                                                                                                                                                                                                                                                                                                                                                                                                                                              PS.
                                                                                                                                                                                                                                                                                                                                                                    \Omega
                                                                                                                                                                                                                                                                                                                                                                                                                                                                                                                                                                                                S

abla
                                                                                                                                                                                                                                                                                                                                                                                                                                                                                                                                                                                                 \leq
                                                                                                                                                                                                                                                                                                                                                                                                                                                                                                                                                                                                                                                                                                                                                                                                                                                                                  CAAAGTTAACCTCGTGCCGGAACTGC
                                                                                                                                                                                                                                                                                                                                                                                                                                                                                                                                                                                                                                                                                                                                                                                                                                                                                                                                           X
                                                                                                                                                                                                                                                         \leq
                                                                                                                                                                                                                                                                                                                                                                        <
                                                                                                                                                                                                                                                                                                                                                                                                                                                                                                                                                                                                 \leq
                                                                                                                                                                                                                                                        \mathbb{Z}
                                                                                                                                                                                                                                                                                                                                                                                                                                                                                                                                                                                                                                                                                                                                                                                                                                                                                                                                           Z
                                                                                                                                                                      Ø
                                                                                                                                                                                                                                                        \Box
                                                                                                                                                                                                                                                                                                                                                                                                                                                                                                                                                                                                S
                                                                                                                                                                                                                                                        버
                                                                                                                                                                                                                                                        \mathbb{Z}
                                                                                                                                                                                                                                                                                                                                                                      \cup
                                                                                                                                                                                                                                                                                                                                                                                                                                                                                                                                                                                                田
                                                                                                                                                                                                                                                                                                                                                                                                                                                                                                                                                                                                \Box
                                                                                                                                                                                                                                                        \Box
                                                                                                                                                                                                                                                                                                                                                                        \Box
                                                                                                                                                                                                                                                                                                                                                                                                                                                                                                                \Box
                                                                                                                                                                                                                                                                                                                                                                                                                                                                                                                                                                                                 \leq
                                                                                                                                                                                                                                                                                                                                                                                                                                                                                                                                                                                                                                                                                                                                                                                                                                                                                                                                          \vdash
 0
                                                    Onobp2-B4
                                                                                Onobp2-B3
                                                                                                           Onobp2-B2
                                                                                                                                         Onobp2-B1
                                                                                                                                                                                           Onobp1-A2
                                                                                                                                                                                                                                                                                                                                           0
                                                                                                                                                                                                                                                                                                                                                                                              Onobp2-B4
                                                                                                                                                                                                                                                                                                                                                                                                                         Onobp2-B3
                                                                                                                                                                                                                                                                                                                                                                                                                                                     Onobp2-B2
                                                                                                                                                                                                                                                                                                                                                                                                                                                                                                                                     Onobp1-A2
                                                                                                                                                                                                                                                                                                                                                                                                                                                                                                                                                                     Onobp1-A
                                                                                                                                                                                                                                                                                                                                                                                                                                                                                                                                                                                                                                                                                                                                        Onobp2-B4
                                                                                                                                                                                                                                                                                                                                                                                                                                                                                                                                                                                                                                                                                                                                                                  Onobp2-B3
                                                                                                                                                                                                                                                                                                                                                                                                                                                                                                                                                                                                                                                                                                                                                                                           Onobp2-B2
                                                                                                                                                                                                                                                                                                                                                                                                                                                                                                                                                                                                                                                                                                                                                                                                                                                                               Onobp1-A2
                                                                                                                                                                                                                           Onobp1-A
                                                                                                                                                                                                                                                                                                                                                                                                                                                                                   Onobp2-B1
                                                                                                                                                                                                                                                                                                                                                                                                                                                                                                                                                                                                                                                                                     0
                                                                                                                                                                                                                                                                                                                                                                                                                                                                                                                                                                                                                                                                                                                                                                                                                          Onobp2-B1
                                                                                                                                                                                                                                                                                                                                                                                                                                                                                                                                                                                                                                                                                                                                                                                                                                                                                                             Onobpl-Al
 furnica
                                                                                                                                                                                                                                                                                                                                           furnica
                                                                                                                                                                                                                                                                                                                                                                                                                                                                                                                                                                                                                                                                                   furnica
```

```
907
                                                                                                                                                                                                                                                                                                                                                                                                                                                                                           837
                                                                                                                                                                                                                                                                                                                                                                                                                                                                                                                                                                            631
                                                                                                                                                                                                                                                                                                 869
                                                                                                                                                                                                                                                                                                                    701
                                                                                                                                                                                                                                                                                                                                         701
                                          TGTGATGCGCCTGAC
                                                                                                        TGTGATGCGCCTGAC
                                                                                                                                                 TGTGATGCGCCTGAC
                                                                                                                                                                     TGTGATGCGCCTGAC
                                                                                                                                                                                          TGTGATGCGCCTGAC
                                                                                                                                                                                                                                                       CTGCGTTTCCCGACATCTATGGGTTTGCTTTCGAGGGGGACAAGCAGATCATCTACGGAACAGAACAG
                                                                                                                                                                                                                                                                                               CTGCGTTTCCCGACATCTATGGGTTTGCTTTCGAGGGGGACAAGCAGATCATCTACGGAACAGAACAG
                                                                                                                                                                                                                                                                                                                    CTGCATTTCCCGACAT<mark>A</mark>TATGGGTTTGCTTTCGAGGGGGACAAGCAGATCGTCTACGGAACAGAACAG
                                                                                                                                                                                                                                                                                                                                          CTGCATTTCCCGACAT<mark>A</mark>TATGGGTTTGCTTTCGAGGGGGACAAGCAGATCATCTACGGAACAGAGAACAG
                                                                                                                                                                                                                                                                                                                                                                                  CTGCGTTTCCCGACATATATGGGTTTGCTTTCGAGGGGGACAAGCAGATCATCTACGGAACAGAACAG
                                                                                                                                                                                                                                                                                                                                                                                                                                                                                         AACGGTGACTTGTACTTCTCGACATCGGATGCTATTTACCAGGTTGACGGGAACACTGTGCAGAAGTTCG
                                                                                                                                                                                                                                                                                                                                                                                                                                                                                                                                  AACGGTGACTTGTACTTCTC<mark>A</mark>AC<mark>A</mark>TT<mark>G</mark>GATGCTATTTACCAGG<u>T</u>T<mark>AAC</mark>GGGAACGCTGTGCGGAAGTTCG
                                                                                                                                                                                                                                                                                                                                                                                                                                                                                                                                                        AACGGTGACTTGTACTTCTC<mark>G</mark>AC<mark>T</mark>TT<mark>T</mark>GATGCTATTTACAAGGTT<mark>G</mark>A<mark>A</mark>GGGAACGCTGTGCGGAAGTTCG
                                                                                                                                                                                                                                                                                                                                                                                                                                                                                                                                                                           AACGGTGACTTGTACTTC<u>T</u>C<u>G</u>AC<mark>T</mark>TT<mark>T</mark>GATGCTATTTACAAGGTT<mark>G</mark>A<mark>A</mark>GGGAACGCTGTGCGGAAGTTCG
                                                                                                                                                                                                                                                                                                                                                                                                                                                                                                                                                                                                                      AACGGTGACTTGTACTTCTCGACATCGGATGCTATTTACCAGGTTAACGGGAACACTGTGCAGAAGTTCG
                                                                                                                                                                                                                                                                                                                                                                                                                                                                                                                                                                                                                                         AACGGTGACTTGTACTTCTCGACATCGGATGCTATTTACCAGGTTAACGGGAACACTGTGCAGAAGTTCG
                                                                                                                                                                                                                                                                                                                                                                                                       CTGCGTTTCCCGACATATATGGGTTTGCTTTCGAGGGGGACAAGCAGATCATCTACGGAACAGAGAACAG
                       ^^^^^
Primer
                                                                                                                                                                                                                                                                                                                                                                                                                                                                                                                                                                                                                                                               \Omega
                                                                Z
                                                                                                                                                                                                                                                                                                                                                                                                                             Н
                                                                                                                                                                                                                                                                                                                                                                                                                                                                                                                                                                                                                                                                \Box
                                                               Ħ
                                                                                                                                                                                                                                                                                                                                                                                                                             Н
                                                                                                                                                                                                                                                                                                                                                                                                                                                                                                                                                                                                                                                                \vdash
 DAP1-R
                                                                                                                                                                                                                                                                                                                                                              \Box
                                                                                                                                                                                                                                                                                                                                                                                                                             \Box
                                                               \vdash
                                                                                                                                             Onobp2-B1
                                                                                                                                                                  Onobp1-A2
                                                                                                                                                                                          Onobp1-A1
                                           0
                                                                                                      Onobp2-B3
                                                                                                                           Onobp2-B2
                                                                                                                                                                                                                                                                                                                                                                                                                             \prec
                                                                                                                                                                                                                                                                                                                                                                                                                                                                    TaqI
                                          furnicalis (GenBank
                                                                                                                                                                                                                                                                                                                                                                                                                                                                                                                                                                                                                                                                \vdash
                                                                                                                                                                                                                                                                                                                                                                                                                                                                                                               \vdash
                                                                                                                                                                                                                                                                                                                                                                                                                             Н
                                                                                                                                                                                                                                                                                                                                                              \triangleright
                                                                                                                                                                                                                                                                                                                                                                                                                             \triangleright
                                                                                                                                                                                                                                                                                                                                                                                                                                                                                                                                                                                                                                                                \Box
                                                                                                                                                 (GenBank
                                                                                  (GenBank
                                                                                                      (GenBank
                                                                                                                           (GenBank
                                                                                                                                                                    (GenBank
                                                                                                                                                                                          (GenBank
                                                                                                                                                                                                                                                                                                                                                                                                                                                                                                                                                                                                  \Box
                                                                                                                                                                                                                                                                                                                                                                                                                             Н
                                                                                                                                                                                                                                                                                                                                                                                                                                                                                                                                                                                                 \triangleright
                                                                                                                                                                                                                                                                                                                                                                                                                            Ħ
                                                                                    accession
                                                                                                       accession
                                                                                                                                                 accession
                                                                                                                                                                    accession
                                                                                                                                                                                          accession
                                                                                                                                                                                                                                                                                                                                                              \Box
                                          accession
                                                                                                                                                                                                                                                                                                                                                                                                                             \Box
                                                                                                                                                                                                                                                                                                                                                                                                                                                                                                                                                                                                                                                             \aleph
                                                                                                                                                                                                                                                                                                                                                             ×
                                                                                                                                                                                                                                                                                                                                                                                                                             X
                                                                                                                                                                                                                                                                                                                                                            0
                                                                                                                                                                                                                                                                                                                                                                                                                            0
                                                                                                                                                                                                                                                                                                                                                                                                                                                                       MseI
                                                                                                                                                                                                                                                                                                                                                                                                                                                                                                                                                                                                                                                                \Box
                                                                                    no.
                                                                                                        no.
                                                                                                                            no.
                                                                                                                                                 no.
                                                                                                                                                                    no.
                                                                                                                                                                                          no.
                                                                                                                                                                                                                                                                                                                                                                                                                                                                                                                                                                                                 Q
                                           no.
                                                                                    AY862870
                                                                                                                            AY819654)
                                                                                                                                                 AY819653
                                                                                                                                                                    AY819652
                                                                                                                                                                                          AY819651)
                                                                                                                                                                                                                                                                                                                                                                                                                                                                                                                                                                                                 Z
                                          AF169311)
                                                                                                                                                                                                                                                                                                                                                                                                                             \prec
                                                                                                                                                                                                                                                                                                                                                                                                                            Q
                                                                                                                                                                                                                                                                                                                                                              Н
                                                                                                                                                                                                                                                                                                                                                                                                                             \vdash
                                                                                                                                                                                                                                                                                                                                                                                                                                                                                                                                                                                                                                                             \aleph
                                                                                                                                                                                                                                                                                                                                                                                                                                                                                                                                                                                                                                                                X
                                                                                                                                                                                                                                                                             Z
                                                                                                                                                                                                                                     ^^^^
                                                                                                                                                                                                                                                       0
                                                                                                                                                                                                                                                                                              Onobp2-B3
                                                                                                                                                                                                                                                                                                                   Onobp2-B2
                                                                                                                                                                                                                                                                                                                                                                                 Onobp1-A2
                                                                                                                                                                                                                                                                                                                                                                                                                                                                                          0
                                                                                                                                                                                                                                                                                                                                                                                                                                                                                                                                Onobp2-B3
                                                                                                                                                                                                                                                                                                                                                                                                                                                                                                                                                                                                                   Onobp1-A2
                                                                                                                                                                                                                                                                                                                                        Onobp2-B1
                                                                                                                                                                                                                                                                                                                                                                                                       Onobp1-A1
                                                                                                                                                                                                                                                                                                                                                                                                                                                                                                                                                      Onobp2-B2
                                                                                                                                                                                                                                                                                                                                                                                                                                                                                                                                                                           Onobp2-B1
                                                                                                                                                                                                                                                                                                                                                                                                                                                                                                                                                                                                                                         Onobpl-Al
                                                                                                                                                                                                                                                        furnicali
                                                                                                                                                                                                                                                                                                                                                                                                                                                                                          furnicali
```

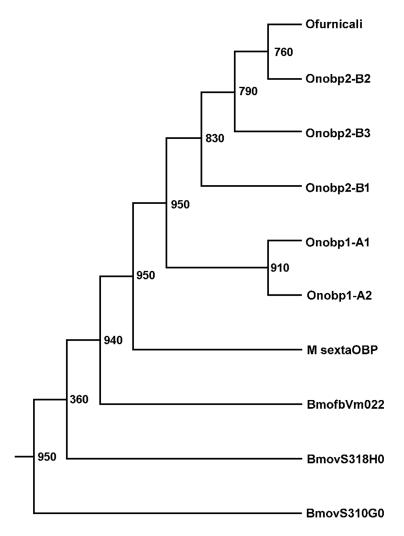


Figure 2. Ommochrome-binding protein gene (obp) phylogeny generated from a 516 nt consensus alignment from nucleotide positions 246 and 762 of the O. *furnacalis* diapause associated polypeptide (DAP; GenBank accession no. AF169311). Other OBP gene sequences include *O. nubilalis ob*p1 alleles Onobp2-A1 and -A2, and obp2 alleles Onobp2-A1, -A2, and -A3 (See Fig. 1), *M. sexta* (M Sexta OBP; GenBank accession no. L00975), and *Bombyx mori* (Bm) expressed sequence tag sequences from fat body (fbVm022) and ovarian tissue (ovS318H0, and ovS10G0).

Ostrinia nubilalis ommochrome binding protein polymorphism

Four peptide sequence conflicts were identified within the first 31 residues of *M. sexta* OBP N-terminal sequence by comparing evidence from Martel and Law (1991) and Yepez-Plascencia *et al.* (1993). These data suggest variability exists even within the same species, and may contribute to low peptide-level similarity and identity between species. Two unique sequence types with similarity to the *O. furnacalis* DAP gene (reclassified as OBP1) were isolated from *O. nubilalis* by PCR, (GenBank accession nos. AY819651 to AY819655 and AY862870). No introns were predicted within either gene fragment. Intraspecific alignment of 775 to 778 bp On*obp*1 (alleles On*obp*1-A1, and -A2) and 782 to 785 bp On*obp*2 gene fragments (alleles On*obp*2-B1, -B2, and -B3) identified 21 and 23 single nucleotide polymorphisms, respectively (Fig. 1). On*obp*1

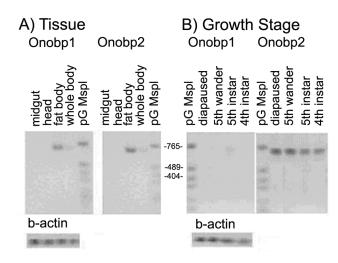


Figure 3. Reverse transcriptase (RT)-PCR detection of *Ostrinia nubilalis* ommochrome binding protein 2 (obp2) and 1 (obp1) gene transcripts in fat body tissue from 4th and 5th instar larvae, 5th instar wandering larvae, and 1 wk diapausing larvae. RT-PCR of the β -actin (b-actin) gene was used as a control for integrity of total RNA samples from each tissue.

single nucleotide polymorphisms within *Hinf*I or *Tsp*509I, and On*obp*2 mutations within *Hae*III, *Mse*I or *Taq*I restriction endonuclease cleavage sites were observed (Fig. 1; Table 1).

The difference of three nucleotides was due to a Thr deletion near the N-terminus of Onobp1, and an Asp residue deletion among Onobp2 sequences. DNA sequence data indicated 97.0% and 97.3 to 98.3% similarity between Onobp1 and 2 alleles, respectively. Lower sequence similarity was observed between Onobp1 and 2 sequences (88.3 to 90.1%). The Onobp2-B4 sequencing fragment (GenBank accession no. AY862870) was not included in this analysis, but used to identify polymorphic nucleotides within pedigrees. Lower similarity between Onobp1 and Onobp2 might suggest sequences are from separate loci. Sequence differentiation can occur between alleles at the same locus, thus similarity comparisons between Onobp1 and Onobp2 do not prove they are unique genes with different genome positions. Fidelity of allelic inheritance was confirmed by pedigree analysis.

Mendelian inheritance

Two sets of divergent yet similar genome sequences (Onobp1 and Onobp2) isolated from O. nubilalis by PCR constitute separate loci. Gene specific primer fidelity was inferred by calculating degree of mismatch and estimated melting temperature. The Onobp1 specific OnOBP1-F primer showed 25% mismatch to the homologous region of Onobp2 template sequence with an estimated annealing temperature $\cong 48$ °C. The Onobp2 locus specific OnOBP2-F primer had 30% mismatch with homologous Onobp1 template with an estimated annealing temperature of $\cong 46$ °C. Template (gene or locus) specificity of primers was shown empirically by failure of OnOBP1-F to prime PCR that used a cloned Onobp2 gene fragment as template, and OnOBP2-F primer to prime PCR that used a cloned Onobp1 gene fragment as template (58° C annealing;

Table 1. Mendelian inheritance of obp1 (locus A) and obp2 (locus B) alleles in O. nubilalis pedigrees Ped10b and Ped24a. Observed genotypic ration among F_2 offspring was compared to Mendelian expected F_2 ratio based on parental genotypes using PCR-RFLP. Allele names correspond to sequences in Fig. 1. No significant allele frequency departures from expected was observed by chi-square (χ^2) tests.

Pedigree	Parental genotype	Observed PCR-RFLP genotype ratios among F ₂ progeny	Expected F ₂ ratio	chi ²	p -value (df)
Ped10b HinfI	obp 1: $∂A_1A_2$ $♀A_1A_1$	<i>obp</i> 1: A ₁ A ₁ (16/32): A ₁ A ₂ (10/32): A ₂ A ₂ (6/32)	9:6:1	4.81	0.091 (2)
Hae III	<i>obp</i> 2: ♂B ₄ B ₄ ♀B ₁ B ₄	obp 2: B ₄ B ₄ (21/39):B ₄ B ₁ (18/39):B ₁ B ₁ (0/39)	9:6:1	3.26	0.196 (2)
Ped24a	obp 1:	<i>obp</i> 1:			
Hinf I	$ \begin{array}{l} $	A ₁ A ₁ (9/33): A ₁ A ₂ (18/33): A ₂ A ₂ (6/33) <i>obp</i> 2: No variation detected	1:02:01	0.82	0.664 (2)

data not shown).

Observed F₂ ratios indicated On*obp1 Hinf*I PCR-RFLP or On*obp2 Hae*III PCR-RFLP defined alleles did not deviate significantly from Mendelian expectation (Table 1). In combination with sequence specificity of forward primers, phylogeny, differential expression, Mendelian segregation of heterozygous allele states in On*obp1* and On*obp2* assays indicate PCR products are derived from unique loci, and show that null alleles were not present (Pemberton *et al.* 1995).

Concluding Remarks

Two *O. nubilalis* ommochrome binding protein paralogs, On*obp*1 and On*obp*2, are transcribed by fat body cells, suggesting retention of a shared fat body specific promoter elements (Ayre and Benyajati 1992). Contemporary status of gene duplication may be that, 1) both copies may retain similar function, 2) copies may have divergent function, or 3) one copy may have decayed or be in process of degrading into a pseudogene. Divergence in duplicate gene function encompasses the gain and division of function of which the latter includes temporal or tissue-specific expression (Force *et al.* 1999; Lynch and Force 2000). Changes in duplicated genes are more likely to be in the patterning of expression as opposed to diversification of protein or enzyme function (Purugganan 1998; Wendel 2000), and may explain the large eukaryotic gene families (Hartl and Clarke 1997).

Differences in temporal expression of *O. nubilalis obp1* and *obp2* may constitute an example of division of function and change in duplicate gene function by differential expression. Fifth instar specific transcription of On*obp1* may suggest a physiological requirement only prior to or during diapause induction (Fig. 3). Pre-diapause OBP1 expression may coincide with increased larval metabolic activities when energy storage demands are highest. Triggering On*obp1* transcription may facilitate a greater detoxification capacity. Alternatively, On*obp1* expression might be an evolutionary flicker as promoter region mutations accumulate

suggesting Onobp1 may be decaying into a pseudogene (Marshall et al. 1994; Nei et al. 1997). In contrast, constitutive expression of Onobp2 may indicate a universal physiological demand for OBP2 function. Additional investigation into promoter region structure and function, and potential OBP1 and OBP2 function will be required to elucidate contemporary contribution to diapause physiology and maintenance of extended periods of diapause in univoltine ecotypes.

References

Ayer S, Benyajati C. 1992. The binding site of a steroid hormone receptor-like protein within the *Drosophila Adh* adult enhancer is required for high levels of tissue-specific alcohol dehydrogenase expression. *Molecular and Cellular Biology* 12: 661–673.

Beck S.D. 1982. Thermoperiodic induction of larval diapause in the European corn borer, *Ostrinia nubilalis*. *Journal of Insect Physiology* 28: 273–277.

Bjellqvist B, Hughes GJ, Pasquali CH, Paquet N, Ravier F, Sanchez J, Frutiger S, Hochstrasser DF. 1993. The focusing positions of polypeptides in immobilized pH gradients can be predicted from their amino acid sequences. Electrophoresis 14: 1023–1031.

Calvin DD, Song PP. 1994. Variability in postdiapause development periods of geographically separate *Ostrinia nubilalis* (Lepidoptera: Pyralidae) populations in Pennsylvania. *Environmental Entomology* 23: 431–436.

Chippendale GM, Beck SD. 1967. Fat body proteins of *Ostrinia nubilalis* during diapause and prepupal differentiation. *Journal of Insect Physiology* 13: 995–1006.

Coates BS, Hellmich RL. 2003. Two sex-chromosome-linked microsatellite loci show geographic variance among North American *Ostrinia nubilalis*. *Journal of Insect Science* 3: 29.

Denlinger DL. 1985. Hormonal control of diapause. In: Kerkut GA,

Downloaded From: https://complete.bioone.org/journals/Journal-of-Insect-Science on 25 May 2025 Terms of Use: https://complete.bioone.org/terms-of-use

- Gilbert LI editors. *Comprehensive insect physiology, biochemistry and pharmacology*, Vol. 8, pp. 353–412. Pergamon Press, Oxford.
- Felsenstein J. 1989. PHYLIP-phylogeny inference package (Version 3.2). *Cladistics* **5:** 164–166.
- Force A, Lynch M, Picket BF, Amores A, Yi-Lin Y, Postlethwait J. 1999. Preservation of duplicate genes by complementary, degenerate mutations. *Genetics* 151: 1531–1545.
- Gelman DB, Thyagaraja BS, Kelly TJ, Masler EP, Bell RA, Borkovec AB. 1992. Prothoracicotropic hormone levels in brains of the European corn borer, *Ostrinia nubilalis* Diapause vs. the nondiapause state. *Journal of Insect Physiology* 38: 383–395.
- Guthrie, W.D., 1987. Advances in rearing the European corn borer on a Meridic diet. In: *Toward insect resistant maize for the Third World: proc of the international symposium on methodologies for developing host plant resistance to maize insects*, pp. 46–59, CIMMYT, Mexico, March 9–14.
- Hartl DL, Clark AG. 1997. *Principles of population genetics*. 3rd ed. Sunderland, MA, Sinauer Associates.
- Hoard MW, Weiss MJ. 1995. Influence of postdiapause development on the voltinism of the European corn borer (Lepidoptera: Pyralidae) in North Dakota. *Environmental Entomology* 24: 564–570.
- Kayser H. 1985. In: Kerkut GA, Gilbert LI editors. *Comprehensive insect physiology, biochemistry and pharmacology*, Vol. 10, pp. 367–415. Pergamon Press, Oxford.
- Linzen B. 1974. The tryptophan to ommochrome pathway in insects. *Advances in Insect Physiology* 10: 117–246.
- Lynch M, Force A. 2000. The probability of duplicate gene preservation by subfunctionalization. *Genetics* 154: 459–473.
- Marshall CR, Raff EC, Raff RA. 1994. Dollo's law and the death and resurrection of genes. *Proceeding of the National Academy of Sciences USA* 91: 12283–12287.
- Martel RR, Law JH. 1991. Purification and properties of an ommochrome-binding protein from the hemolymph of the tobacco hornworm, *Manduca sexta*. *Journal of Biological Chemistry* 266: 21392–21398.
- Martel RR, Law JH. 1992. Hemolymph titers, chromophore association and immunological cross-reactivity of an ommochrome-binding protein from the hemolymph of the tobacco hornworm, *Manduca sexta*. *Insect Biochemistry and Molecular Biology* 22: 561–569.
- Mason CE, Rice ME, Calvin DD, Van Duyn JW, Showers WB, Hutchison WD, Witkowski JF, Higgins RA, Onstad DW, Dively GP. 1996. *European corn borer: ecology and management*. Bulletin NC-327, Iowa State University Press, Ames, IA.
- Nei M, Gu X, Sitnikova T. 1997. Evolution by birth-and-death process in multigene families of the vertebrate immune system. *Proceedings of the National Academy of Sciences USA* 94: 7799–7806.
- Neurath H, Walsh K, Winter W. 1967. Evolution of structure and function of proteases. *Science* 158: 1638–1644.
- Oxford GS, Gillespie RG. 1998. Evolution and ecology of spider coloration. *Annual Reviews of Entomology* 43: 619–643.

- Page RDM. 1996. TREEVIEW: An application to display phylogenetic trees on personal computers. *Computer Applications in Biosciences* 12: 357–358.
- Palli SR, Ladd TR, Ricci AR, Primavera M, Mungrue IN, Pang ASD, Retnakaran A. 1998. Synthesis of the same two proteins prior to larval diapause and pupation in the spruce budworm, *Choristoneura fumiferana*. *Journal of Insect Physiology* 44: 509–524.
- Pemberton JM, Slate J, Bancroft DR, Barrett JA. 1995. Nonamplifying alleles at microsatellite loci - a caution for parentage and population studies. *Molecular Ecology* 4: 249–252.
- Purugganan MD. 1998. The molecular evolution of development. *BioEssays* 20: 700–711.
- Reed GL, Guthrie WD, Showers WB, Barry BD, Cox DF. 1981. Sex linked inheritance of diapause in the European corn borer *Ostrinia nubilalis*, its significance to diapause physiology and environmental response of the insect. *Annals of the Entomological Society of America* 74: 1–8.
- Richard DS, Saunders DS. 1986. Prothoracic gland function in diapause and non-diapause *Sarcophaga argyrostoma* and *Calliphora vicina*. *Journal of Insect Physiology* 33: 385–392.
- Rost B. 1996. PredictProtein. *Methods in Enzymology*. 266: 525–239.
- Rozen S, Skaletsky HJ. 1998. Primer3. Code available at http://frodo.wi.mit.edu/cgi-bin/primer3/primer3_www.cgi.
- Saito H, Yamada H, Kato Y. 1998. Isolation and partial characterization of chromoprotein from the larval hemolymph of the Japanese oak silkmoth (*Antheraea yamamai*). *Comparative Biochemistry and Physiology Part B* 119: 625–630.
- Showers WB, Brindley TA, Reed GL. 1972. Survival and diapause characteristics of hybrids of three geographical races of the European corn borer. *Annals of the Entomological Society of America* 65: 450–457.
- Showers WB. 1979. Effects of diapause on the migration of the European corn borer into the southeastern United States. In: Rabb RL, Kennedy GG editors. *Movement of highly mobile insects: Concepts and methodology in research*, pp. 420–430. North Carolina State University Press.
- Showers WB. 1981. Geographic variation of the diapause response in the European corn borer. In: Denno RF, Dingle H editors. *Insect life history patterns, habitat and geographic variation*, pp. 97–111. Springer, New York.
- Showers WB. 1993. Diversity and variation of European corn borer populations. In: Kim KC, McPherson BA editors. *Evolution of insect pests/patterns of variation*, pp. 287–309. Wiley and Sons, New York.
- von Heijne G, 1986. A new method for predicting signal sequence cleavage sites. *Nucleic Acids Research* 14: 4683–4690.
- Wendel JF. 2000. Genome evolution in polyploids. *Plant Molecular Biology* 42: 225–249.
- Yepiz-Plascencia GM, Ho C, Martel RR, Law JH. 1993. Molecular cloning and sequence of a novel ommochrome-binding protein from an insect, Manduca sexta. *Journal of Biological Chemistry* 268: 2337–2340.
- Yin CM, Chippendale GM. 1976. Hormonal control of larval diapause

- and metamorphosis of the southwestern corn borer *Diatraea grandiosella*. *Journal of Experimental Biology* 64: 303–310.
- Zdobnov E.M. and Apweiler R. 2001. InterProScan an integration platform for the signature-recognition methods in InterPro. *Bioinformatics* 17: 847–8.
- Zhu YC, Liu X, Maddur AA, Oppert B, Chen MS. 2005. Cloning and characterization of chymotrypsin- and trypsin-like cDNAs from the gut of the Hessian fly [Mayetiola destructor (say)]. Insect Biochemistry and Molecular Biology 35: 23–32.