

# Does Tribolium brevicornis Cuticular Chemistry Deter Cannibalism and Predation of Pupae?

Authors: Alabi, T, Dean, J, Michaud, JP, Verheggen, F, Lognay, G, et al.

Source: Journal of Insect Science, 11(115): 1-11

Published By: Entomological Society of America

URL: https://doi.org/10.1673/031.011.11501

BioOne Complete (complete.BioOne.org) is a full-text database of 200 subscribed and open-access titles in the biological, ecological, and environmental sciences published by nonprofit societies, associations, museums, institutions, and presses.

Your use of this PDF, the BioOne Complete website, and all posted and associated content indicates your acceptance of BioOne's Terms of Use, available at <a href="https://www.bioone.org/terms-of-use">www.bioone.org/terms-of-use</a>.

Usage of BioOne Complete content is strictly limited to personal, educational, and non - commercial use. Commercial inquiries or rights and permissions requests should be directed to the individual publisher as copyright holder.

BioOne sees sustainable scholarly publishing as an inherently collaborative enterprise connecting authors, nonprofit publishers, academic institutions, research libraries, and research funders in the common goal of maximizing access to critical research.



### Does Tribolium brevicornis cuticular chemistry deter cannibalism and predation of pupae?

T Alabi<sup>1a</sup>, J Dean<sup>2</sup>, JP Michaud<sup>3</sup>, F Verheggen<sup>1</sup>, G Lognay<sup>4\*</sup>, and E Haubruge<sup>1f\*</sup>

#### **Abstract**

The cuticular hydrocarbons of insects are species-specific and often function as semiochemicals. The activity of *Tribolium brevicornis* cuticular hydrocarbons as feeding deterrents that ostensibly function to prevent pupal cannibalism and predation was evaluated. The cuticular hydrocarbons of T. brevicornis pupae were characterized and flour disk bioassays conducted with individual and combined extract components incorporated into artificial diets on which Tribolium adults fed for six days. Feeding by T. brevicornis and T. castaneum on flour disks containing cuticular extracts of T. brevicornis pupae resulted in reduced consumption and weight loss relative to feeding on control flour disks. In both cases, feeding deterrence indices exceeded 80% suggesting that T. brevicornis cuticular hydrocarbons could function to deter cannibalism and predation of pupae by larvae and adult beetles. Sixteen different cuticular hydrocarbons were identified in T. brevicornis pupal extracts. Eight of the commercially available linear alkanes were tested individually in feeding trials with eight *Tribolium* species. One compound (C28) significantly reduced the amount of food consumed by three species compared to control disks, whereas the compounds C25, C26, and C27 elicited increased feeding in some species. Four other compounds had no effect on consumption for any species. When four hydrocarbon mixtures were tested for synergistic deterrence on T. brevicornis and T. castaneum, none significantly influenced consumption. Our results indicate that the cuticular chemistry of T. brevicornis pupae could serve to deter predation by conspecific and congeneric beetles.

Keywords: cuticular hydrocarbons, feeding deterrence, flour disks, pupal defense

**Correspondence:** a tafalabi@doct.ulg.ac.be, b jmd469@psu.edu, c jpmi@ksu.edu, d fverheggen@ulg.ac.be, e Georges.Lognay@ulg.ac.be, f e.haubruge@ulg.ac.be, \*Corresponding authors

**Editor:** Tugrul Giray was Editor of this paper.

Received: 9 October 2010, Accepted: 21 July 2011

Copyright: This is an open access paper. We use the Creative Commons Attribution 3.0 license that permits

unrestricted use, provided that the paper is properly attributed.

ISSN: 1536-2442 | Vol. 11, Number 115

#### Cite this paper as:

Alabi T, Dean J, Michaud JP, Verheggen F, Lognay G, Haubruge E. Does Tribolium brevicornis cuticular chemistry deter cannibalism and predation of pupae? Journal of Insect Science 11:115 available online: insectscience.org/11.115

Department of Functional and Evolutionary Entomology, Gembloux Agro-Bio Tech, University of Liege- Passage des Déportés, 2 B-5030 Gembloux, Belgium

Penn State University, College of Agricultural Sciences, Entomology Department

<sup>&</sup>lt;sup>3</sup>Department of Entomology, Kansas State University, Agricultural Research Center, Hays, Kansas <sup>4</sup>Department of Analytical Chemistry, Gembloux Agro-Bio Tech, University of Liege- Passage des Déportés, 2 B-5030 Gembloux, Belgium

#### Introduction

Since all life depends on the consumption of other life, almost all organisms on earth are prey for at least one other species. Predation is a mechanism of natural selection that tends to favor individuals that are more difficult to find, capture, subdue, and consume (Hoback et al. 2006). Consequently, many insects have evolved a diversity of strategies to defend against predation, including crypsis. aposematism or mimicry, structural armor, and toxic chemistry (Dettner 1987). Many defenses are mediated by the insect cuticle that is the sclerotized keratin exoskeleton that provides a barrier between the living tissue of an insect and its environment (Kolattukudy 1976; Andersen 1979). The outer layer of the insect cuticle is coated with complex mixtures long-chain compounds such as hydrocarbons, waxy esters, sterol esters, ketones, alcohols, and quinones (Blomquist and Jackson 1979; Sokoloff 1974). In addition to basic functions such as preventing water loss, cuticular compounds also function to protect against attacks by microorganisms, parasites, and predators (Buckner 1993). For example, among the Coccinellidae, surface chemicals have been strongly implicated in the deterrence of egg predation by both adults and larvae of other species (Hemptinne et al. 2000; Cottrell 2004; Omkar and Gupta 2004).

The chemistry of adult flour beetles (*Tribolium spp.*) has been well-studied and is known to include compounds such as quinones, benzoquinones, hydrocarbons, ketones, and esters that have putative deterrent activity against predators, bacteria, and fungi (Roth 1941; Roth and Stay 1958; Howard and Mueller 1987; Arnaud et al. 2000; Yezerski et al. 2004). However, less is known about the possible chemical defenses in other *Tribolium* 

life stages. There is extensive evidence that sessile stages are frequently consumed by motile stages, such that both cannibalism and interspecific predation act as strong selective forces on Tribolium populations (Park 1948; Park et al. 1965; Stevens 1989; Via 1999; Alabi et al. 2008, 2009). Given the inability of pupae to escape attacks once encountered by a putative predator, selection for chemical defenses should be especially strong in this life stage compared to adults. However, in a comparative study of seven Tribolium species, T. brevicornis was the only one to exhibit signs of pupal defense, suggesting that pupal predation has been a significant force in its evolutionary history (Alabi et al. 2008). Both larvae and adults of Tribolium species avoided consumption of T. brevicornis pupae, although they readily consumed those of other species.

Although the cuticular compounds of several Tribolium species have been characterized (Tschinkel 1975; Lockey 1978; Hebanowska et al. 1990), little is known about their putative defensive functions. The objective of this study was to investigate the role of cuticular hydrocarbons in T. brevicornis pupal defense against conspecifics and other *Tribolium* species. The surface chemistry of *T*. brevicornis pupae was characterized, and extracts and individual cuticular and combined cuticular hydrocarbon components were incorporated into flour disks in order to determine their effects on the feeding behavior of both conspecific and congeneric adults.

#### **Materials and Methods**

#### **Insects**

All eight of the *Tribolium* species in this study (*T. anaphe, T. audax, T. brevicornis, T.* 

castaneum, T. confusum, T. destructor, T. freemani, and T. madens) were reared for at least six years in our laboratory under identical conditions before the experiments. The exact sources of these cultures are reported in Arnaud et al. (2005). Cultures were reared in 14.0 cm diameter Petri dishes under standardized conditions (25° C, 65% RH, dark incubators). Diet consisted of a standard medium of 50 g single-sifted fresh whole-wheat flour + 10% powdered brewer's yeast by dry weight. Adults and pupae were collected by sifting the flour.

### Solvent extraction of *T. brevicornis* pupae and GC-MS analysis

Cuticular hydrocarbons were extracted from three-day-old pupae of T. brevicornis by placing 50 pupae (25 males, 25 females) for 5 minutes into a vial containing 1 ml of n-hexane and 1 ml of n-eicosene at 21.15  $\mu$ g/ml as an internal standard (Hemptinne et al. 2000). The solvent extract was filtered through glass wool and transferred to another vial. Extracts were dried under nitrogen and then dissolved in 500  $\mu$ l of n-hexane. Five groups of 50 pupae were extracted in this manner.

Compounds in the extracts were characterized with gas chromatography on a Hewlett-Packard HP5890 (www.hp.com) equipped with a HP-5 cross-linked phenylmethylpolysiloxane capillary column  $(30 \text{ m} \times 0.25 \text{ mm}, 0.25 \text{ } \mu\text{m} \text{ film thickness})$ and flame ionization detector (FID). Samples were injected with a splitless injector at 280° C and carried through the column via helium gas (1.3 ml/minute). The oven temperature increased from 40 to 250° C at a rate of 8° C/minute and then to 280° C at 15° C/minute, with a final hold of 280° C for 15 minutes. Quantification was made by comparison of the peak areas with those of the internal standards. Compounds were identified with a Hewlett-Packard HP5973 mass spectrometer coupled to a HP5890 series II gas chromatograph by comparing retention times with those of known standards and confirmed by fragmentation patterns using an electron impact ionization of 70 eV.

Compounds were assigned numbers based on the chemical nomenclature system of the International Union of Pure and Applied Chemistry (IUPAC). **IUPAC** organic nomenclature has three basic parts: the substituent, carbon chain length, and chemical termination. Acyclic hydrocarbons, (un)branched (un)saturated. or chain compounds are represented first by the total number of carbon atoms. Thus, C30 (Triacontane) represents an alkane with thirty carbon atoms. Mixtures of hydrocarbons were designated with the letter M and the numbered in sequence (Mixture one = M1).

#### Flour disk preparation

To test the deterrence of *T. brevicornis* pupal cuticular hydrocarbons, we added hexane extracts and chemical standards to flour disks prepared as in Xie et al (1996). For the first bioassy that examined the activity of cuticular washes, 20 µl of the hexane extract was added to 80 µl of the wheat flour solution at 0.25 g/ml. The mixture was poured into new 9.0 cm diameter polystyrene Petri dishes and left to dry overnight at room temperature. Bioassavs 2 and 3 utilized synthetic hydrocarbons of ~ 99% purity (Sigma Aldrich. www.sigmaaldrich.com) concentrations corresponding to those found in T. brevicornis pupal extracts (Table 1). Although the cuticular hydrocarbon extract contained both linear and methyl-branched saturated hydrocarbons (Table 1), only linear forms were available from the manufacturer for use in the experiments. Control flour disks **Table 1.** Mean quantities of cuticular hydrocarbons extracted from pupae of *Tribolium brevicornis* and concentrations used in preparation

of feeding disks.

Compound	ng per pupae ± SE	Concentration used in feeding disk (ng/µl)
C23 (tricosane)	10.84 ± 0.40	0.11
3-MeC23 (3-methyltricosane)	8.12 ± 2.41	0.08
C24 (tetracosane)	11.86 ± 0.24	0.12
C25 (pentacosane)	271.91 ± 4.64	2.72
Me-C25 (methylpentacosane)	9.41 ± 1.38	0.09
3-MeC25 (3-methylpentacosane)	13.67 ± 0.95	0.14
C26 (hexacosane)	57.29 ± 1.10	0.57
C27 (heptacosane)	812.32 ± 10.46	8.12
Me-C27 (methylheptacosane)	10.73 ± 1.19	0.11
3-MeC27(3-methylheptacosan)	30.82 ± 0.90	0.31
C28 (octacosane)	9.56 ± 1.13	0.1
Me-28 (methyloctacosane)	78.12 ± 1.97	0.78
squalene	16.23 ± 0.32	0.16
C29 (nonacosane)	490.26 ± 36.83	4.9
C30 (triacontane)	36.51 ± 1.33	0.37
C31 (untriacontane)	135.19 ± 6.46	1.35

were prepared with similar amounts of n-hexane, wheat flour, and water as the treated disks. Once prepared, the disks were maintained at 25° C and 65% RH for 24 hours to allow n-hexane evaporation and to stabilize moisture content.

#### Tribolium bioassays

All bioassays were conducted with adult beetles of ~ 30 days and with equal numbers of males and females in five replications per treatment. Beetles were starved for 48 hours prior to testing and weighed to the nearest 10<sup>-4</sup> mg using a Sartorius Supermicro Balance (Sartorius Instruments, <a href="www.sartorius.com">www.sartorius.com</a>) before being transferred to 4 cm² individual culture plate cells (Figure 1) (Sigma Aldrich) containing flour disks of known weights. Treatment and control trials were conducted simultaneously in separate culture plates. After six days, insects and flour disks were weighed again to determine consumption and changes in insect weights.

The first bioassay tested the activity of cuticular extracts from *T. brevicornis* pupae on diet consumption by two species: conspecifics and *T. castaneum*. The second tested the individual activity of eight linear

hydrocarbons identified from the cuticular extract on eight species of Tribolium (T. anaphe, T. audax, T. brevicornis, castaneum, T. confusum, T. destructor, T. freemani, and T. madens), resulting in 128 treatments: 8 species  $\times$  8 compounds  $\times$  2 disk treatments, treatment, and control. The third bioassay was conducted to test for synergistic activity of individual cuticular hydrocarbons on T. brevicornis and T. castaneum. Due to the large number of possible combinations, we used Minitab software (2007) to generate a fractional factorial design with eight factors, corresponding to the eight hydrocarbons tested, 32 runs, and a fraction level of. Various combinations of chemicals were suggested by the software. From this design, four mixtures of compounds were selected as treatments: M1 = C23 + C24; M2 = C24 +C25 + C26; M3 = C24 + C25 + C26 + C27; M4 = C26 + C27 + C29 + C31).

The methods described by Waldbauer (1968) and Wang (1997) were used to calculate nutritional indices following each bioassay. Waldbauer's formula, described below, allows for the determination of the change in body mass (CBM) and the feeding deterrent index (FDI) of insects according to the chemicals used in these experiments,

$$FDI = (U-T)/(U+T) \times 100$$
  
 $CBM = ((B-A)/A) \times 100$ 

where (A) is the dry weight of the insect before the experiment, (B) is the dry weight of the insect after the experiment, (U) is the weight of the control flour disk consumed, and (T) is the weight of the treated flour disk consumed.

#### **Data analysis**

Data derived from the experiments were logarithmically transformed ( $log_{10} =$ 

ln(a)/ln(10)), where a = food consumption. For each species, a one-way ANOVA was performed to compare mean food consumption among treatment and control samples. Due to inherent differences among species in body size, variation in consumption among species was analyzed by ANCOVA with food consumption as the independent variable and body size as the covariate.

#### Results

### Cuticular hydrocarbons from *T. brevicornis* pupae

The hydrocarbon mixtures extracted from *T. brevicornis* pupae with hexane were composed of linear and methyl-branched saturated alkanes and squalene (Table 1). Although 16 different compounds were identified by GC-MS, three linear alkanes (C25, C27, and C29) constituted 79% of the total hydrocarbon composition.

# Activity of cuticular extracts from T. brevicornis pupae on adult conspecifics and T. castaneum

Cuticular hydrocarbons washed from T. flour brevicornis pupae reduced consumption by both conspecifics and T. castaneum, producing feeding deterrent indices greater than 80% for each (T. brevicornis:  $80.2\% \pm 3.7$ ; T. castaneum:  $88.1\% \pm 15.8$ ). Within each species, beetles fed on control flour disks significantly more than on treated flour disks (Figure 2a; T. brevicornis:  $F_{1.8} = 7.42$ , p < 0.05; T. castaneum:  $F_{1.8} = 63.69$ , p < 0.01). Beetles that were fed cuticular hydrocarbon-treated flour disks also lost body weight during the course of the experiment (Figure 2b; T. brevicornis:  $F_{1,8} = 7.42$ , p < 0.05; T. *castaneum*:  $F_{1.8} = 12.68$ , p < 0.01).

No significant differences were found among species in consumption of either treatment or control flour disks when consumption was adjusted for differences in body weight (treatment: ANCOVA,  $F_{1,7} = 1.93$ , p = 0.20; control: ANCOVA,  $F_{1,7} = 4.60$ , p = 0.07). However, when beetles were fed treated flour disks, the CBM of T. castaneum was significantly higher than that of T. brevicornis (ANCOVA,  $F_{1,7} = 9.48$ , p < 0.05). In contrast, there was no significant difference between the CBM of T. castaneum and T. brevicornis on untreated disks (ANCOVA,  $F_{1,7} = 0.15$ , p = 0.71).

### Effects of individual synthetic hydrocarbons on feeding by several *Tribolium* species

There was substantial variation among species in consumption of flour disks treated with individual cuticular hydrocarbon components of T. brevicornis pupal extracts. When adjusted for body weight, interspecific comparisons revealed differences in consumption among species for compound tested (Figure 3; ANCOVA, p < 0.05 for all compounds). One compound, C28, significantly reduced consumption by three species in comparison to control disks (Figure 3; T. audax:  $F_{(1.8)} = 7.20$ , p < 0.05; T. *castaneum*:  $F_{(1.8)} = 7.65$ , p < 0.05; T. freemani:  $F_{(1.8)} = 30.10, p < 0.01)$ . Three other compounds elicited increased feeding in comparison to control disks in certain species: C25 (*T. audax*:  $F_{(1.8)} = 32.31$ , p < 0.01), C26 (*T. anaphe*:  $F_{(1.8)} = 9.68$ , p < 0.05), and C27  $(T. \ audax: \ F_{(1,8)} = 30.31, \ p < 0.01; \ T.$  $F_{(1.8)} = 6.55$ , P < 0.05). The freemani: remaining compounds did not significantly affect consumption by any species. Overall, feeding deterrence indices were less than 56% for each species per compound tested, suggesting low deterrence activities of individual compounds (Table 2).

**Table 2.** Feeding deterrence indices of flour disks impregnated with various synthetic hydrocarbons for adults of eight *Tribolium* species.

Species	C23	C24	C25	C26	C27	C28	C29	C31
T. anaphe	12.15a	-21.35a	-18.99ab	-41.47a	14.14a	23.40abc	-12.58a	-19.93a
T. audax	18.40a	-1.73a	-67.83b		-67.83a	37.34ab	2.51a	-12.18a
T. brevicornis	35.19a	-11.81a	8.25a	15.77a	-7.55a	-35.73bc	-21.71a	-6.25a
T. castaneum	-1.97a	-13.64a	-8.10ab	-3.92a	-0.55a	34.46ab	-7.96a	10.49a
T. confusum	-1.30a	-4.57a	-11.69ab	-4.14a	-12.48a	16.46abc	-35.73a	18.74a
T. destructor	8.60a	-68.23a	-54.73ab	-2.89a	2.56a	14.09abc	-40.62a	4.85a
T. freemani	44.77a	-26.47a	-8.44ab	-19.41a	-31.66a	55.79a	8.64a	7.40a
T. madens	-11.27a	-5.90a	10.34a	-34.80a	14.31a	-45.45c	26.55a	

Values followed by the same letter are not significantly different within columns (SNK,  $\alpha$  = 0.05).

# Effects of synthetic hydrocarbon mixtures on feeding by T. brevicornis and T. castaneum

Since chemical mixtures can be more biologically active than isolated compounds, we tested a subset of possible combinations of hydrocarbons identified from T. brevicornis pupae on the feeding of conspecifics and T. castaneum. None of the four hydrocarbon mixtures significantly influenced consumption differences between treated and control flour disks for either species (Figure 4; p > 0.05 in all cases). All insects lost weight during the experiment (Table 3). Additionally, there were no differences in weight lost between T. castaneum and T. brevicornis for any mixture (ANCOVA; M1:  $F_{1.9} = 0.12$ , p = 0.74; M2:  $F_{1,9} = 0.25$ , p = 0.63; M3:  $F_{1,9} = 0.13$ , p = 0.130.73; M4:  $F_{1.9} = 0.15$ , p = 0.71). Deterrence rates were less than 11% and mostly negative, suggesting no deterrent activity (Table 3).

#### Discussion

Cuticular surface chemicals are known to convey information in many inter- and intraspecific interactions including species and nestmate recognition, assessment of mate suitability, dominance status, and overall individual fitness (Howard and Blomquist 2005). When hexane extracts of *T. brevicornis* added flours pupae were to disks. consumption by conspecific and T. castaneum adults were significantly reduced compared to controls. Thus, T. brevicornis cuticular

**Table 3.** Feeding deterrence indices of flour disks impregnated with four mixtures of linear hydrocarbons for adults of two *Tribolium* species and changes in body mass relative to adults fed untreated control disks.

Treatment	Feeding deter	rent index (%)	Change in body mass (%)		
	T. brevicornis	T. castaneum	T. brevicornis	T. castaneum	
M1	-50.48	-8.08	-7,86	-14,86	
M2	-9.15	-16.1	-9,64	-14,01	
M3	-12.94	3.83	-9,99	-16,73	
M4	-49.83	10.75	-9,60	-14,68	

MI = C23+C24; M2 = C24+C25+C26; M3 = C24+C25+C26+C27; M4 = C26+C27+C29+C31.

hydrocarbons appear to deter feeding by both conspecific and congeneric adults, these results consistent with the inference of their functionality pupal defense against in cannibalism and predation as previously demonstrated by Alabi et al. (2008). Adult T. brevicornis consumed less of the treated flour disks per gram of body weight than did adult T. castaneum, suggesting that the cuticular extract had a stronger deterrent effect on conspecifics than on other species. This is in contrast to the deterrent effect of cuticular hydrocarbons on the eggs of Coccinellidae that tend to have greater heterospecific than conspecific activity (Hemptinne et al. 2000; Cottrell 2004). Therefore, it is possible that cannibalism has been a stronger selective force than interspecific predation in the expression evolution and of cuticular hydrocarbon feeding deterrents in *T*. brevicornis pupae.

The individual components of *T. brevicornis* cuticular extract that we tested varied widely in their effects on different *Tribolium* species. Most of the 64 compound × species combinations showed no difference in consumption of treated and control flour disks, though some trials revealed feeding inhibition. Although C28 was present in low concentration in the cuticular extract of *T. brevicornis* pupae, it was the only chemical that reduced consumption by three *Tribolium* species. Other compounds (C25, C26, and C27) actually stimulated feeding by some

species compared to controls. The activity of semiochemicals in bioassays can also be strongly dependent on the concentration tested. For example, Verheggen et al. (2007) demonstrated concentration-dependent activity of benzoquinones from *T. confusum*; low concentrations were attractive to adults of both sexes, higher concentrations were deterrent. Thus, it is conceivable that different results could be obtained with different concentrations of the same compounds.

While many laboratory experiments have examined the effects of semiochemicals in isolation, there is mounting evidence that biological activity can depend on the additive or synergistic activities of combinations (Hay et al. 1994; Nelson and Kursay 1999; Dyer et al. 2003). For example, the queen mandibular pheromone of the honeybee, Apis mellifera, comprises five compounds that are active only when they occur together (Keeling et al. 2003). Only a small subset of the possible combinations of compounds present in cuticular extracts was tested for effects on T. brevicornis and T. castaneum feeding behavior, and it is possible that other combinations might demonstrate additive or synergistic activity. Similarly, compounds in the extract, such as methyl hvdrocarbons branched were not commercially available and could be essential components of an active mixture.

Although intrinsically vulnerable, the pupae of many holometabolous insects have evolved defensive mechanisms that mav be behavioural, physical, or chemical in nature. For example, pupae of some tenebrionid species rotate their abdominal segments upon to effectively tactile stimulation predation and cannibalism (Ichikawa and Kurauchi 2009). Pupae of certain coccinellid species possess 'gin traps' that can be employed to sever the antennae of potential predators such as ants (Eisner and Eisner 1992). Pupae of the small cabbage white, rapae, retain alkaloid-secreting glandular hairs that develop during the larval stage (Smedley et al. 2002). Chemical defenses can be costly to produce, often requiring a trade-off with respect to other defensive strategies. Notably, pupae of T. brevicornis require nine days to complete development in comparison to six days for T. castaneum (Arnaud et al. 2005). Although many factors may be responsible for speciestimes. specific developmental longer development means extended exposure to predation risk. Two divergent developmental strategies may prevail in *Tribolium* spp.: (i) rapid pupal development with minimal investment in defense and (ii) slower development with greater investment in defense.

In summary, this study provides evidence that cuticular hydrocarbons expressed by *T. brevicornis* pupae have a feeding deterrent effect on both conspecific and congeneric adults and thus may serve to defend pupae against both cannibalism and predation. Bioassays with individual components of the extract and subsequent selected combinations generated mixed results that in no case approached the level of deterrency (> 80%) obtained with the crude extract. This suggests that many different compounds contribute, either additively or synergistically, to the defensive chemistry of pupae.

#### **Acknowledgements**

This research was supported in part by a grant from the Ivory Coast PhD research program and by the Belgium National Funds for Scientific Research (FNRS, 2.4.561.06).

#### References

Alabi T, Michaud JP, Arnaud L, Haubruge E. 2008. A comparative study of cannibalism and predation in seven species of flour beetles. *Ecological Entomology* 33: 716-726.

Alabi T, Patiny S, Verheggen F, Francis F, Haubruge E. 2009. Origine et évolution du cannibalisme dans les populations animales: pourquoi manger son semblable? *Biotechnologie, Agronomie, Société et Environement* 13: 409-425.

Andersen SO. 1979. Insect cuticle. *Annual Review of Entomology* 24: 29-61.

Arnaud L, Lognay G, Verscheure M, Leenaers L, Gaspar C, Haubruge E. 2002. Is dimethyldecanal a common aggregation pheromone of *Tribolium* flour beetles? *Journal of Chemical Ecology* 28: 523-532.

Arnaud L, Brostaux Y, Lallemand S, Haubruge E. 2005. Reproductive strategies of *Tribolium* flour beetles. *Journal of Insect Science*, 5:33. Available online, http://insectscience.org/5.33

Blomquist GJ, Jackson LL. 1979. Chemistry and biochemistry of insect waxes. *Progress in Lipid Research* 17: 319-345.

Buckner JS. 1993. Cuticular polar lipids of insects. In: Stanley-Samuelson DW, Nelson DR, Editors. *Insects Lipids: Chemistry, Biochemistry and Biology*. pp. 227-270. University of Nebraska Press.

Cottrell TE. 2004. Suitability of exotic and native lady beetle eggs (Coleoptera: Coccinellidae) for development of lady beetle larvae. Biological Control 31: 362-371.

Dettner K. 1987. Chemosystematics and evolution of beetle chemical defenses. Annual Review of Entomology 32: 17-48.

Dyer LA, Dodson CD, Stireman JO, Tobler MA, Smilanich AM, Fincher RM, Letourneau DK. 2003. Synergistic effects of three *piper* amides on generalist and specialist herbivores. *Journal of Chemical Ecology* 29: 2499-2514.

Eisner T, Eisner M. 1992. Operation and defensive role of "gin traps" in a coccinellid pupa (*Cycloneda sanguinea*). *Psyche* 99: 265-273.

Hay ME, Kappel QE, Fenical W. 1994. Synergisms in plant defenses against herbivores-interactions of chemistry, calcification, and plant-quality. *Ecology* 75: 1714-1726.

Hebanowska E, Malinski E, Latowska A, Dubis E, Pihlaja K, Oksman P, Nawrot J, Szafranek J. 1990. A comparison of cuticular hydrocarbons of larvae and beetles of the *Tribolium destructor*. *Comparative Biochemistry and Physiology Part B: Comparative Biochemistry* 96: 815-819.

Hemptinne JL, Lognay G, Gauthier C, Dixon A. 2000. Role of surface chemical signals in egg cannibalism and intraguild predation in ladybirds (Coleoptera: Coccinellidae). *Chemoecology* 10: 123-128.

Hoback W, Tamara S. 2006. The insect predation game: evolving prey defenses and predator responses. *Trends in Ecology and Evolution* 4: 1-25.

Howard RW, Mueller DD. 1987. Defensive chemistry of the flour beetle *Tribolium* brevicornis (LeC): presence of known and

potential prostaglandine synthetase inhibitors. *Journal of Chemical Ecology* 13: 1707-1723.

Howard RW, Blomquist GJ. 2005. Ecological, behavioural, and biochemical aspects of insect hydrocarbons. *Annual Review of Entomology* 50: 371-393.

Ichikawa T, Kurauchi T. 2009. Larval cannibalism and pupal defense against cannibalism in two species of *Tenebrionid* beetles. *Zoological Science* 26: 525-529.

Keeling CI, Slessor KN, Higo HA, Winston ML. 2003. New components of the honey bee (*Apis mellifera*) queen retinue pheromone. *Proceedings of the National Academy of Sciences USA* 100: 4486-4491.

Kolattukudy PE. 1976. Introduction to natural waxes. In: Kolattukudy PE, Editor. *Chemistry and Biochemistry of Natural Waxes*. pp. 1-15. Elsevier.

Lockey KH. 1978. Hydrocarbons of adult *Tribolium castaneum* Hbst and *Tribolium confusum* Duv (Coleotera: Tenebrionidae). *Comparative Biochemistry and Physiology Part B: Comparative Biochemistry* 61: 401-407.

Minitab 15 Statistical Software. 2007. *Computer software*. Minitab, Inc.

Nelson AC, Kursar TA. 1999. Interactions among plant defence compounds: A method for analysis. *Chemoecology* 9: 81-92.

Park T. 1948. Experimental studies of interspecies competition. I. Competition between populations of flour beetles, *Tribolium confusum* Duval and *Tribolium castaneum*. *Ecological Monographs* 18: 265-308.

Park T, Mertz DB, Grodzinski W, Prus T. 1965. Cannibalistic predation in populations of flour beetles. *Physiological Zoology* 38: 289-321.

Omkar PA, Gupta AK. 2004. Role of surface chemicals in egg cannibalism and intraguild predation by neonates of two aphidophagous ladybirds, *Propylea disssecta* and *Coccinella transversalis*. *Journal of Applied Entomology* 128: 691-695.

Roth LM. 1941. Studies on the gaseous secretion of *Tribolium confusum Duval*. II. The odoriferous glands of *Tribolium confusum*. *Annals of the Entomological Society of America* 26: 397-424.

Roth LM, Stay B. 1958. The occurence of para-quinones in some arthropods, with emphasis on the quinone-secreting tracheal glands of *Diploptera punctata* (Blattaria). *Journal of Insect Physiology* 1: 305-318.

Smedley SR, Schroeder FC, Weibel DB, Meinwald J, Lafleur KA, Renwick JA, Rutowski R, Eisner T. 2002. Mayolenes: Labile defensive lipids from the glandular hairs of a caterpillar (*Pieris rapae*). *Proceedings of the National Academy of Sciences USA* 99: 6822-6827.

Stevens L. 1989. The genetics and evolution of cannibalism in flour beetles. *Evolution* 43: 169-179.

Sokoloff A. 1974. *The biology of Tribolium II*. Clarendon Press.

Tschinkel WR. 1975. A comparative study of the chemical defensive system of tenebrionid beetles: chemistry of the secretions. *Journal of Insect Physiology* 21: 753-783.

Verheggen F, Ryne C, Olson P, Arnaud L, Lognay G, Högberg H, Persson D, Haubruge E, Löfstedt C. 2007. Electrophysiological and Behavioural activity of secondary metabolites in the confused flour beetle *Tribolium* confusum. Journal of Chemical Ecology 33: 525-539.


Via S. 1999. Cannibalism facilitates the use of a novel environment in the flour beetle, *Tribolium castaneum. Heredity* 82: 267-275.

Waldbauer GP. 1968. The consumption and utilization of food by insects. *Advances in Insects Physiology* 5: 229-288.

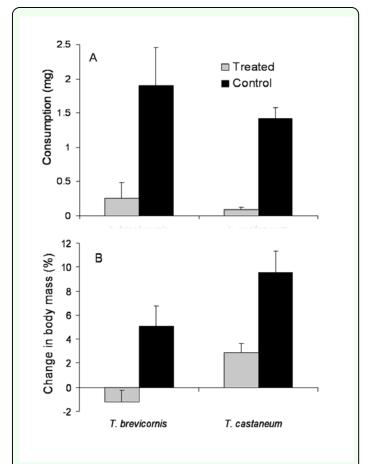
Wang CZ. 1997. Effect of gossypol and tannic acid on the growth and digestion physiology of cotton bollworm larvae. *Acta Phytophylactica Sinica* 24: 13-18.

Xie YS, Bodnaryk RP, Fields PG. 1996. A rapid and simple flour-disk bioassay for testing substances actives against stored-producted insects. *Canadian Entomologist* 128: 865-875.

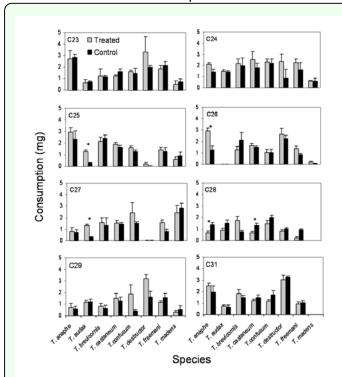
Yezerski A, Gilmor TP, Stevens L. 2004. Genetic analysis of benzoquinone production in *Tribolium confusum*. *Journal of Chemical Ecology* 30: 1035-1044.



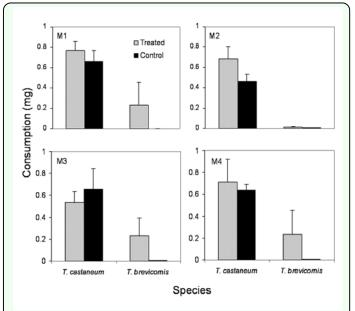
**Figure 1.** (A) Layout of feeding trials with adult beetles (*Tribolium castaneum* shown) and (B) examples of flour disks after six days of feeding. Trials were conducted in a darkened incubator set to 25° C and 65% RH. High quality figures are available online.



**Figure 2.** Mean (+SEM) consumption (A) and change in body mass (B) by adults of two *Tribolium* species that fed for six days on flour disks treated with hexane extracts of *T. brevicornis* pupae (shaded columns) or control disks (solid columns). High quality figures are available online.



**Figure 3.** Mean (+SEM) weight of food consumed by adults of eight *Tribolium* species that fed for six days on flour disks treated with various synthetic linear hydrocarbons identified in *T. brevicornis* pupal extracts (shaded columns) or untreated controls (solid columns). Asterisks indicate significant differences (ANOVA,  $\alpha = 0.05$ ). Data missing for *T. audax* – C26 and *T. madens* – C28 and C31. High quality figures are available online.



**Figure 4.** Mean (+SEM) weight of food consumed by adults of two *Tribolium* species that fed for six days on flour disks treated with mixtures of synthetic linear hydrocarbons (shaded columns) identified in *T. brevicornis* pupal extracts (MI = C23 + C24; M2 = C24 + C25 + C26; M3 = C24 + C25 + C26 + C27; M4 = C26 + C27 + C29 + C31) and untreated controls (solid columns). High quality figures are available online.